### **DATED JANUARY 4, 2022**

NEW ISSUE Electronic Bidding via Parity® NOT Bank Interest Deduction Eligible BOOK-ENTRY-ONLY SYSTEM RATING Moody's: " "

Due: as shown below

In the opinion of Bond Counsel, under existing law (i) interest on the Bonds will be excludable from gross income of the holders thereof for purposes of federal taxation and (ii) interest on the Bonds will not be a specific item of tax preference for purposes of the federal alternative minimum tax imposed on individuals and corporations, all subject to the qualifications described herein under the heading "Tax Exemption." The Bonds and interest thereon are exempt from income taxation and ad valorem taxation by the Commonwealth of Kentucky and political subdivisions thereof (see "Tax Exemption" herein).

# \$50,715,000\* KENTON COUNTY SCHOOL DISTRICT FINANCE CORPORATION SCHOOL BUILDING REVENUE BONDS, SERIES 2022

Dated with Delivery: February 2, 2022

Interest on the Bonds is payable each February 1 and August 1, beginning August 1, 2022. The Bonds will mature as to principal on February 1, 2023 and thereafter as shown below. The Bonds are being issued in Book-Entry-Only Form and will be available for purchase in principal amounts of \$5,000 and integral multiples thereof.

Maturing		Interest	Reoffering		Maturing		Interest	Reoffering	
1-Feb	Amount*	Rate	Yield	CUSIP	1-Feb	Amount*	Rate	Yield	CUSIP
2023	\$135,000	%	%		2033	\$2,855,000	%	%	
2024	\$135,000	%	%		2034	\$2,930,000	%	%	
2025	\$145,000	%	%		2035	\$3,005,000	%	%	
2026	\$2,415,000	%	%		2036	\$3,085,000	%	%	
2027	\$2,465,000	%	%		2037	\$3,165,000	%	%	
2028	\$2,520,000	%	%		2038	\$3,250,000	%	%	
2029	\$2,580,000	%	%		2039	\$3,335,000	%	%	
2030	\$2,645,000	%	%		2040	\$3,420,000	%	%	
2031	\$2,715,000	%	%		2041	\$3,515,000	%	%	
2032	\$2,785,000	%	%		2042	\$3,615,000	%	%	

The Bonds are subject to redemption prior to their stated maturity as described herein.

Notwithstanding the foregoing, the Corporation reserves the right to call, upon thirty (30) days notice, the Bonds in whole or in part on any date for redemption upon the total destruction by fire, lightning, windstorm or other hazard of any of the building(s) constituting the Project(s) and apply casualty insurance proceeds to such purpose.

The Bonds constitute a limited indebtedness of the Kenton County School District Finance Corporation and are payable from and secured by a pledge of the gross income and revenues derived by leasing the Project on an annually renewable basis to the Kenton County School District Board of Education.

The Secretary of the Kenton County School District Finance Corporation will until January 12, 2022, at 11:30 A.M., E.T., receive sealed bids for the Bonds at the office of the Executive Director of the Kentucky School Facilities Construction Commission, 700 Louisville Road, Carriage House, Frankfort, Kentucky 40601.

\*As set forth in the "Official Terms and Conditions of Bond Sale," the principal amount of Bonds sold to the successful bidder is subject to a Permitted Adjustment by increasing or decreasing the amount awarded by up to \$5,070,000.

**PURCHASER'S OPTION**: The Purchaser of the Bonds, within 24 hours of the sale, may specify to the Financial Advisor that any Bonds may be combined immediately succeeding sequential maturities into a Term Bond(s), bearing a single rate of interest, with the maturities set forth above (or as may be adjusted as provided herein) being subject to mandatory redemption in such maturities for such Term Bond(s).

The Bonds will be delivered utilizing the BOOK-ENTRY-ONLY-SYSTEM administered by The Depository Trust Company.

The Corporation deems this preliminary Official Statement to be final for purposes of the Securities and Exchange Commission Rule 15c2-12(b)(1), except for certain information on the cover page hereof which has been omitted in accordance with such Rule and which will be supplied with the final Official Statement.



# KENTON COUNTY BOARD OF EDUCATION

Carl Wicklund, Chairman Karen Collins, Vice Chairman Gene Dupin, Member Jesica Jehn, Member Shannon Herold, Member

Dr. Henry Webb, Superintendent Cathy Finley, Secretary

# KENTON COUNTY SCHOOL DISTRICT FINANCE CORPORATION

Carl Wicklund, President Karen Collins, Member Gene Dupin, Member Jesica Jehn, Member Shannon Herold, Member

Cathy Finley, Secretary Susan Bentle, Treasurer

#### **BOND COUNSEL**

Dinsmore & Shohl LLP Covington, Kentucky

#### FINANCIAL ADVISOR

RSA Advisors, LLC Lexington, Kentucky

#### PAYING AGENT AND REGISTRAR

U.S. Bank National Association Louisville, Kentucky

#### **BOOK-ENTRY-ONLY-SYSTEM**

#### REGARDING USE OF THIS OFFICIAL STATEMENT

This Official Statement does not constitute an offering of any security other than the original offering of the Kenton County School District Finance Corporation School Building Revenue Bonds, Series 2022, identified on the cover page hereof. No person has been authorized by the Corporation or the Board to give any information or to make any representation other than that contained in the Official Statement, and if given or made such other information or representation must not be relied upon as having been given or authorized. This Official Statement does not constitute an offer to sell or the solicitation of an offer to buy, and there shall not be any sale of the Bonds by any person in any jurisdiction in which it is unlawful to make such offer, solicitation or sale.

The information and expressions of opinion herein are subject to change without notice, and neither the delivery of this Official Statement nor any sale made hereunder shall, under any circumstances, create any implication that there has been no change in the affairs of the Corporation or the Board since the date hereof.

Neither the Securities and Exchange Commission nor any other federal, state or other governmental entity or agency, except the Corporation will pass upon the accuracy or adequacy of this Official Statement or approve the Bonds for sale.

The Official Statement includes the front cover page immediately preceding this page and all Appendices hereto.

# TABLE OF CONTENTS

	Page
Introduction	1
Book-Entry-Only System	
The Corporation	
Kentucky School Facilities Construction Commission	
•	
Biennial Budget for Period Ending June 30, 2022 Outstanding Bonds	
Authority	
The Bonds	
General	
Registration, Payment and Transfer	
Redemption	
<i>5</i>	
General	
Mortgage Lien	
The Lease	
Commission's Participation	
The Project	
State Intercept	
Additional Parity Bonds for Completion of Project	6
Estimated Bond Debt Service	
Estimated Use of Bond Proceeds	
District Student Population	
State Support of Education	
Support Education Excellence in Kentucky (SEEK) .	
Capital Outlay Allotment	
Facilities Support Program of Kentucky	
Local Support	
Homestead Exemption	
Limitation on Taxation	
Local Thirty Cents Minimum	10
Additional 15% Not Subject to Recall	
Assessment Valuation	
Special Voted and Other Local Taxes	10
Local Tax Rates, Property Assessments,	4.4
and Revenue Collections	
Overlapping Bond Indebtedness	
SEEK Allotment	
State Budgeting Process	
Continuing Disclosure	
Tax Exemption; Not Bank Qualified	
COVID-19	
Litigation	
Approval of Legality	
No Legal Opinion Expressed as to Certain Matters	
Bond Rating	
Financial Advisor	
Approval of Official Statement	
Demographic and Economic Data	
Audited Financial State for FY Ending June 30, 2020	
Continuing Disclosure Certificate	. APPENDIX C
Official Terms & Conditions of Bond Sale	
Official Bid Form	. APPENDIX E

# **OFFICIAL STATEMENT Relating to the Issuance of**

\$50,715,000\*

# KENTON COUNTY SCHOOL DISTRICT FINANCE CORPORATION SCHOOL BUILDING REVENUE BONDS, SERIES 2022

\* Subject to Permitted Adjustment

#### INTRODUCTION

The purpose of this Official Statement, which includes the cover page and Appendices hereto, is to set forth certain information pertaining to the Kenton County School District Finance Corporation (the "Corporation") School Building Revenue Bonds, Series 2022 (the "Bonds").

The Bonds are being issued to finance improvements at Scott High School and Hinsdale Elementary School (the "Project" herein).

The Bonds are revenue bonds and constitute a limited indebtedness of the Corporation. The Bonds will be secured by a statutory mortgage lien and a pledge of the rental income derived by the Corporation from leasing the Project to the Kenton County School District Board of Education (the "Board") on a year to year basis (see "Security" herein).

All financial and other information presented in this Official Statement has been provided by the Kenton County School District Board of Education from its records, except for information expressly attributed to other sources. The presentation of financial and other information is not intended, unless specifically stated, to indicate future or continuing trends in the financial position or other affairs of the Board. No representation is made that past experience, as is shown by financial and other information, will necessarily continue or be repeated in the future.

This Official Statement should be considered in its entirety, and no one subject discussed should be considered more or less important than any other by reason of its location in the text. Reference should be made to laws, reports or other documents referred to in this Official Statement for more complete information regarding their contents.

Copies of the Bond Resolution authorizing the issuance of the Bonds, the Participation Agreement and the Contract, Lease and Option, dated February 2, 2022, may be obtained at the office of Dinsmore & Shohl LLP, 50 East Rivercenter Boulevard, Suite 1150, Covington, KY 41011.

#### **BOOK-ENTRY-ONLY-SYSTEM**

The Bonds initially will be issued solely in Book-Entry form to be held in the Book-Entry-Only-System maintained by The Depository Trust Company ("DTC"), New York, New York. So long as such Book-Entry system is used, only DTC will receive or have the right to receive physical delivery of Bonds and, except as otherwise provided herein with respect to tenders by Beneficial Owners of Beneficial Ownership Interests, Beneficial owners will not be or be considered to be, and will not have any rights as, owners or holders of the Bonds under the Ordinance.

The following information about the Book-Entry only system applicable to the Bonds has been supplied by DTC. Neither the Corporation nor the Paying Agent and Registrar makes any representations, warranties or guarantees with respect to its accuracy or completeness.

DTC will act as securities depository for the Bonds. The Securities will be issued as fully-registered securities registered in the name of Cede & Co. (DTC's partnership nominee) or such other name as may be

requested by an authorized representative of DTC. One fully-registered Bond certificate will be issued for in the aggregate principal amount of the Bonds and will be deposited with DTC.

DTC, the world's largest depository, is a limited-purpose trust company organized under the New York Banking Law, a "banking organization" within the meaning of the New York Banking Law, a member of the Federal Reserve System, a "clearing corporation" within the meaning of the New York Uniform Commercial Code, and a "clearing agency" registered pursuant to the provisions of Section 17A of the Securities Exchange Act of 1934. DTC holds and provides asset servicing for over 2 million issues of U.S. and non-U.S. equity issues, corporate and municipal debt issues, and money market instruments from over 85 countries that DTC's participants ("Direct Participants") deposit with DTC. DTC also facilitates the post-trade settlement among Direct Participants of sales and other securities transactions in deposited securities, through electronic computerized book-entry transfers and pledges between Direct Participants' accounts. This eliminates the need for physical movement of securities certificates. Direct Participants include both U.S. and non-U.S. securities brokers and dealers, banks, trust companies, clearing corporations, and certain other organizations. DTC is a wholly-owned subsidiary of The Depository Trust & Clearing Corporation ("DTCC"). DTCC, in turn, is owned by a number of Direct Participants of DTC and Members of the National Securities Clearing Corporation, Government Securities Clearing Corporation, MBS Clearing Corporation, and Emerging Markets Clearing Corporation, (NSCC, GSCC, MBSCC, and EMCC, also subsidiaries of DTCC), as well as by the New York Stock Exchange, Inc., the American Stock Exchange LLC, and the National Association of Securities Dealers, Inc. Access to the DTC system is also available to others such as both U.S. and non-U.S. securities brokers and dealers, banks, trust companies, and clearing corporations that clear through or maintain a custodial relationship with a Direct Participant, either directly or indirectly ("Indirect Participants"). DTC has Standard & Poor's highest rating: AAA. The DTC Rules applicable to its Participants are on file with the Securities and Exchange Commission. More information about DTC can be found at www.dtcc.com.

Purchases of Bonds under the DTC system must be made by or through Direct Participants, which will receive a credit for the Bonds on DTC's records. The ownership interest of each actual purchaser of each Bond ("Beneficial Owner") is in turn to be recorded on the Direct and Indirect Participants' records. Beneficial Owners will not receive written confirmation from DTC of their purchase. Beneficial Owners are, however, expected to receive written confirmations providing details of the transaction, as well as periodic statements of their holdings, from the Direct or Indirect Participant through which the Beneficial Owner entered into the transaction. Transfers of ownership interests in the Bonds are to be accomplished by entries made on the books of Direct and Indirect Participants acting on behalf of Beneficial Owners. Beneficial Owners will not receive certificates representing their ownership interests in Bonds, except in the event that use of the Book-Entry system for the Bonds is discontinued.

To facilitate subsequent transfers, all Bonds deposited by Direct Participants with DTC are registered in the name of DTC's partnership nominee, Cede & Co., or such other name as may be requested by an authorized representative of DTC. The deposit of Bonds with DTC and their registration in the name of Cede & Co. or such other DTC nominee do not effect any change in beneficial ownership. DTC has no knowledge of the actual Beneficial Owners of the Bonds; DTC's records reflect only the identity of the Direct Participants to whose accounts such Bonds are credited, which may or may not be the Beneficial Owners. The Direct and Indirect Participants will remain responsible for keeping account of their holdings on behalf of their customers. Conveyance of notices and other communications by DTC to Direct Participants, by Direct Participants to Indirect Participants, and by Direct Participants and Indirect Participants to Beneficial Owners will be governed by arrangements among them, subject to any statutory or regulatory requirements as may be in effect from time to time. Beneficial Owners of Bonds may wish to take certain steps to augment the transmission to them of notices of significant events with respect to the Bonds, such as redemptions, tenders, defaults, and proposed amendments to the Bond documents. For example, Beneficial Owners of Bonds may wish to ascertain that the nominee holding the Bonds for their benefit has agreed to obtain and transmit notices to Beneficial Owners. In the alternative, Beneficial Owners may wish to provide their names and addresses to the Paying Agent and Registrar and request that copies of notices be provided directly to them.

Redemption notices shall be sent to DTC. If less than all of the Bonds are being redeemed, DTC's practice is to determine by lot the amount of the interest of each Direct Participant in such issue to be redeemed. Neither DTC nor Cede & Co. (nor any other DTC nominee) will consent or vote with respect to the Bonds unless authorized by a Direct Participant in accordance with DTC's Procedures. Under its usual procedures, DTC mails an Omnibus Proxy to the Corporation as soon as possible after the record date. The Omnibus Proxy assigns Cede & Co.'s consenting or voting rights to those Direct Participants to whose accounts Bonds are credited on the record date (identified in a listing attached to the Omnibus Proxy).

Redemption proceeds, distributions, and interest payments on the Bonds will be made to Cede & Co., or such other nominee as may be requested by an authorized representative of DTC. DTC's practice is to credit Direct Participants' accounts upon DTC's receipt of funds and corresponding detail information from the Corporation or the Paying Agent and Registrar, on payable date in accordance with their respective holdings shown on DTC's records. Payments by Participants to Beneficial Owners will be governed by standing instructions and customary

practices, as is the case with Bonds held for the accounts of customers in bearer form or registered in "street name" and will be the responsibility of such Participant and not of DTC or its nominee, the Paying Agent and Registrar or the Corporation, subject to any statutory or regulatory requirements as may be in effect from time to time. Payment of redemption proceeds, distributions, and interest payments to Cede & Co. (or such other nominee as may be requested by an authorized representative of DTC) is the responsibility of the Corporation or the Paying Agent and Registrar, disbursement of such payments to Direct Participants will be the responsibility of DTC, and disbursement of such payments to the Beneficial Owners will be the responsibility of Direct and Indirect Participants.

DTC may discontinue providing its services as depository with respect to the Bonds at any time by giving reasonable notice the Corporation or the Paying Agent and Registrar. Under such circumstances, in the event that a successor depository is not obtained, Bond certificates are required to be printed and delivered. The Corporation may decide to discontinue use of the system of book-entry transfers through DTC (or a successor securities depository). In that event, Bond certificates will be printed and delivered.

The information in this section concerning DTC and DTC's Book-Entry system has been obtained from sources that the Corporation believes to be reliable but the Corporation takes no responsibility for the accuracy thereof.

#### THE CORPORATION

The Corporation has been formed in accordance with the provisions of Sections 162.120 through 162.300 and Section 162.385 of the Kentucky Revised Statutes ("KRS"), and KRS Chapter 273 and KRS 58.180, as a non-profit, non-stock corporation for the purpose of financing necessary school building facilities for and on behalf of the Board. Under the provisions of existing Kentucky law, the Corporation is permitted to act as an agency and instrumentality of the Board for financing purposes and the legality of the financing plan to be implemented by the Board herein referred to has been upheld by the Kentucky Court of Appeals (Supreme Court) in the case of White v. City of Middlesboro, Ky. 414 S.W.2d 569.

Any bonds, notes or other indebtedness issued or contracted by the Corporation shall, prior to the issuance or incurrence thereon, be specifically approved by the Board. The members of the Board of Directors of the Corporation are the members of the Board. Their terms expire when they cease to hold the office and any successor members of the Board are automatically members of the Corporation upon assuming their public offices.

#### KENTUCKY SCHOOL FACILITIES CONSTRUCTION COMMISSION

The Kentucky School Facilities Construction Commission (the "Commission") is an independent corporate agency and instrumentality of the Commonwealth of Kentucky established pursuant to the provisions of Sections 157.611 through 157.640 of the Kentucky Revised Statutes as repealed, amended, and reenacted by the 1990 Regular Session of said General Assembly (the "Act") for the purpose of assisting local school districts in meeting their capital construction needs. The Commission is the successor agency to the Kentucky School Building Authority.

The Kentucky School Facilities Construction Commission (the "Commission") is an independent corporate agency and instrumentality of the Commonwealth of Kentucky established pursuant to the provisions of §§ 157.611 through 157.640 of the Kentucky Revised Statutes, as repealed, amended, and reenacted (the "Act") for the purpose of assisting local school districts in meeting the school construction needs of the Commonwealth in a manner which will ensure an equitable distribution of funds based upon unmet need. Pursuant to the provisions of the Act, the Regulations of the State Board of Education and of the Commission, the Commission has determined that the Board is eligible for participation from the Commission in meeting the costs of the Projects and has entered into the Participation Agreement with the Board whereunder the Commission agrees to pay an Agreed Participation equal to approximately 2% of the debt service requirements each year to be applied only to the payment of the principal and interest requirements on the Bonds; provided, however, that the contractual commitment of the Commission to pay the annual Agreed Participation is limited to the biennial budget period of the Commonwealth, with the first such biennial period terminating on June 30, 2022. The right is reserved in the Commission to terminate the commitment to pay the Agreed Participation every two years thereafter. The obligation of the Commission to make payments of the Agreed Participation shall be automatically renewed each two years for a period of two years unless the Commission shall give notice of its intention not to participate not less than sixty days prior to the end of the biennium; however, by execution of the Participation Agreement, the Commission has expressed its present intention to continue to pay the Agreed Participation in each successive biennial budget period until the retirement of all of the Bonds, but such execution does not obligate the Commission to do so.

The General Assembly of the Commonwealth adopted the State's Budget for the fiscal year ending June 30, 2021. Inter alia, the Budget provides \$124,836,200 in FY 2020-21 to pay debt service on existing and future bond issues; \$58,000,000 of the Commission's previous Offers of Assistance made during the last biennium; and authorizes \$58,000,000 in additional Offers of Assistance for the current biennium to be funded in the Budget for the biennium ending June 30, 2022.

The 1986, 1988, 1990, 1992, 1994, 1996, 1998, 2000, 2003, 2005, 2006, 2008, 2010, 2012, 2014, 2016, 2018 and 2020 Regular Sessions of the Kentucky General Assembly appropriated funds to be used for debt service of participating school districts. The appropriations for each biennium are shown in the following table:

<u>Biennium</u>	<b>Appropriation</b>
1986-88	\$18,223,200
1988-90	14,050,700
1990-92	13,542,800
1992-94	3,075,300
1994-96	2,800,000
1996-98	4,996,000
1998-00	12,141,500
2000-02	8,100,000
2002-04	9,500,000
2004-06	14,000,000
2006-08	9,000,000
2008-10	10,968,000
2010-12	12,656,200
2012-14	8,469,200
2014-16	8,764,000
2016-18	23,019,400
2018-20	7,608,000
2020-21	2,946,900
Total	\$183,861,200

In addition to the appropriations for new financings as shown, appropriations subsequent to that for 1986 included additional funds to continue to meet the annual debt requirements for all bond issues involving Commission participation issued in prior years.

#### **BIENNIAL BUDGET FOR PERIOD ENDING JUNE 30, 2022**

The Kentucky General Assembly is required by the Kentucky Constitution to adopt measures providing for the state's revenues and appropriations for each fiscal year. The Governor is required by law to submit a biennial State Budget (the "State Budget") to the General Assembly during the legislative session held in each even numbered year. State Budgets have generally been adopted by the General Assembly during those legislative sessions, which end in mid-April, to be effective upon the Governor's signature for appropriations commencing for a two-year period beginning the following July 1.

In the absence of a legislatively enacted budget, the Supreme Court has ruled the Governor has no authority to spend money from the state treasury except where there is a statutory, constitutional or federal mandate and the Commonwealth may be prevented from expending funds for certain state governmental functions, including the ability to pay principal of, premium, if any, and interest, when due, on obligations that are subject to appropriation.

Due to the unforeseen nature on the economy of the Commonwealth caused by the COVID-19 pandemic, in its 2020 regular session, the General Assembly adopted only a one-year budget for the biennial period ending June 30, 2022 which was approved and signed by the Governor. The biennial budget will be reviewed and supplemented during the General Assembly's 2021 regular session. Such budget became effective beginning July 1, 2021 The Office of the State Budget Director makes available on its website monthly updates to the General Fund receipts and other Funds of the commonwealth. When published, the updates can be found at <a href="https://www.osbd.ky.gov">www.osbd.ky.gov</a>.

#### **OUTSTANDING BONDS**

The following table shows the outstanding Bonds of the Board by the original principal amount of each issue, the current principal outstanding, the amount of the original principal scheduled to be paid with the

corresponding interest thereon by the Board or the School Facilities Construction Commission, the approximate interest range; and, the final maturity date of the Bonds:

Bond	Original	Current Principal	Principal Assigned to	Principal Assigned to	Approximate Interest Rate	Final
Series	Principal	Outstanding	Board	Commission	Range	Maturity
2010-REF	\$19,855,000	\$2,080,000	\$19,835,368	\$19,632	2.500%	2022
2012-REF	\$43,530,000	\$13,185,000	\$35,414,158	\$8,115,842	2.500%	2024
2013B	\$12,005,000	\$8,975,000	\$8,101,041	\$3,903,959	2.250% - 3.125%	2033
2013-REF	\$30,545,000	\$18,025,000	\$30,545,000	\$0	2.125% - 3.000%	2025
2014-Energy	\$4,170,000	\$2,950,000	\$4,170,000	\$0	2.500% - 4.000%	2034
2015A-REF	\$8,895,000	\$6,515,000	\$8,895,000	\$0	3.000%	2029
2015B-REF	\$14,445,000	\$9,800,000	\$12,227,370	\$2,217,630	3.000%	2026
2015	\$17,320,000	\$13,440,000	\$16,352,476	\$967,524	3.000% - 3.625%	2035
2016-REF	\$25,190,000	\$22,880,000	\$24,032,839	\$1,157,161	2.000% - 4.000%	2029
2016B	\$19,400,000	\$16,485,000	\$5,250,000	\$14,150,000	3.000% - 3.250%	2036
2017-Energy	\$5,125,000	\$4,515,000	\$5,125,000	\$0	2.000% - 3.375%	2037
2017R-Energy	\$2,280,000	\$1,660,000	\$2,280,000	\$0	3.000%	2028
2018	\$13,945,000	\$13,870,000	\$588,473	\$13,356,527	2.250% - 4.000%	2038
2020	\$12,850,000	\$12,770,000	\$10,950,194	\$1,899,806	2.250% - 3.000%	2040
2020-REF	\$7,670,000	\$7,295,000	\$7,670,000	\$0	1.500% - 1.750%	2031
2021	\$29,125,000	\$29,125,000	\$29,125,000	\$0	2.000% - 3.000%	2041
TOTALS:	\$266,350,000	\$183,570,000	\$220,561,919	\$45,788,081		

#### **AUTHORITY**

The Board of Directors of the Corporation has adopted a Bond Resolution which authorized among other things:

- i) the issuance of approximately \$50,715,000 of Bonds subject to a permitted adjustment by increasing or decreasing the amount awarded by up to \$5,070,000;
- ii) the advertisement for the public sale of the Bonds;
- iii) the Official Terms and Conditions for the sale of the Bonds to the successful bidder; and,
- iv) the President and Secretary of the Corporation to execute certain documents relative to the sale and delivery of the Bonds.

#### THE BONDS

#### General

The Bonds will be dated February 2, 2022, will bear interest from that date as described herein, payable semi-annually on February 1 and August 1 of each year, commencing August 1, 2022, and will mature as to principal on February 1, 2023 and thereafter in the years and in the principal amounts as set forth on the cover page of this Official Statement.

#### Registration, Payment and Transfer

The Bonds are to be issued in fully-registered form (both principal and interest). U.S. Bank National Association, Louisville, Kentucky, the Bond Registrar and Paying Agent, shall remit interest on each semiannual due date (February 1 and August 1) to each Registered Owner of record as of the 15th day of the month preceding

the due date January 15 and July 15) which shall be Cede & Co., as the nominee of The Depository Trust Company. Please see Book-Entry-Only-System.

#### Redemption

The Bonds scheduled to mature on and after February 1, 2030, are subject to redemption at the option of the Corporation prior to their stated maturities on any date falling on or after February 1, 2029, in any order of maturities (less than all of a single maturity to be selected by lot), in whole or in part, expressed in percentages of the principal amount with respect to each redeemed Bond as set forth below, plus accrued interest to the date of redemption:

Redemption Dates (inclusive)	Redemption Price
February 1, 2029 and thereafter	100%

Notwithstanding the foregoing, the Corporation reserves the right to call, upon thirty (30) days notice, the Bonds in whole or in part on any date for redemption upon the total destruction by fire, lightning, windstorm or other hazard of any of the building(s) constituting the Project(s) and apply casualty insurance proceeds to such purpose.

#### **SECURITY**

#### General

The Bonds are revenue bonds and constitute a limited indebtedness of the Corporation. The Bonds are payable as to both principal and interest solely from the income and revenues derived from the leasing of the Project acquired and constructed from the Bond proceeds from the Corporation to the Board.

#### Mortgage Lien

The Bonds are secured by a statutory mortgage lien and a pledge of revenues on and from the site of the Project.

#### The Lease

The Board has leased the school Project securing the Bonds for an initial period from February 2, 2022 through June 30, 2022 with the option in the Board to renew said Lease from year to year for one year at a time, at annual rentals, sufficient in each year to enable the Corporation to pay, solely from the rental due under the Lease, the principal and interest on all of the Bonds as same become due. The Lease provides further that so long as the Board exercises its annual renewal options, its rentals will be payable according to the terms and provisions of the Lease until February 1, 2042, the final maturity date of the Bonds.

#### THE PROJECT

After payment of the Bond issuance costs, the Board plans to deposit the net Bond proceeds to finance improvements at Scott High School and Hinsdale Elementary School (the "Project").

The Board has reported construction bids have been let for the Project and approval of the Kentucky Department of Education, Buildings and Grounds, to award the construction contract is expected prior to the sale and delivery of the Bonds.

Contractors for the Project are required to furnish to the Board a one hundred percent completion bond to assure their performance of the construction contract.

#### COMMISSION'S PARTICIPATION

The Commission has determined that the Board is eligible for an average annual participation equal to approximately \$102,394 from the Commission's appropriation by the Kentucky General Assembly which will be used to meet a portion of the debt service of the Bonds. The plan for financing the Project will require the Commission to pay approximately two percent (2%) of the debt service of the Bonds.

The Participation Agreement to be entered into with the Board will be limited to the biennial budget period of the Commonwealth of Kentucky, with the first such biennial period terminating on June 30, 2022. The right is reserved in the Commission to terminate the commitment to pay the agreed participation every two years thereafter. The obligation of the Commission to make payments of the agreed participation shall be automatically renewed each two years thereafter unless the Commission gives notice to the Board of its intention not to participate not less than sixty days prior to the end of the biennium. However, the Commission has expressed its intention to continue to pay the agreed participation in successive biennial budget periods until the Bonds are retired, but the Commission is not required to do so.

#### STATE INTERCEPT

Under the terms of the Lease and any renewal thereof, so long as the Bonds remain outstanding and in conformance with the intent and purpose of KRS 157.627(5) and KRS 160.160(5), in the event of a failure by the Board to pay the rentals due under the Lease, and unless sufficient funds have been transmitted to the Paying Agent, or will be so transmitted, for paying said rentals when due, the Board has granted under the terms of the Lease and Participation Agreement to the Corporation and the Commission the right to notify and request the Kentucky Department of Education to withhold from the Board a sufficient portion of any undisbursed funds then held, set aside, or allocated to the Board and to request said Department or Commissioner of Education to transfer the required amount thereof to the Paying Agent for the payment of such rentals.

#### ADDITIONAL PARITY BONDS FOR COMPLETION OF PROJECT

The Corporation has reserved the right and privilege of issuing additional bonds from time to time payable from the income and revenues of said land and school building Project and secured by the same statutory mortgage lien and pledge of revenues, but only if and to the extent the issuance of such additional parity bonds may be necessary to pay the costs, for which funds are not otherwise available, of completing the construction of said school building Project in accordance with the plans and specifications of the architect in charge of said Project, which plans have been completed, approved by the Board, Kentucky Department of Education, and filed in the office of the Secretary of the Corporation.

# ESTIMATED BOND DEBT SERVICE

The following table shows by fiscal year the current bond payments of the Board. The plan of financing provides for the Board to pay approximately 98% of the debt service of the bonds.

Fiscal	Current	Kenton (	CSD School Bu	ilding Revenu	e Bonds Se	ries 2022	Total
Year Ending June 30	Local Bond Payments	Principal Portion	Interest Portion	Total Payment	SFCC Portion	Local Portion	Local Bond Payments
2022	\$16,057,855						\$16,057,855
2023	\$16,683,762	\$135,000	\$1,304,063	\$1,439,063	\$4,317	\$1,434,745	\$18,122,824
2024	\$16,686,243	\$135,000	\$1,304,995	\$1,439,995	\$4,320	\$1,435,675	\$18,126,238
2025	\$16,682,692	\$145,000	\$1,302,295	\$1,447,295	\$4,342	\$1,442,953	\$18,129,987
2026	\$14,797,258	\$2,415,000	\$1,299,395	\$3,714,395	\$11,143	\$3,703,252	\$18,511,653
2027	\$13,567,575	\$2,465,000	\$1,251,095	\$3,716,095	\$11,148	\$3,704,947	\$17,283,670
2028	\$12,685,517	\$2,520,000	\$1,194,400	\$3,714,400	\$11,143	\$3,703,257	\$16,399,917
2029	\$12,683,402	\$2,580,000	\$1,133,920	\$3,713,920	\$11,142	\$3,702,778	\$16,397,322
2030	\$9,170,565	\$2,645,000	\$1,069,420	\$3,714,420	\$11,143	\$3,703,277	\$12,884,985
2031	\$8,097,042	\$2,715,000	\$1,000,650	\$3,715,650	\$11,147	\$3,704,503	\$11,812,692
2032	\$7,017,316	\$2,785,000	\$930,060	\$3,715,060	\$11,145	\$3,703,915	\$10,732,376
2033	\$7,018,378	\$2,855,000	\$857,650	\$3,712,650	\$11,138	\$3,701,512	\$10,731,028
2034	\$6,283,349	\$2,930,000	\$783,420	\$3,713,420	\$11,140	\$3,702,280	\$9,996,769
2035	\$6,286,481	\$3,005,000	\$707,240	\$3,712,240	\$11,137	\$3,701,103	\$9,998,721
2036	\$5,186,395	\$3,085,000	\$629,110	\$3,714,110	\$11,142	\$3,702,968	\$8,900,505
2037	\$4,596,969	\$3,165,000	\$548,900	\$3,713,900	\$11,142	\$3,702,758	\$8,310,869
2038	\$4,598,832	\$3,250,000	\$466,610	\$3,716,610	\$11,150	\$3,705,460	\$8,315,442
2039	\$3,235,650	\$3,335,000	\$382,110	\$3,717,110	\$11,151	\$3,705,959	\$6,952,760
2040	\$3,236,131	\$3,420,000	\$295,400	\$3,715,400	\$11,146	\$3,704,254	\$6,951,531
2041	\$2,055,225	\$3,515,000	\$199,640	\$3,714,640	\$11,144	\$3,703,496	\$5,769,865
2042	\$2,055,375	\$3,615,000	\$101,220	\$3,716,220	\$11,149	\$3,705,071	\$5,771,595
2012	\$2,000,010	\$5,015,000	ψ101,220	ψ3,710,220	Ψ11,117	\$5,705,071	Ψυ, ΓΓ1,υνυ
TOTALS:	\$188,682,014	\$50,715,000	\$16,761,593	\$67,476,593	\$202,430	\$67,274,163	\$256,158,606

Notes: Numbers are rounded to the nearest \$1.00.

# ESTIMATED USE OF BOND PROCEEDS

The table below shows the estimated sources of funds and uses of proceeds of the Bonds, other than any portions thereof representing accrued interest:

Sources:	
Par Amount of Bonds	\$50,715,000.00
Total Sources	\$50,715,000.00
Uses:	
Deposit to Construction Fund Underwriter's Discount (2%) Cost of Issuance	\$49,434,990.00 1,014,300.00 <u>265,710.00</u>
Total Uses	\$50,715,000.00

#### DISTRICT STUDENT POPULATION

Selected school census, enrollment and average daily attendance for the Kenton County School District is as follows:

Year	Average Daily Attendance	Year	Average Daily Attendance
2000-01	11,079.2	2011-12	13,094.0
2001-02	11,213.6	2012-13	13,211.8
2002-03	11,419.9	2013-14	13,228.8
2003-04	11,268.6	2014-15	13,224.1
2004-05	11,460.5	2015-16	13,049.7
2005-06	11,782.3	2016-17	13,012.9
2006-07	12,127.6	2017-18	12,999.5
2007-08	12,072.3	2018-19	12,925.6
2008-09	12,412.1	2019-20	12,893.7
2009-10	12,597.0	2020-21	12,771.6
2010-11	13,157.7		

Source: Kentucky State Department of Education.

#### STATE SUPPORT

Support Education Excellence in Kentucky (SEEK). In determining the cost of the program to Support Education Excellence in Kentucky (SEEK), the statewide guaranteed base funding level is computed by dividing the amount appropriated by the prior year's statewide average daily attendance. The SEEK fund is a guaranteed amount of money per pupil in each school district of Kentucky. The current SEEK allotment is \$3,911 per pupil. The \$100 capital outlay allotment per each average daily attendance is included within the guaranteed amounts. Each district's base funding from the SEEK program is adjusted for the number of at-risk students, the number and types of exceptional children in the district, and cost of transporting students from and to school in the district.

Capital Outlay Allotment. The per pupil capital outlay allotment for each district from the public school fund and from local sources shall be kept in a separate account and may be used by the district only for capital outlay projects approved by the State Department of Education. These funds shall be used for the following capital outlay purposes:

- a. For direct payment of construction costs.
- b. For debt service on voted and funding bonds.
- c. For payment or lease-rental agreements under which the board will eventually acquire ownership of the school plant.
- d. For retirement of any deficit resulting from over-expenditure for capital construction, if such deficit resulted from certain declared emergencies.
- e. As a reserve fund for the above named purposes, to be carried forward in ensuing budgets.

The allotment for each school board of education in the Commonwealth for fiscal year 1978-79 was \$1,800 per classroom unit. The 1979 Session of the Kentucky General Assembly approved increases in this allotment in 1979-80 to \$1,900 per classroom unit. This rate remained unchanged in 1980-81. The 1981 Session of the Kentucky General Assembly decreased the allotment per classroom to \$1,800 and this allotment rate did not change from the 1981-82 rate, until the 1990-91 school year. Beginning with 1990-91, the Capital Outlay allotment for each district is based on \$100 per average daily attendance.

The following table shows the computation of the capital outlay allotment for the Kenton County School District for certain preceding school years. Beginning 1990-91, the allotment is based on average daily attendance as required by law.

<u>Year</u>	Capital Outlay Allotment	Year	Capital Outlay Allotment
2000-01	1,107,920.0	2011-12	1,309,398.0
2001-02	1,121,360.0	2012-13	1,321,175.0
2002-03	1,141,990.0	2013-14	1,322,882.0
2003-04	1,126,860.0	2014-15	1,322,409.0
2004-05	1,146,050.0	2015-16	1,304,967.0
2005-06	1,178,230.0	2016-17	1,301,294.9
2006-07	1,212,760.0	2017-18	1,299,952.7
2007-08	1,207,230.0	2018-19	1,292,560.0
2008-09	1,241,208.0	2019-20	1,289,370.0
2009-10	1,259,698.0	2020-21	1,277,159.2
2010-11	1,315,767.0	2020 21	1,277,109.2

If the school district has no capital outlay needs, upon approval from the State, the funds can be used for school plant maintenance, repair, insurance on buildings, replacement of equipment, purchase of school buses and purchase of modern technological equipment for educational purposes. If any district has a special levy for capital outlay or debt service that is equal to the capital outlay allotment or a proportionate fraction thereof, and spends the proceeds of the levy for eligible purposes, the State may authorize the district to use all or a proportionate fraction of its capital outlay allotment for current expenses (school districts which use capital outlay allotments to meet current expenses are not eligible to participate in the School Facilities Construction Commission funds).

*Facilities Support Program of Kentucky*. School districts may be eligible to participate in the Facilities Support Program of Kentucky (FSPK), subject to the following requirements:

- 1) The district must have unmet needs as set forth and approved by the State Department of Education in a School Facilities Plan:
- 2) The district must commit to establish an equivalent tax rate of at least 5 cents, in addition to the 30 cents minimum current equivalent tax rate; and,
- The new revenues generated by the 5 cent addition, must be placed in a restricted account for school building construction bonding.

#### LOCAL SUPPORT

Homestead Exemption. Section 170 of the Kentucky Constitution was amended at the General Election held November 2, 1971, to exempt from property taxes \$6,500 of value of single unit residential property of taxpayers 65 years of age or older. The 1972 General Assembly amended KRS Chapter 132 to permit counties and school districts to adjust their local tax revenues lost through the application of this Homestead Exemption. The "Single Unit" qualification has been enlarged to subsequent sessions of the General Assembly to provide that such exemption shall apply to such property maintained as the permanent resident of the owner and the dollar amount has been construed to mean \$6,500 in terms of the purchasing power of the dollar in 1972. Every two years thereafter, if the cost of living index of the U.S. Department of Labor has changed as much as 1%, the maximum exemption shall be adjusted accordingly. Under the cost of living formula, the maximum was increased to \$39,300 effective January 1, 2019.

*Limitation on Taxation.* The 1979 Special Session of the Kentucky General Assembly enacted House Bill 44 which provides that no school district may levy a general tax rate, voted general tax rate, or voted building tax rate which would generate revenues that exceeds the previous years revenues by four percent (4%).

The 1990 Regular Session of the Kentucky General Assembly in enacting the "School Reform" legislative package amended the provisions of KRS 160.470 which prohibited school districts from levying ad valorem property taxes which would generate revenues in excess of 4% of the previous year's revenues without said levy subject to recall to permit exceptions to the referendum under (1) KRS 160.470(12) [a new section of the statute] and (2) an amended KRS 157.440.

**Local Thirty Cents Minimum.** Effective for school years beginning after June 30, 1990, the board of education of each school district shall levy a minimum equivalent tax rate of thirty cents (\$0.30) for general school purposes. If a board fails to comply, its members shall be subject to removal from office for willful neglect of duty.

Additional 15% Not Subject to Recall. Effective with the school year beginning July 1, 1990, each school district may levy an equivalent tax rate which will produce up to 15% of those revenues guaranteed by the SEEK program. Effective with the 1990-91 school year, the State will equalize the revenue generated by this levy at one hundred fifty percent (150%) of the statewide average per pupil equalized assessment. For 1993-94 and thereafter, this level is set at \$225,000. The additional 15% rate levy is not subject to the public hearing or recall provisions.

**Assessment Valuation.** No later than July 1, 1994, all real property located in the state and subject to local taxation shall be assessed at one hundred percent (100%) of fair cash value.

Special Voted and Other Local Taxes. Any district may, in addition to other taxes for school purposes, levy not less than four cents nor more than twenty cents on each one hundred dollars (\$100) valuation of property subject to local taxation, to provide a special fund for the purchase of sites for school buildings and the erection, major alteration, enlargement, and complete equipping of school buildings. In addition, districts may levy taxes on tangible and intangible property and on utilities, except generally any amounts of revenues generated above that provided for by House Bill 44 is subject to voter recall.

Local Tax Rates, Property Assessments and Revenue Collections

Tax <u>Ye</u> ar	Combined Equivalent Rate	Total Property Assessment	Property Revenue Collections
2000-01	54.2	5,291,355,994	28,679,149
2001-02	54.9	5,607,163,444	30,783,327
2002-03	55.2	5,760,066,049	31,795,565
2003-04	55.2	6,088,007,563	33,605,802
2004-05	62.9	6,281,752,095	39,512,221
2005-06	63.5	6,821,107,249	43,314,031
2006-07	62.7	7,084,241,511	44,418,194
2007-08	63.5	7,414,897,684	47,084,600
2008-09	62.6	7,972,230,353	49,906,162
2009-10	62.6	8,026,716,416	50,247,245
2010-11	62.8	8,100,804,175	50,873,050
2011-12	61.7	8,123,651,533	50,122,930
2012-13	62.0	8,174,000,165	50,678,801
2013-14	63.7	8,220,975,796	52,367,616
2014-15	65.9	8,333,837,716	54,919,991
2015-16	67.7	8,534,585,595	57,779,144
2016-17	67.7	8,761,042,339	59,312,257
2017-18	69.2	8,940,898,255	61,871,016
2018-19	70.9	9,022,807,779	63,971,707
2019-20	72.2	9,375,354,548	67,690,060
2020-21	71.4	9,894,497,264	70,646,710
2020-21	/ 1.7	7,07 <del>1</del> ,177,20 <del>1</del>	70,040,710

# OVERLAPPING BOND INDEBTEDNESS

The following table shows any other overlapping bond indebtedness of the Kenton County School District or other issuing agency within the County as reported by the State Local Debt Officer for the period ending June 30, 2020.

	Original Principal	Amount of Bonds	Current Principal
Issuer	Amount	Redeemed	Outstanding
County of Kenton			
General Obligation	\$31,320,000	\$2,710,000	\$28,610,000
Court Facility	\$31,925,000	\$12,705,000	\$19,220,000
Housing Facilities Revenue	\$26,375,000	\$0	\$26,375,000
Building Revenue	\$3,000,000	\$2,090,000	\$910,000
Refinancing Refunding Revenue	\$69,130,000	\$12,125,000	\$57,005,000
City of Covington			
General Obligation	\$60,820,000	\$15,753,202	\$45,066,798
Building Revenue	\$3,225,000	\$2,320,000	\$905,000
Multi-Family Housing	\$14,950,000	\$0	\$14,950,000
Refunding Revenue	\$17,500,000	\$0	\$17,500,000
City of Crestview Hills			
General Obligation	\$2,565,000	\$1,705,000	\$860,000
Building Revenue	\$7,180,000	\$4,340,000	\$2,840,000
City of Edgewood			
General Obligation	\$7,965,000	\$4,561,371	\$3,403,629
City of Erlanger			
General Obligation	\$2,560,000	\$2,335,000	\$225,000
General Congation	\$2,300,000	\$2,333,000	\$223,000
City of Ft. Mitchell			
KLC Funding Trust Revenue	\$50,000,000	\$0	\$50,000,000
City of Ft. Wright			
General Obligation	\$733,361	\$287,805	\$445,556
City of Independence			
General Obligation	\$10,225,000	\$6,625,000	\$3,600,000
-	. , ,		. , ,
City of Lakeside Park General Obligation	¢1 000 000	\$900,122	\$99,878
Multiple Purposes Revenue	\$1,000,000 \$800,000	\$426,666	\$373,334
Multiple Furposes Revenue	\$800,000	\$420,000	\$3/3,334
City of Latonia Lakes			
Sewer Revenue	\$198,000	\$79,000	\$119,000
City of Ludlow			
General Obligation	\$2,165,000	\$473,655	\$1,691,345
City of Park Hills			
General Obligation	\$2,500,000	\$666,667	\$1,833,333
G' CAN'N AN'N			
City of Villa Hills	¢750 000	\$245 225	\$504.765
General Obligation	\$750,000	\$245,235	\$504,765

Special Districts			
Independence Fire Protection District	\$2,013,266	\$1,647,953	\$365,313
Kenton County Extension District	\$1,430,000	\$70,000	\$1,360,000
Kenton County Public Library	\$15,745,000	\$7,770,000	\$7,975,000
Planning & Developing Services	\$2,225,000	\$970,000	\$1,255,000
Sanitation District No. 1	\$371,015,000	\$42,235,000	\$328,780,000
Kenton County Airport Board	\$849,759,989	\$206,915,390	\$642,844,599
Totals:	\$1,589,074,616	\$329,957,066	\$1,259,117,550

Source: 2020 Kentucky Local Debt Report.

#### SEEK ALLOTMENT

The Board has reported the following information as to the SEEK allotment to the District, and as provided by the State Department of Education.

SEEK	Base Funding	Local Tax Effort	Total State & Local Funding
2000-01	26,450,327	28,679,149	55,129,476
2001-02	26,916,326	30,783,327	57,699,653
2002-03	27,981,220	31,795,565	59,776,785
2003-04	28,369,567	33,605,802	61,975,369
2004-05	30,122,875	39,512,221	69,635,096
2005-06	32,668,779	43,314,031	75,982,810
2006-07	35,282,097	44,418,194	79,700,291
2007-08	39,030,063	47,084,600	86,114,663
2008-09	40,735,608	49,906,162	90,641,770
2009-10	37,992,006	50,247,245	88,239,251
2010-11	41,221,069	50,873,050	92,094,119
2011-12	44,575,380	50,122,930	94,698,310
2012-13	44,611,561	50,678,801	95,290,362
2013-14	44,438,822	52,367,616	96,806,438
2014-15	45,287,983	54,919,991	100,207,974
2015-16	44,489,130	57,779,144	102,268,274
2016-17	44,309,232	59,312,257	103,621,489
2017-18	44,240,899	61,871,016	106,111,915
2018-19	45,734,686	63,971,707	109,706,393
2019-20	43,195,049	67,690,060	110,885,109
2020-21	39,302,095	70,646,710	109,948,805

- (1) Support Education Excellence in Kentucky (SEEK) replaces the minimum foundation program and power equalization funding. Capital Outlay is now computed at \$100 per average daily attendance (ADA). Capital Outlay is included in the SEEK base funding.
- (2) The Board established a current equivalent tax rate (CETR) of \$0.714 for FY 2020-21. The "equivalent tax rate" is defined as the rate which results when the income from all taxes levied by the district for school purposes is divided by the total assessed value of property plus the assessment for motor vehicles certified by the Commonwealth of Kentucky Revenue Cabinet.

#### **State Budgeting Process**

i) Each district board of education is required to prepare a general school budget on forms prescribed and furnished by the Kentucky Board of Education, showing the amount of money needed for current expenses, debt service, capital outlay, and other necessary expenses of the school during the succeeding fiscal year and the estimated amount that will be received from all sources.

- ii) By September 15 of each year, after the district receives its tax assessment data from the Department of Revenue and the State Department of Education, 3 copies of the budget are forwarded to the State Department for approval or disapproval.
- iii) The State Department of Education has adopted a policy of disapproving a school budget if it is financially unsound or fails to provide for:
  - a) payment of maturing principal and interest on any outstanding voted school improvement bonds of the district or payment of rental in connection with any outstanding school building revenue bonds issued for the benefit of the school district; or
  - b) fails to comply with the law.

#### CONTINUING DISCLOSURE

In accordance with Securities and Exchange Commission Rule 15c2-12, as amended (the "Rule") the Board and the Corporation (the "Obligated Persons") will agree pursuant to a Continuing Disclosure Agreement to be dated as of the date of initial issuance and delivery (the "Disclosure Agreement"), to be delivered on the date of delivery of the Bonds, to cause the following information to be provided:

- (i) to the Municipal Securities Rulemaking Board ("MSRB") or any successor thereto for purposes of the Rule, through the continuing disclosure service portal provided by the MSRB's Electronic Municipal Market Access ("EMMA") system as described in 1934 Act Release No. 59062, or any similar system that is acceptable to the Securities and Exchange Commission, certain annual financial information and operating data, including audited financial statements, generally consistent with the information contained under the headings "Bond Debt Service", "Local Support"-Local Tax Rates, -Property Assessments and Revenue Collections, -Overlapping Bond Indebtedness", "SEEK Allotment" and in Appendix B of this Official Statement (the "Annual Financial Information"); such information shall include, at a minimum, that financial information and operating data which is customarily prepared by the Obligated Persons and is publicly available. The annual financial information shall be provided on or before the 270th day following the fiscal year ending on the preceding June 30th;
- (ii) to the MSRB, in a timely manner, not in excess of ten business days after the occurrence of the event, notice of the occurrence of the following events with respect to the Bonds:
  - (a) Principal and interest payment delinquencies;
  - (b) Non-payment related defaults, if material;
  - (c) Unscheduled draws on debt service reserves reflecting financial difficulties;
  - (d) Unscheduled draws on credit enhancements reflecting financial difficulties;
  - (e) Substitution of credit or liquidity providers, or their failure to perform;
  - (f) Adverse tax opinions, the issuance by the Internal Revenue Service of proposed or final determinations of taxability, Notices of Proposed Issue (IRS Form 5701-TEB) or other material notices or determinations with respect to the tax status of the security, or other material events affecting the tax-exempt status of the security;
    - (g) Modifications to rights of security holders, if material;
  - (h) Bond calls, if material, and tender offers (except for mandatory scheduled redemptions not otherwise contingent upon the occurrence of an event);
    - (i) Defeasances;
    - (j) Release, substitution or sale of property securing repayment of the securities, if material;

- (k) Rating changes;
- (I) Bankruptcy, insolvency, receivership or similar event of the obligated person (Note: For the purposes of this event, the event is considered to occur when any of the following occur: The appointment of a receiver, fiscal agent or similar officer for an obligated person in a proceeding under the U.S. Bank National Association Bankruptcy Code or in any other proceeding under state or federal law in which a court or governmental authority has assumed jurisdiction over substantially all of the assets or business of the obligated person, or if such jurisdiction has been assumed by leaving the existing governing body and officials or officers in possession but subject to the supervision and orders of a court or governmental authority, or the entry of an order confirming a plan of reorganization, arrangement or liquidation by a court or governmental authority having supervision or jurisdiction over substantially all of the assets or business of the obligated person);
- (m) The consummation of a merger, consolidation, or acquisition involving an obligated person or the sale of all or substantially all of the assets of the obligated person, other than in the ordinary course of business, the entry into a definitive agreement to undertake such an action or the termination of a definitive agreement relating to any such actions, other than pursuant to its terms, if material;
  - (n) Appointment of a successor or additional trustee or the change of name of a trustee, if material;
- (o) Incurrence of a financial obligation of the Corporation or Obligated Person, if material, or agreement to covenants, events of default, remedies, priority rights, or other similar terms of a financial obligation of the issuer or Obligated Person, any of which affect security holders, if material;
- (p) Default, event of acceleration, termination event, modification of terms, or other similar events under the terms of a financial obligation of the issuer or Obligated Person, any of which reflect financial difficulties; and
- (q) The cure, in the manner provided under the Bond Resolution, of any payment or nonpayment related default under the Bond Resolution.
- (iii) to the MSRB, notice of a failure (of which the Obligated Persons has knowledge) of an Obligated Person to provide the required Annual Financial Information on or before the date specified in the Disclosure Agreement.

The Disclosure Agreement provides bondholders, including beneficial owners of the respective series of Bonds, with certain enforcement rights in the event of a failure by the Obligated Persons to comply with the terms thereof; however, a default under the Disclosure Agreement does not constitute an event of default under the Bond Resolution. The Disclosure Agreement may also be amended or terminated under certain circumstances in accordance with the Rule as more fully described therein. Bondholders are advised that the Disclosure Agreement, the form of which is attached to the Official Statement as Appendix C, should be read in its entirety for more complete information regarding its contents.

For purposes of this transaction:

- (a) there are no debt service reserve funds applicable to the Bonds;
- (b) there are no credit enhancements applicable to the Bonds; and
- (c) there are no liquidity providers applicable to the Bonds.

The Board and Corporation have been timely in making required filings under the terms of the Continuing Disclosure Agreement for the past five years.

The Board has adopted procedures to assure timely and complete filings in the future with regard to the Rule in order to provide required financial reports and operating data or notices of material events.

#### TAX EXEMPTION; NOT BANK QUALIFIED

Bond Counsel is of the opinion that:

- (A) The Bonds and the interest payable thereon are exempt from income and ad valorem taxation by the Commonwealth of Kentucky and all of its political subdivisions
- (B) Interest payable on the Bonds is excludable from gross income under the Internal Revenue Code of 1986, as amended (the "Code"). Furthermore, interest on the Bonds will not be treated as a specific item of tax preference, under Section 57(a)(5) of the Code, in computing the alternative minimum tax. The Corporation has covenanted to comply with the applicable provisions of the Code, and such compliance by the corporation is necessary to maintain the federal income tax status described above. No opinion is expressed regarding other federal tax consequences arising with respect to the Bonds.
- (C) The Corporation has NOT designated the Bonds as "qualified tax-exempt obligations" pursuant to Section 265 of the Code.

The Corporation has covenanted to comply with the applicable provisions of the Code, and such compliance by the Corporation is necessary to maintain the federal income tax status described above. No opinion is expressed regarding other federal tax consequences arising with respect to Bonds.

#### COVID-19

The recent outbreak of COVID-19, a respiratory disease caused by a new strain of coronavirus, which was first detected in China and has since spread to other countries, including the United States and the Commonwealth of Kentucky, has been declared a Pandemic by the World Health Organization. The outbreak of the disease has affected travel, commerce and financial markets globally and is widely expected to affect economic growth worldwide. On March 13, 2020, President Donald Trump declared a national emergency to unlock federal funds to help states and local governments fight the pandemic.

While the collection of property taxes, which are a significant source of building fund revenue for the payment of principal and interest due on the bonds (see "LOCAL SUPPORT" herein) may be impacted by the COVID-19 emergency, the District does not expect the impact to be significant unless the economic hardship is long term. In addition, the Commonwealth of Kentucky revenues are also likely to be impacted by a long-term economic hardship caused by declining collections of sales taxes, wage taxes, income taxes, property taxes and other revenue sources. The impact of those declining revenue collections on state education funds (see "STATE SUPPORT" herein) is unknown. Although the potential impact of the virus on the Commonwealth and the Board of Education's future ability to make payments under the Lease cannot be predicted at this time, the continued spread of the outbreak could have a material adverse effect on the Board of Education and ultimately, the Corporation.

On March 24, 2020 the Governor of Kentucky signed Senate Bill 177 which provides relief to Kentucky School Districts in light of the Coronavirus emergency. Among other things, it removes the limits on the number of days that a district can utilize an approved Non-Traditional Instruction program ("NTI"). Senate Bill 177 also authorizes Kentucky Superintendents to use their school year 2018-2019 attendance data on their Superintendent's Annual Attendance Report. The report determines a district's average daily attendance used in calculating Support Education Excellence in Kentucky ("SEEK") funds. On Friday, Dec. 18, 2020, Gov. Andy Beshear issued Executive Order No. 2020-1041 (EO 2020-1041), which outlines requirements and recommendations for the reopening of schools in January 2021. For more information on the Kentucky Department of Education's response to COVID 19, please see their website at https://education.ky.gov/comm/Pages/COVID-19-Updates.aspx.

According to the United States Centers for Disease Control and Prevention, as of June 10, 2021, nearly 64% of the total United States population had received at least one dose of a vaccine, and 42.5% of the population is considered fully vaccinated. For the United States population over the age of 65, the percentages are approximately 86.5% and 75.7%, respectively.

As of April 5, 2021, all Kentuckians age 12 and older are eligible to receive a vaccine. As of June 11, 2021, over two million Kentuckians have been immunized.

#### LITIGATION

There is no litigation presently pending against the Corporation or the District, nor to the knowledge of the officials of the Corporation or the District is there any litigation threatened, which questions or affects the validity of the Bonds or any proceedings or transactions relating to the issue, sale and delivery thereof.

#### APPROVAL OF LEGALITY

Legal matters incident to the authorization and issuance of the Bonds are subject to the approving legal opinion of Dinsmore & Shohl LLP, Covington, Kentucky, Bond Counsel. The form of the approving legal opinion of Bond Counsel will appear on each printed Bond.

#### NO LEGAL OPINION EXPRESSED AS TO CERTAIN MATTERS

Bond Counsel has reviewed the information contained in the Official Statement describing the Bonds and the provisions of the Bond Resolution and related proceedings authorizing the Bonds, but Bond Counsel has not reviewed any of the financial data, computations, tabulations, balance sheets, financial projections, and general information concerning the Corporation or District, and expresses no opinion thereon, assumes no responsibility for same and has not undertaken independently to verify any information contained herein.

#### **BOND RATING**

As noted on the cover page of this Official Statement, Moody's Investors Service has given the Bonds the indicated rating. Such rating reflects only the respective views of such organization. Explanations of the significance of the rating may be obtained from the rating agency. There can be no assurance that such rating will be maintained for any given period of time or will not be revised or withdrawn entirely by the rating agency, if in their judgement circumstances so warrant. Any such downward revision or withdrawal of such rating may have an adverse effect on the market price of the Bonds.

#### FINANCIAL ADVISOR

Prospective bidders are advised that RSA Advisors, LLC ("RSA") has been employed as Financial Advisor in connection with the issuance of the Bonds. RSA's fee for services rendered with respect to the sale of the Bonds is contingent upon the issuance and delivery thereof. Bidders may submit a bid for the purchase of the Bonds at the time of the advertised public sale, either individually or as a member of a syndicate organized to submit a bid for the purchase of the Bonds.

#### APPROVAL OF OFFICIAL STATEMENT

The Corporation has approved and caused this "Official Statement" to be executed and delivered by its President. In making this "Official Statement" the Corporation relied upon information furnished to it by the Board of Education of the Kenton County School District and does not assume any responsibility as to the accuracy or completeness of any of the information in this Official Statement except as to copies of documents denominated "Official Terms and Conditions" and "Bid Form." The financial information supplied by the Board of Education is represented by the Board of Education to be correct. The Corporation deems this preliminary Official Statement to be final for purposes of Securities Exchange Commission Rule 15c2-12(b)(1) as qualified by the cover hereof.

No dealer, broker, salesman, or other person has been authorized by the Corporation, the Kenton County School District Board of Education or the Financial Advisor to give any information or representations, other than those contained in this Official Statement, and if given or made, such information or representations must not be relied upon as having been authorized by any of the foregoing. This Official Statement does not constitute an offer to sell or the solicitation of any person in any jurisdiction in which it is unlawful for such person to make such offer, solicitation or sale. Except when otherwise indicated, the information set forth herein has been obtained

from the Kentucky Department of Education and the Kenton County School District and is believed to be reliable. However, such information is not guaranteed as to accuracy or completeness, and is not to be construed as a representation by the Financial Advisor or by Counsel. The delivery of this Official Statement at any time does not imply that information herein is correct as of any time subsequent to the date hereof.

This Official Statement does not, as of its date, contain any untrue statement of a material fact or omit to state a material fact which should be included herein for the purpose for which the Official Statement is to be used or which is necessary in order to make the statements contained herein, in the light of the circumstances under which they were made, not misleading in any material respect.

<b>By</b> /s/		
•	President	
<b>By</b> /s/		
	Secretary	

# APPENDIX A

Kenton County School District Finance Corporation School Building Revenue Bonds Series 2022

**Demographic and Economic Data** 

#### NORTHERN KENTUCKY

Kenton County was established on January 29, 1840. According to the U.S. Census Bureau, the county has a total area of 164 square miles, of which 160 square miles is land and 4.1 square miles is water. The county is located at the confluence of the Licking River and Ohio River, in the outer Bluegrass area of the Bluegrass region of the state. The elevation in the county ranges from 455 feet (139 m) to 960 feet (293 m) above sea level. Kenton County is in the Northern Kentucky Area.

The Bluegrass region was the most quickly settled part of the state and now is home to about half the state's population. The Northern Kentucky Area, covering a total land area of 559 square miles, is composed of Boone, Campbell, and Kenton Counties; and is ideally situated along and adjacent to the south bank of the Ohio River, immediately south of Cincinnati, Ohio. These three counties are a part of the Cincinnati Metropolitan Statistical Area. Kenton County had an estimated 2019 population of 166,051.

The Northern Kentucky Area forms the northern apex of an industrial triangle anchored by Louisville on the southwest and Lexington on the southeast. Within the triangle are more than one-third of the state's population and nearly one-half of its manufacturing jobs. The interstate highway system places these three metropolitan areas within less than two hours driving from each other.

#### The Economic Framework

Kenton County has a labor force of 88,499 people with an unemployment rate of 3.5%. The total number of people employed in 2019 averaged 73,878. The top 5 jobs by occupation are as follows: office and administrative support - 9,790 (13.25%); production workers - 7,074 (9.58%); sales - 6,858 (9.28%); executive managers and administrators - 6,823 (9.24%); and food preparation/serving - 4,880 (6.61%).

#### **Transportation**

Major highways serving Kenton, Campbell, and Kenton Counties include Interstates 71, 75, 275, and 471; U.S. Highways 42/127, 25, and 27. The Greater Cincinnati-Northern Kentucky International Airport, located in Kenton County, Kentucky, provides commercial airline service. The airport is a major hub for Delta Airlines. The Southern Railway System and CSX Transportation provide main line rail service to the area. Several barge and towing companies provide barge transportation on the Ohio River. The Port of Cincinnati extends 30 miles along both banks of the Ohio River.

#### **Power and Fuel**

Electric power is provided to Kenton, Campbell, and Kenton Counties by Duke Energy Kentucky, E. ON US/KU, East Kentucky Power Cooperative and Owen Electric Cooperative, Inc. Natural gas service is provided to major portions of the three-county area by Duke Energy Kentucky.

#### LABOR MARKET STATISTICS

The Labor Market Area includes Kenton, Campbell, Gallatin, Grant, Kenton and Pendleton counties in Kentucky. The Labor Market Area is supplemented by the Ohio counties of Hamilton, Butler, Clermont and Warren; and Dearborn County in Indiana.

#### **Population**

	<u>2016</u>	<u>2017</u>	<u>2018</u>	<u>2019</u>	<u>2020</u>
Kenton County	164,676	164,410	166,051	166,051	167,039

Source: Kentucky State Data Center, University of Louisville.

# **Population Projections**

	<u>2025</u>	<u>2030</u>	<u>2035</u>
Kenton County	173,041	176,039	178,392

Source: Kentucky Data Center, University of Louisville.

# **EDUCATION**

# **Public Schools**

		Beechwood Independent	Covington Independent	Erlanger-Elsmere <u>Independent</u>	Ludlow <u>Independent</u>
Total Enrollment (2020-21)	13,809	1,404	3,555	2,350	786
Pupil-Teacher Ratio (2020-21)	18 - 1	17 - 1	13 - 1	15 - 1	14 - 1

# **Vocational - Technical Schools**

<u>Institution</u>	<b>Location</b>	Enrollment (2019-2020)
Kenton County Academies of Innovation	Ft. Mitchell, KY	508
Campbell County ATC	Alexandria, KY	382
Boone County ATC	Hebron, KY	215
Carroll County ATC	Carrollton, KY	464
Harrison County ATC	Cynthiana, KY	478
Mason County ATC	Maysville, KY	219

# **Colleges and Universities**

41.18% of the population in Kenton County have an Associate's degree or higher. 90.4% have a high school degree or higher.

Top 5 Universities within 50 miles	Enrollment (Fall 2020)
University of Cincinnati (Main Campus)	28,657
Miami University - Oxford	16,522
Northern Kentucky University	11,507
Xavier University	5,304
Cincinnati State Technical & Community College	6,438

Source: Kentucky Cabinet for Economic Development

# **EXISTING INDUSTRY**

D:	Product	Total
Firm Alexandria	rroduct	Employed
Reis Concrete Products Inc.	Ready-mixed concrete & precast septic tank; hauling	30
Tyson-Hillshire Brands	Little Smokies (cocktails), hot dogs, sliced lunch meat	758
Covington	Entire Smokles (cockums), not dogs, sheed failer meat	736
Analytical Solutions and Providers	Manufactures, services and distributes laboratory equipment for forensic, chemical and petrochemical markets	5
Atkins & Pearce Inc.	Manufacture braided, twisted, plyed, coated yarns such as monofilament, fiberglass, nylons, cottons, etc.	230
Club Chef LLC	Processor of fresh cut produce	525
Corken Steel Products Inc.	Manufacture and distributions of sheet metal for heating, AC and roofing	20
CTS Packaging, LLC	Paperboard converting, paperboard products & boxes	23
DC Morrison Co.	Machine shop: keyseaters, Schaver speed lathe, feedscrews	20
Donna Salyers' Fabulous Furs Inc.	Fur clothing and furnishings	45
ESCO Corp.	Attachments for construction equipment	45
Glier's Meats Inc.	Meat processing & sausage products, Goetta; linked sausages	28
Indy Honeycomb	Welded metallic honeycomb	45
Interplastic Corporation	Polyester resins - used to make windmill blades	59
Iofina Chemical Inc.	Halogen specialty chemicals	42
Monarch Coin & Security Inc.	Parts for coin operated washers/dryers, timers, locks, vending parts, token security rings and meters; coin mechanisms/boxes	9
Packaging Unlimited of Northern Kentucky LLC	Manufacture corrugated cartons, shipping containers, corrugated pallets; contract packaging and display packaging services	61
RA Jones & Co. Inc.	Specialty packaging machinery, equipment & systems	265
Round Paper Packages Inc.	Fiber can, tubes and converted paper products	13
White Castle Distributing LLC	Burger processing & packaging	85
Erlanger		
Alltrista Plastics LLC	Custom injection molding of cutlery and packaging	20
Ancra International LLC	Cargo restraint strapping systems & related hardware and other cargo containment equipment	80
AquiSense Technologies LLC	Manufactures UV-C LED water disinfection and wastewater treatment systems	15
BBS Tech	Small diameter braided products	12
Bob Sumerel Tire Co. Inc.	Tire retreading, service, distribution; headquarters	35
Conduent	Electronic document sorting and consolidation facility, outbound print and mail	222
Dematic Corporation	Conveyor systems - manufacturing, engineering and sales	28
Diversified Structural Composites Inc.	Headquarters, custon manufacturer of pultruded composite products	82
ESTIC America Inc.	Manufacturer of fastening tools for auto assembly lines	11

Flint Group	Printing inks	52
Forge Lumber	Lumber and related materials to both the residential	48
-	and construction market	
Forge Lumber	Roof and floor trusses	30
Graphic Dimensions Inc.	Continuous business forms, snap-a-parts & laser cut sheets	15
J. Charles Crystalworks Inc.	Produce company award and recognition items	35
Jewel-Craft Inc.	Service and manufacture jewelry	200
Kirks Natural LLC	Personal care products - soap (bar & liquid), shampoo, conditioner and deodorant	16
LSI Metal Fabrication	Metal stampings, sheet metal fabrication, powder coating and assembly	50
Meggitt Polymers & Composites	Manufacture composite engine and aerostructure components to support the aerospace industry	277
Meyer Tool Inc.	Precision aircraft parts	150
Newly Weds Foods Inc.	Cracker and bread crumbs, batter mixes and other food products	100
Obara Corporation USA	Resistance welding equipment including robotic welding guns, and electrodes	71
Perfetti Van Melle USA Inc.	Soft candy, confectionary products; headquarters	367
PG LifeLink	Isolated power systems and accessories, line isolation monitors and power colums	27
Post Glover Resistors Inc.	Manufacture electrical power resistors and blowers for industrial, transit, oil & gas, off-highway, railroad and utility applications	105
R/k Belting Specialties, Inc. d/b/a F.N. Sheppard and Company	Manufacture, fabridate, and distribute custom conveyor and transmission belting	53
SpecTape Inc.	Pressure sensitive tape	17
Steinkamp Molding LP	Design and production of industrial molds and tools, rubber and plastic injection molds, plastic blow molds, foam molds	20
Sterling Cut Glass Co. Inc.	Metal, glassware & crystal cutting & engraving	60
Stewart Iron works Co.	Ornamental iron, guard rail, handrail, fences, posts and gates, gazebos, fountains, flagpoles, and site furniture fabrication and installation	28
Total Display Solutions LLC	Re-manufactures LCD panels for computer video displays and television LCD panes	100
Tressa Inc.	Professional hair products	18
United Dairy Farmers	Manufacturer of ice cream; third party refrigerated and frozen warehouse and distribution services	110
US Playing Card Company	Manufacture playing cards, headquarters	300
Western States Envelope and Label	Envelopes	53
Wild Flavors Inc.	Warehouse for flavor manufacturing for food and beverage industry	28
Wild Flavors Inc.	Headquarters, administration, research & development, pilot plants, manufacturing & ADM Global IT Service Center	506
Florence		<i>.</i> _
AO Smith Corp.	Porcelain enamel coatings for appliances, water heaters and boilers, metalurgical coatings, custom engineered glasses, welding consumables	47
Abrapower Inc.	Nail buffers, sanding sponges	29
Advanced Insulation Concepts Inc.	Cooler and freezer insulating panels and doors	20
Alpla Inc.	Manufacture and distribute plastic packaging for the beverage, personal care and home care industry	58

Andritz Separation Inc.	Sale and service of process technology equipment, including centrifuges, filters and dryers, used	14
Angstrom Technologies Inc.	primarily in chemical and pharmaceutical fields Electrical equipment & fluorescent chemicals for scanning compounds, counterfeit detection,	10
Aristech Surfaces LLC	document security process control Continuous cast acrylic sheet, solid surface, and acrylic ABS composite sheet	183
Balluff Inc.	Electronic sensors for industrial automation	180
Beckman Coulter Inc.	Medical diagnostic reagents, reagents for hematology instruments and immunoassay instruments	49
Biologics International Inc.	Yeast extracts for pharmaceutical & cosmetic	5
Bullet Line	industries Screen printing & advertising specialties; injection molding; blow molding; filling and labeling of personal care products and plastic items; handle promotional products for advertising industry	35
Camco Chemical Co. Inc.	Contract blending, packing and warehousing of liquid and powder chemical products	200
Celanese	Plastic materials, regional headquarters, R&D	340
Cincinnati Ventilating Co. Inc.	Sheet metal fabricating	37
Corken Steel Products Company	Manufacture sheet metal for heating, AC and roofing	18
Crane Composites Inc.	Fiberglass reinforced plastic panels	107
Crescent Paper Tube Co.	Custom Slitting; paper tubes, gaskets, paperboard products, cores & caps	40
Dynatec Machine Inc.	Machine shop: CNC & general machining, arc & gas welding, drilling, boring, cutting, honing, lathe & mill work, surface grinding & custom assembling, comminutors for wastewater	15
Eagle Manufacturing Co. LLC	Machined engine components	311
Emerson Thermograhy Inc. dba BCT	Printed materials	13
Emersons Bakery	Baked goods, retail outlet	30
Firestone Building Products Co.	Commercial roof insulation	36
Givaudan Flavors Corp.	Food flavorings	210
Graham Packaging	Plastic bottles	182
HDT Global	Military air conditioning, heaters, decontamination units, trailers & ground support equipment	120
Henkel	Seal porosity in metal castings	45
Hennegan Co.	Offset printing, both sheeted and web, prepress, die cutting, and perfect or stitched bound finishing, and mailing services, digital printing; fulfillment work	232
Hennegan-RR Donnelley	Saddle stitch binding, commercial lithographic, offset & sheet fed printing	102
Indelac Controls Inc.	Electric valve actuators & controls	43
International Mold Steel Inc.	Specialty steel distributor with value added processes	23
Jero Inc.	Stub ends, buttweld pipe fittings, ½' thru 60", stainless steekl, high nickel alloys, aluminum, copper nickel	17
Johnson Controls International, PLC	Plastic battery containers & covers	129
Kellogg Snacks	Cookies	280
Kiswel Inc.	Manufacturing welding filler metal products from mild steel flux cored wire, metal cored wire, stainless FCW, MIG/Tig wire and sells solid wire, stick electrodes	48

Krauss-Maffei Corp.	Reaction process, extruding & injection molding equipment	243
Lingo Manufacturing Co. Inc.	Full-service designer/manufacturer of custom permanent point-of-purchase displays	30
L'Oreal USA	Manufacturer of hair & skin care products	308
Mazak Corporation	Machine tools, general machining & assembly, administration, warehouse, engineering, technology center, North American Headquarters	676
Mubea Inc	Automotive component parts	1,017
Mubea Precision Springs Inc.	Manufacturer of transmission springs and hose	317
Northern KY Machine, Inc.	clamps Machine shop	11
Novolex	Paper bags & administrative work	578
Regal Power Transmission Solutions	Distribution, warehouse and manufacture conveying products	425
Robert Bosch Automotive Steering	Steering gears for car & light truck market	1,200
Ronan Engineering Co.	Manufacturer of measuring equipment, radiation gauges and instruments use to measure density, weight and level	30
Rotek Incorporated	Roller bearings, slewing rings-large diameter	120
Schwan's Global Supply Chain	Frozen pizzas	750
Signode	Plastic strapping, stretch film and application equipment	105
Smyrna Ready Mix	Ready-mixed concrete	65
Southern Graphic Systems	Color separation, packaging artwork production, prepress, image carrier manufacturing	125
SWECO	Manufacture vibratory separation, metal finishing & processing equipment, screens & separators	214
Target Marketing Inc.	Publish foldout & map booklets	40
Welding Alloys USA Inc.	Manufacture flux-cored welding wire for hardfacing and joining stainless steel	47
Hebron		
3M	Compound custom resins & specialty thermoplastic resin pellets Firearms manufacturer	41
Anderson Manufacturing		72
Architectural Products Inc.	Manufacture coping, gravel stop, gutter, downspout, fascia systems, excelling at custom and unusual shapes and finishes	11
Armor USA Inc.	Manufacturing and sales of thermal transfer printing ribbons	85
BOGE Rubber & Plastics USA LLC	Rubber & metal bushings, engine mounts and plastics	25
Bonfiglioli USA	Speed changer, industrial high speed drive & gear manufacturing, USA headquarters	130
BWF America Inc.	Manufactures dust collector bags, liquid filter cloths, spare collector parts and accessories	45
Carl Zeiss Vision Inc.	Warehouse distribution for eyeglass lenses, manufacturing optical lab, customer service	210
Desma USA Inc.	Rubber injection molding machinery sales and service	47
Ellison Surface Technologies	Engineered thermal spray coating and special manufacturing process	105
Fives Machining Systems Inc.	Regional HQ and advanced manufacturing tools for the aerospace, heavy equipment, energy, and general machining markets	350
GE on Wing Support Div.	Aircraft engine maintenance and repair to any location worldwide	50

Hahn Automation Inc.	Full service systems integrator specializing in the automotive, general industry and medical device	86
HBC-radiomatic Inc.	markets Manufacture, distribute and service industrial radio controls	23
Hydra-Tone Chemicals Inc.	Specialty chemicals, detergents, lubricants and water treatments	4
Jackson Tool & Mold LLC	Tool & Mold, CNC machining, large or small machine parts run production	4
LOGOMAT Automation Systems Inc.	Sales, design, manufacturing, assembly and service	34
Lohmann Technologies Corp.	Coating and extensive converting	35
Mauer USA LLC	Manufacture injection molded caps and closures for the US packaging industry	40
Nor-Com Inc.	Communications systems engineering and A/V integrator, digital signage	69
Paul Michels & Sons Inc.	Asphalt paving compounds, land preparation, paving, concrete work, general contractors	65
Pratt Target Container Inc.	Corrugated "point of purchase" displays	57
Skilcraft Aerospace LLC	Precision sheet metal fabrications for the aerospace industry	75
Starrag USA Inc.	Block and precast	14
TeeSpring Inc.	Custom tee shirt manufacturing	115
Tenryu America Inc.	Distribution center with product support service work provided	8
Tente Casters Inc.	Casters for furniture, industrial, health care & food service equipment	117
The Dream Junction Ink	Direct-to-garment printing and fulfillment plant	52
Trivaco	Manufacturers representative and stock distributor of industrial valves	55
Wagstaff Inc.	Casting equipment for the aluminum industry	61
Whitehall Inc.	Manufactures fresh and frozen bread products	180
ZoomEssence Inc.	Applied patented property to products and processing the spray drying industry	25
The CW Zumbiel Company	Paperboard packaging and distribution, headquarters	350
Independence		
Augur Metal Products Inc.	Sheet metal fabricating, air compressor parts, lighting & display shelving	40
Benda-Lutz Corporation	Aluminum, zinc flake, gold-bronze metallic pigments and micas for paints, printing inks, plastics, and powder coatings	40
Blue Grass Metals Inc.	Manufacturer of wire forms & metal stampings	62
Boone County Distilling Co.	Produce bourbon, rye and other whiskey specialties	4
Flottweg Separation Technology Inc.	Assembly, repair and service of liquid-solid separation equipment	67
KRC Machine Tool Services	Remanufacture and service metal cutting machine tools	45
LSI Images	Manufacture lighting, graphics, and board systems for gas stations, convenience stores, fast food restaurants, car dealerships, retail chain stores and other businesses	10
Magni Industries	Chemical preparations: corrosion resistant coatings	35
Richwood		
International Paper	Printing plant provides packaging materials to company facilities	55
Roosevelt Paper Co.	Paper converting and distribution	86

Walton		
ASI Machine Tool	Rebuilt machine tools	21
ATech Training Inc.	Automotive technology training devices	45
Best Sanitizers Inc.	Manufacture and distribute alcohol-based hand and surface sanitizing liquids and soaps	60
Corrosion Resistant Reinforcing	Fabricate stainless rebar	15
DURO Bag	Paper bags	254
Eaton Asphalt Paving Co. Inc.	Asphalt & paving products	35
Ernst Concrete	Ready-mixed concrete and associated services	21
Fuji Autotech USA LLC	Automotive seat components	104
Halperns' Steak & Seafood	High quality portion control beef products; meat cutting & grinding of beef, chicken & seafood	65
Kustom Blending LLC	Blended resins and solutions for graphic arts industry	47
Lyons Magnus East	Pancake syrup & beverage bases	275
MACH III Clutch Inc.	Design/manufacture air actuated friction clutches and brakes, spring actuated friction clutches and brakes, combination air set clutch/spring set brakes and mechanical friction torque limiters	13
Pamarco Global Graphics	Cylinder basis for the printing and converting industries	8
Purestream Inc.	Design/manufacture sewage treatment equipment and wastewater treatment equipment	9
Safran Landing Systems Kentucky	Airplance brake disc manufacturing and refurbishment; airplane wheel and brake manufacturing	317
Sherwood Midwest LLC	Bedding/mattress manufacturing	95
Waltex NKY LLC	Design manufacture and modify automatic welding machines	25
Wired Inc.	Machine shop	5
Zotefoams Inc.	Block foams; plastic foam	60

Source: Kentucky Cabinet for Economic Development (2020).

# **APPENDIX B**

# Kenton County School District Finance Corporation School Building Revenue Bonds Series 2022

**Audited Financial Statement for FY Ending June 30, 2020** 

# **APPENDIX C**

Kenton County School District Finance Corporation School Building Revenue Bonds Series 2022

**Continuing Disclosure Certificate** 

# CONTINUING DISCLOSURE CERTIFICATE

Relating to:

\$50,715,000

# KENTON COUNTY SCHOOL DISTRICT FINANCE CORPORATION SCHOOL BUILDING REVENUE BONDS, SERIES 2022

Dated as of: February 2, 2022

This CONTINUING DISCLOSURE CERTIFICATE (the "Certificate") is executed and delivered as of the 2nd day of February, 2022 by the Board of Education of the Kenton County School District (the "Board") and Kenton County School District Finance Corporation (the "Issuer") in connection with the issuance of its \$50,715,000 Kenton County School District Finance Corporation School Building Revenue Bonds, Series 2022 (the "Obligations"). The Obligations are being issued pursuant to a resolution adopted by the Board of Directors of the Issuer on December 6, 2021 (the "Authorizing Legislation"). The Issuer certifies, covenants and agrees as follows:

#### **Section 1. Purpose of the Certificate.**

This Certificate is being executed and delivered by the Issuer to provide for the disclosure of certain information concerning the Obligations on an on-going basis as set forth herein for the benefit of Holders (as hereinafter defined) in accordance with the provisions of Securities and Exchange Commission Rule 15c2-12, as amended from time to time (the "Rule");

#### Section 2. Definitions; Scope of this Certificate.

All terms capitalized but not otherwise defined herein shall have the meanings assigned to those terms in the Authorizing Legislation and the Obligations. Notwithstanding the foregoing, the term "Disclosure Agent" shall mean the Issuer, or any disclosure agent appointed or engaged by the Issuer; any successor disclosure agent shall automatically succeed to the rights and duties of the Disclosure Agent hereunder, without any amendment hereto. The following capitalized terms shall have the following meanings:

"Annual Financial Information" shall mean a copy of the annual audited financial information prepared for the Board which shall include, if prepared, a balance sheet, a statement of revenue and expenditure and a statement of changes in fund balances. All such financial information shall be prepared using generally accepted accounting principles as applied to governmental units, provided, however, that the Board may change the accounting principles used for preparation of such financial information so long as the Board includes as information provided to the public, a statement to the effect that different accounting principles are being used, stating the reason for such change and how to compare the financial information provided by the differing financial accounting principles. Any or all of the items listed above may be set forth in other documents, including Offering Documents of debt issues of the Board or related public entities, which have been transmitted to the MSRB, or may be included by specific reference to documents available to the public on the MSRB's Internet Website or filed with the SEC. The Board shall clearly identify each such other document so incorporated by reference.

"Beneficial Owner" shall mean any person which has the power, directly or indirectly, to vote or consent with respect to, or to dispose of ownership of, any Obligations (including personal holding Obligations through nominees, depositories or other intermediaries).

"Event" shall mean any of the following events with respect to the Obligations:

- (i) Principal and interest payment delinquencies;
- (ii) Non-payment related defaults, if material:
- (iii) Unscheduled draws on debt service reserves reflecting financial difficulties;
- (iv) Unscheduled draws on credit enhancements reflecting financial difficulties;
- (v) Substitution of credit or liquidity providers, or their failure to perform;
- (vi) Adverse tax opinions, the issuance by the Internal Revenue Service of proposed or final determinations of taxability, Notices of Proposed Issue (IRS Form 5701-TEB) or other material notices or determinations with respect to the tax status of the security, or other material events affecting the tax-exempt status of the security;
- (vii) Modifications to rights of security holders, if material;
- (viii) Bond calls, if material, and tender offers (except for mandatory scheduled redemptions not otherwise contingent upon the occurrence of an event);
- (ix) Defeasances;
- (x) Release, substitution or sale of property securing repayment of the securities, if material;
- (xi) Rating changes;
- (xii) Bankruptcy, insolvency, receivership or similar event of the obligated person (Note: For the purposes of this event, the event is considered to occur when any of the following occur: The

appointment of a receiver, fiscal agent or similar officer for an obligated person in a proceeding under the U.S. Bankruptcy Code or in any other proceeding under state or federal law in which a court or governmental authority has assumed jurisdiction over substantially all of the assets or business of the obligated person, or if such jurisdiction has been assumed by leaving the existing governing body and officials or officers in possession but subject to the supervision and orders of a court or governmental authority, or the entry of an order confirming a plan of reorganization, arrangement or liquidation by a court or governmental authority having supervision or jurisdiction over substantially all of the assets or business of the obligated person);

- (xiii) The consummation of a merger, consolidation, or acquisition involving an obligated person or the sale of all or substantially all of the assets of the obligated person, other than in the ordinary course of business, the entry into a definitive agreement to undertake such an action or the termination of a definitive agreement relating to any such actions, other than pursuant to its terms, if material;
- (xiv) Appointment of a successor or additional trustee or the change of name of a trustee, if material;
- (xv) Incurrence of a Financial Obligation of the Board, the Issuer, or obligated person, if material, or agreement to covenants, events of default, remedies, priority rights, or other similar terms of a Financial Obligation of the Issuer or obligated person, any of which affect security holders, if material; and
- (xvi) Default, event of acceleration, termination event, modification of terms, or other similar events under the terms of a Financial Obligation of the Board, the Issuer, or obligated person, any of which reflect financial difficulties.

The SEC requires the listing of (i) through (xvi) although some of such events may not be applicable to the Obligations.

"Financial Obligation" shall mean (a) a debt obligation, (b) a derivative instrument entered into in connection with, or pledged as security or a source of payment for, an existing or planned debt obligation, or (c) a guarantee of either (a) or (b). The term Financial Obligation shall not include municipal securities as to which a final official statement has been provided to the MSRB consistent with the Rule.

"Holders" shall mean any holder of the Obligations and any Beneficial Owner thereof.

"MSRB" shall mean the Municipal Securities Rulemaking Board.

"Offering Document" shall mean the Official Statement, dated January 12, 2022.

"Operating Data" shall mean an update of the Operating Data contained in the Offering Document under the headings "BOND DEBT SERVICE," "DISTRICT STUDENT POPULATION," "LOCAL SUPPORT," and "SEEK ALLOTMENT".

"Participating Underwriter" shall mean any of the original underwriters of the Obligations required to comply with the Rule in connection with the offering of the Obligations.

"SEC" shall mean the Securities and Exchange Commission.

"State" shall mean the Commonwealth of Kentucky.

#### Section 3. Disclosure of Information.

- (A) <u>Information Provided to the Public</u>. Except to the extent this Certificate is modified or otherwise altered in accordance with Section 4 hereof, the Issuer shall make, or shall cause the Disclosure Agent to make, public the information set forth in subsections (1), (2), and (3) below:
  - (1) <u>Annual Financial Information and Operating Data</u>. Annual Financial Information and Operating Data at least annually not later than 270 days after the end of the fiscal year ending June 30, commencing with the fiscal year ending June 30, 2022, and continuing with each fiscal year thereafter. If the Disclosure Agent is an entity or person other than the Board or the Issuer, then the Board shall provide the Annual

Financial Information to the Disclosure Agent not later than fifteen Business Days prior to the disclosure date referenced above. The Annual Financial Information may be submitted as a single document or as separate documents comprising a package, and may cross-reference other information; provided that the audited financial statements of the Board may be submitted separately from the balance of the Annual Financial Information.

- (2) <u>Events Notices</u>. Notice of the occurrence of an Event, in a timely manner, not in excess of ten business days after the occurrence of the Event.
- (3) <u>Failure to Provide Annual Financial Information or Operating Data</u>. Notice of the failure of Board or the Issuer to provide the Annual Financial Information or Operating Data by the date required herein.

#### (B) <u>Information Provided to Public.</u>

Annual Financial Information and, subject to the timing requirement set forth in subsection (A)(2) of this Section 3, notice of all Event occurrences shall be made public on the same day as notice thereof is given to the Holders of outstanding Obligations, if required pursuant to the Authorizing Legislation or the Obligations, and shall not be made public before the date of such notice.

#### (C) Means of Making Information Public.

- (1) Information shall be deemed to be made public by the Board of the Issuer or the Disclosure Agent under this Certificate if it is transmitted as provided in subsection (C)(2) of this Section 3 by the following means:
  - (a) to the Holders of outstanding Obligations, by first class mail, postage prepaid;
  - (b) to the MSRB, in an electronic format as prescribed by the MSRB, accompanied by identifying information as prescribed by the MSRB; and/or
  - (c) to the SEC, by (i) electronic facsimile transmissions confirmed by first class mail, postage prepaid, or (ii) first class mail, postage prepaid; provided that the Board, the Issuer, or the Disclosure Agent is authorized to transmit information to the SEC by whatever means are mutually acceptable to the Disclosure Agent, the Board, or the Issuer, as applicable, and the SEC.
  - (2) Information shall be transmitted to the following:
    - (a) all information to be provided to the public in accordance with subsection (A) of this Section 3 shall be transmitted to the MSRB;
    - (b) all information described in clause (a) shall be made available to any Holder upon request, but need not be transmitted to the Holders who do not so request.
    - (c) to the extent the Board or the Issuer is obligated to file any Annual Financial Information or Operating Data with the MSRB pursuant to this Agreement, such Annual Financial Information or Operating Data may be set forth in the document or set of documents transmitted to the MSRB, or may be included by specific reference to documents available to the public on the MSRB's Internet Website or filed with the SEC.

With respect to requests for periodic or occurrence information from Holders, the Board, the Issuer, or the Disclosure Agent may require payment by requesting holders of a reasonable charge for duplication and transmission of the information and for the Board, the Issuer's, or the Disclosure Agent's administrative expenses incurred in providing the information.

#### Section 4. Amendment or Modification.

Notwithstanding any other provision of this Certificate, the Issuer may amend this Certificate and any provision of this Certificate may be waived, if such amendment or waiver is supported by an opinion of nationally recognized bond counsel expert in federal securities laws to the effect that such amendment or waiver would not, in and of itself, cause the undertakings herein to violate the Rule if such amendment or waiver had been effective on the date hereof but taking into account any subsequent change in or official interpretation of the Rule as well as any change in circumstance.

#### Section 5. Miscellaneous.

- (A) <u>Termination</u>. The Board and the Issuer's obligations under this Certificate shall terminate when all of the Obligations are or are deemed to be no longer outstanding by reason of redemption or legal defeasance or at maturity.
- (B) Additional Information. Nothing in this Certificate shall be deemed to prevent the Board and the Issuer from disseminating any other information, using the means of dissemination set forth in this Certificate or any other means of communication, or including any other information in any Annual Financial Statement or notice of occurrence of an Event, in addition to that which is required by this Certificate. If the Board or the Issuer chooses to include any information in any Annual Financial Statement or notice of occurrence of an Event in addition to that which is specifically required by this Certificate, the Board or the Issuer, as the case may be, shall have no obligation under this Certificate to update such information or include it in any future Annual Financial Statement or notice of occurrence of an Event.
- (C) <u>Defaults: Remedies</u>. In the event of a failure of the Board, the Issuer, or the Disclosure Agent to comply with any provision of this Certificate any Holder may take such action as may be necessary and appropriate, including seeking an action in mandamus or specific performance to cause the Board, the Issuer, or the Disclosure Agent, as the case may be, to comply with its obligations under this Certificate. A default under this Certificate shall not constitute a default on the Obligations and the sole remedy available in any proceeding to enforce this Certificate shall be an action to compel specific performance.
- (D) <u>Beneficiaries</u>. This Certificate shall inure solely to the benefit of the Board, the Issuer, the Disclosure Agent, the Participating Underwriter and Holders, or beneficial owners thereof, and shall create no rights in any other person or entity.

#### Section 6. Additional Disclosure Obligations.

The Issuer and the Board acknowledge and understand that other state and federal laws, including but not limited to the Securities Act of 1933, the Securities Exchange Act of 1934 and Rule 10b 5 promulgated thereunder, may apply to the Board and the Issuer, and that under some circumstances compliance with this Agreement, without additional disclosures or other action, may not fully discharge all duties and obligations of the Board and the Issuer under such laws.

IN WITNESS WHEREOF, the Issuer and the Board have each caused their duly authorized officers to execute this Certificate, as of the date first written above.

	KENTON COUNTY SCHOOL
	DISTRICT FINANCE CORPORATION, Issuer
	By:
	By: President
Attest:	
Secretary	
Secretary	
	BOARD OF EDUCATION OF KENTON
	COUNTY SCHOOL DISTRICT
	D
	By:Chairperson
Attest:	Chairperson
Attest.	
Secretary	

#### **APPENDIX C**

#### Kenton County School District Finance Corporation School Building Revenue Bonds Series 2022

Official Terms and Conditions of Bond Sale

Financial Statements, Supplementary Information and Reports Required by the Single Audit Act

2020

#### **Kenton County School District**

June 30, 2020



#### KENTON COUNTY SCHOOL DISTRICT FINANCIAL STATEMENTS TABLE OF CONTENTS June 30, 2020

Independent Auditors' Report	1
Management's Discussion and Analysis (Unaudited)	4
District-Wide Financial Statements	
Statement of Net Position	13
Statement of Activities	14
Basic Financial Statements	
Fund Financial Statements	
Balance Sheet – Governmental Funds	15
Reconciliation of Total Governmental Fund Balances to Net Position of Governmental Activities	16
Statement of Revenues, Expenditures and Changes in Fund Balances – Governmental Funds	17
Reconciliation of the Statement of Revenues, Expenditures and Changes in Fund Balances of Governmental Funds to the Statement of Activities	19
Statement of Net Position – Proprietary Fund	20
Statement of Revenues, Expenses and Changes in Fund Net Position – Proprietary Fund	21
Statement of Cash Flows – Proprietary Fund	22
Statement of Fiduciary Net Position	23
Notes to Financial Statements	24
Required Supplementary Information	
Statement of Revenues, Expenditures and Changes in Fund Balance, Budget to Actual – General Fund	59
Statement of Revenues, Expenditures and Changes in Fund Balance, Budget to Actual – Special Revenue Fund	60
Schedule of the District's Proportionate Share of the Net Pension Liability – Teachers Retirement System	61
Schedule of District Contributions – Teachers' Retirement System	62
Schedule of District's Proportionate Share of Net OPEB Liability – Teachers Retirement System – Medical Insurance Fund	63

#### KENTON COUNTY SCHOOL DISTRICT FINANCIAL STATEMENTS TABLE OF CONTENTS June 30, 2020

	Schedule of District OPEB Contributions – Teachers Retirement System - Medical Insurance Fund	64
	Notes to Required Supplementary Information - Teachers Retirement System	65
	Schedule of the District's Proportionate Share of the Net Pension Liability – County Employees Retirement System Non-Hazardous	66
	Schedule of District Contributions – County Employees Retirement System Non-Hazardous	67
	Schedule of the District's Proportionate Share of the Net OPEB Liability – County Employees Retirement System Non-Hazardous	68
	Schedule of the District OPEB Contributions – County Employees Retirement System Non-Hazardous	69
	Notes to Required Supplementary Information - County Employees Retirement System	70
Ot	her Supplementary Information	
	Combining Statement of Fiduciary Net Position	71
	Combining Statement of Revenues, Expenditures and Changes in Due To Student Groups – Activity Funds	74
	Statement of Revenues, Expenditures and Changes in Fund Balance and Due To Student Groups – Dixie Heights High School	77
	Statement of Revenues, Expenditures and Changes in Fund Balance and Due To Student Groups – Scott High School	78
	Statement of Revenues, Expenditures and Changes in Fund Balance and Due To Student Groups – Simon Kenton High School	79
	Schedule of Expenditures of Federal Awards	80
	Notes to Schedule of Expenditures and Federal Awards	82
Re	ports Required by the Single Audit Act	
	Independent Auditors' Report on Internal Control over Financial Reporting and on Compliance and Other Matters Based on an Audit of Financial Statements Performed in Accordance with Government Auditing Standards	83
	Independent Auditors' Report on Compliance for Each Major Program and on Internal Control Over Compliance Required by the Uniform Guidance	85
	Schedule of Findings and Questioned Costs	87
	Schedule of Prior Audit Findings	89

#### **Independent Auditors' Report**

Members of the Board Kenton County School District Fort Wright, Kentucky

#### **Report on the Financial Statements**

We have audited the accompanying financial statements of the governmental activities, the business-type activities, each major fund, and the aggregate remaining fund information of the Kenton County School District (the "District") as of and for the year ended June 30, 2020 and the related notes to financial statements, which collectively comprise the District's basic financial statements as listed in the accompanying table of contents.

#### Management's Responsibility for the Financial Statements

Management is responsible for the preparation and fair presentation of these financial statements in accordance with accounting principles generally accepted in the United States of America; this includes the design, implementation, and maintenance of internal control relevant to the preparation and fair presentation of financial statements that are free from material misstatement, whether due to fraud or error.

#### **Auditors' Responsibility**

Our responsibility is to express opinions on these financial statements based on our audit. We conducted our audit in accordance with auditing standards generally accepted in the United States of America and the standards applicable to financial audits contained in *Government Auditing Standards*, issued by the Comptroller General of the United States; and the *Kentucky Public School Districts' Audit Contract and Requirements* prescribed by the Kentucky State Committee for School District Audits. Those standards require that we plan and perform the audit to obtain reasonable assurance about whether the financial statements are free of material misstatement.

An audit involves performing procedures to obtain audit evidence about the amounts and disclosures in the financial statements. The procedures selected depend on the auditors' judgment, including the assessment of the risks of material misstatement of the financial statements, whether due to fraud or error. In making those risk assessments, the auditors consider internal control relevant to the District's preparation and fair presentation of the financial statements in order to design audit procedures that are appropriate in the circumstances, but not for the purpose of expressing an opinion on the effectiveness of the District's internal control. Accordingly, we express no such opinion. An audit also includes evaluating the appropriateness of accounting policies used and the reasonableness of significant accounting estimates made by management, as well as evaluating the overall presentation of the financial statements.

We believe that the audit evidence we have obtained is sufficient and appropriate to provide a basis for our audit opinions.

#### **Opinions**

In our opinion, the financial statements referred to above present fairly, in all material respects, the respective financial position of the governmental activities, the business-type activities, each major fund, and the aggregate remaining fund information of the District as of June 30, 2020, and the respective changes in financial position and cash flows of its proprietary funds for the year then ended in accordance with accounting principles generally accepted in the United States of America.

#### **Other Matters**

#### Required Supplementary Information

Accounting principles generally accepted in the United States of America require that the Management's Discussion and Analysis (Unaudited) on pages 4 through 12 and the budgetary comparison information on pages 59 through 60 and the pension and other post-employment benefits liability and contributions information on pages 61 through 70 be presented to supplement the basic financial statements. Such information, although not a part of the basic financial statements, is required by the Governmental Accounting Standards Board, who considers it to be an essential part of financial reporting for placing the basic financial statements in an appropriate operational, economic, or historical context. We have applied certain limited procedures to the required supplementary information in accordance with auditing standards generally accepted in the United States of America, which consisted of inquires of management about the methods of preparing the information and comparing the information for consistency with management's responses to our inquiries, the basic financial statements, and other knowledge we obtained during our audit of the basic financial statements. We do not express an opinion or provide any assurance on the information because the limited procedures do not provide us with sufficient evidence to express an opinion or to provide any assurance.

#### Other Information

Our audit was conducted for the purpose of forming opinions on the financial statements that collectively comprise the District's basic financial statements. The activity funds financial information on pages 71 through 79 are presented for purposes of additional analysis and are not a required part of the basic financial statements. The Schedule of Expenditures of Federal Awards is presented for the purpose of additional analysis as required by Title 2 U.S. Code of Federal Regulations Part 200, Uniform Administrative Requirements, Cost Principles, and Audit Requirements for Federal Awards, and is also not a required part of the basic financial statements.

The other supplementary information and the schedule of expenditures of federal awards are the responsibility of management and were derived from and relate directly to the underlying accounting and other records used to prepare the basic financial statements. Such information has been subjected to the auditing procedures applied in the audit of the basic financial statements and certain additional procedures, including comparing and reconciling such information directly to the underlying accounting and other records used to prepare the basic financial statements or to the basic financial statements themselves, and other additional procedures in accordance with auditing standards generally accepted in the United States of America. In our opinion, the other supplementary information and the schedule of expenditures of federal awards are fairly stated, in all material respects, in relation to the basic financial statements as a whole.

#### Other Reporting Required by Government Auditing Standards

Strothman and Company

In accordance with *Government Auditing Standards*, we have also issued our report dated November 13, 2020, on our consideration of the District's internal control over financial reporting and on our tests of its compliance with certain provisions of laws, regulations, contracts, and grant agreements and other matters. The purpose of that report is to describe the scope of our testing of internal control over financial reporting and compliance and the results of that testing, and not to provide an opinion on internal control over financial reporting or on compliance. That report is an integral part of an audit performed in accordance with *Government Auditing Standards* in considering the District's internal control over financial reporting and compliance.

Louisville, Kentucky November 13, 2020



As management of the Kenton County Board of Education ("Board"), the governing body for the Kenton County School District ("District"), we offer readers of the District's financial statements this narrative overview and analysis of the financial activities of the District for the fiscal year ended June 30, 2020. We encourage readers to consider the information presented here in conjunction with additional information found within the body of the audit report.

#### FINANCIAL HIGHLIGHTS

- ➤ Kenton County Schools served 14,621 enrolled students during the 2019-20 fiscal year through 19 schools including 3 high schools, a technology academy, 4 middle schools and 11 elementary schools. More than half of the District's schools are operating at their student capacity.
- District facility activity during 2020 included continued progress on addition/renovation to the Scott High School building and grounds, and completion of building renovations at Ft. Wright and Hinsdale Elementary schools.
- In May 2020, the District issued Revenue Bonds with a par amount of \$12.85 million funding the district-wide school safety & security enhancement project and purchased property on the Edgewood campus. The debt will be serviced by debt service funds as well as KY School Facilities Construction funds.
- ➤ The Board approved a Lease & Security Agreement with the Kentucky Interlocal School Transportation Association ("KISTA") resulting in the issuance of \$1.3 million in bonds to finance the purchase of 10 school buses.
- Instruction at the new Ignite Institute began in August 2019 through a collaborative effort and Memorandum of Agreement with the Boone County Board of Education. The program is a partnership designed to inspire STEAM learning and elevate educational opportunities for all students in the Northern Kentucky region. Academy programs include Bio-Medical/Health Sciences, Engineering, Construction Technology, IT/Computer Science, Logistics, Design, and Education.
- Net Position decreased \$887,883 reflecting decreased food service business revenue, scheduled reduction in debt, and changes in pension and post-employment benefit accounts during 2020.
- ➤ Total Revenues were \$168 million for the year. General revenues accounted for \$151 million, 90 percent of the total, while program specific revenues, in the form of charges for services and sales, grants, and contributions, accounted for \$17.4 million or 10 percent of total revenues. The District incurred \$169.3 million in total expenses.
- ➤ Governmental Fund Revenues were \$162.9 million with \$131.7 million accounted for in the General Fund. Local tax revenues increased to \$67.2 million while state SEEK revenues decreased from \$45.7 to \$43.2 million. Federal and state grant program revenues remained stable in amounts comparable to 2019.
- Governmental Fund Expenditures totaled \$172 million during 2020 with General Fund expenses comprising \$130.4 million of that total. Personnel costs increase each year as salary schedules reflecting a 1% increase in addition to experience raises. Both Instruction and Student Support expense increased with the addition of career academy staff, health services staff and student support programs. Several facility maintenance projects are also reflected in annual fund expenses.
- ➤ The General Fund ended the year with a reserve balance of \$18.9 million which represents 15% of the nonconstruction budget for the year. \$4.5 million of the Total Fund Balance is either restricted or committed to capital/construction projects or operating obligations. The Unassigned Fund Balance at the end of the year is \$14.4 million.

Kenton County School District Management's Discussion and Analysis--Continued Fiscal Year Ended June 30, 2020 Unaudited (Continued)

#### **OVERVIEW OF FINANCIAL STATEMENTS**

This discussion and analysis is intended to serve as an introduction to the District's basic financial statements. The District's basic financial statements are comprised of three components: 1) government-wide financial statements, 2) fund financial statements and 3) notes to financial statements. This report also contains other supplementary information in addition to the basic financial statements themselves.

#### **District-wide Financial Statements**

The district-wide financial statements are designed to provide readers with a broad overview of the District's finances, in a manner similar to a private-sector business. This financial perspective is provided via the Statement of Net position and the Statement of Activities.

The Statement of Net Position presents information on all of the District's assets and liabilities, with the difference between the two reported as net position. Net Position is one indication of financial health and position to support future operations. Over time, increases or decreases in net position may serve as a useful indicator of whether the financial position of the District is improving or deteriorating. Other non-financial factors, such as changes in the District's property tax base and the condition of school facilities, also contribute to evaluating the District's overall financial position.

The Statement of Activities presents information showing how the District's net position changed during the most recent fiscal year. All changes in net position are reported as soon as the underlying event giving rise to the change occurs, regardless of the timing of related cash flows. Thus, the revenues and expenses reported in this statement for some items will result in cash flows in future fiscal periods.

The district-wide financial statements are divided into two categories, governmental activities and business-type activities. Governmental activities include functions of the District that are principally supported by property taxes and intergovernmental revenues and include instruction, support services, operation and maintenance of plant, student transportation and operation of non-instructional services. Fixed assets and related debt is also supported by taxes and intergovernmental revenues. Business-type activities are those that charge a fee to assist in covering the cost of the service. Food Service is the only business—type activity reported in these financial statements. The district-wide financial statements can be found on pages 13 and 14 of this report.

#### **Fund Financial Statements**

A fund is a grouping of related accounts that is used to maintain control over resources that have been segregated for specific activities or objectives. Kentucky public school districts utilize a state mandated uniform system and chart of accounts with all financial transactions processed by the MUNIS administrative software. All funds of the District can be divided into three categories: governmental funds, proprietary funds and fiduciary funds. Proprietary funds, also known as business-type activities in the government-wide reports, include the district's food service operations. Fiduciary funds are trust funds established by benefactors to aid in student education, welfare, and teacher support. School activity funds maintained at each school are reflected as Fiduciary funds in this report. All other activities of the District are included in the governmental funds. The basic governmental fund financial statements can be found on pages 15 through 19 and the proprietary funds financial statement on pages 20 through 23 of this report.

#### **Notes to Financial Statements**

The notes provide additional information essential to a full understanding of the data provided in the district-wide and fund financial statements. The notes to financial statements can be found on pages 24 through 58 of this report.

#### **DISTRICT-WIDE FINANCIAL ANALYSIS**

#### **Statement of Net Position**

The perspective of the Statement of Net Position is of the District as a whole. Table 1 provides a summary of the District's net position as of June 30, 2020 and 2019.

Table 1
Kenton County School District
Net Position
June 30, 2020 and 2019

	Govern	nmental	Business	s-Type		
	Acti	vities	Activi	ties	To	tal
	2020	2019	2020	2019	2020	2019
<u>Assets</u>						
Current Assets	\$ 29,530,130	\$ 23,361,788	\$ 1,348,825	\$ 2,021,083	\$ 30,878,955	\$ 25,382,871
Noncurrent Assets	239,657,690	239,287,171	668,977	681,665	240,326,667	239,968,836
Total Assets	269,187,820	262,648,959	2,017,802	2,702,748	271,205,622	265,351,707
Deferred Outflows of Resources						
Bond Refunding Savings	4,361,298	5,341,880			4,361,298	5,341,880
Pension & OPEB Contributions	19,625,177	16,614,218	1,864,385	1,639,980	21,489,562	18,254,198
Total Deferred Outflows	23,986,475	21,956,098	1,864,385	1,639,980	25,850,860	23,596,078
Total Assets and						
Deferred Outflows of Resources	\$ 293,174,295	\$ 284,605,057	\$ 3,882,187	\$ 4,342,728	\$ 297,056,482	\$ 288,947,785
Liabilities						
Current Liabilities	\$ 21,591,366	\$ 20,324,419	\$ 148,414	\$ 160,141	\$ 21,739,780	\$ 20,484,560
Noncurrent Liabilities	254,108,836	253,464,323	7,184,810	6,193,838	261,293,646	259,658,161
Total Liabilities	\$ 275,700,202	\$ 273,788,742	\$ 7,333,224	\$ 6,353,979	\$ 283,033,426	\$ 280,142,721
Deferred Inflows of Resources	_					
Pension & OPEB Contributions	\$ 13,910,965	\$ 7,922,594	\$ 725,900	\$ 608,395	\$ 14,636,865	\$ 8,530,989
Net Position Invested in Capital Assets,						
Net of Related Debt	\$ 61,155,670	\$ 59,564,071	\$ 668,977	\$ 681,665	\$ 61,824,647	\$ 60,245,736
Nonspendable - inventories	134,354	157,412			134,354	157,412
Restricted	5,510,768	1,339,374	(4,845,914)	(3,301,311)	664,854	(1,961,937)
Unrestricted	(63,237,664)	(58,167,136)			(63,237,664)	(58,167,136)
Total Net Position	\$ 3,563,128	\$ 2,893,721	\$ (4,176,937)	\$ (2,619,646)	\$ (613,809)	\$ 274,075
Total Liabilities and Net						
Position	\$ 293,174,295	\$ 284,605,057	\$ 3,882,187	\$ 4,342,728	\$ 297,056,482	\$ 288,947,785

Kenton County School District Management's Discussion and Analysis--Continued Fiscal Year Ended June 30, 2020 Unaudited (Continued)

Due to state pension plan and other post-employment benefits ("OPEB") liabilities reflected on the District's balance sheet, Net Position may not be the best indicator of a government's financial position. In the case of the District, liabilities plus deferred inflow of resources exceeded assets plus deferred outflows by \$613,808 as of June 30, 2020. Unrestricted Net Position is (\$63,237,664) which includes the recognition of the district's proportionate share of the pension and OPEB liabilities at year end. Without the effect of the pension and OPEB net liabilities, unrestricted net position would be approximately \$26.3 million.

The pension and OPEB liabilities are related to the state pension funds which are legislated and controlled by the state of KY and at this time are not fully funded. Fully funding the state's pension and benefit plans is a recurring agenda item for the KY legislature. Future remedies may include changes to benefit calculations, employee and/or employer contribution rates and investment strategies. The district has always paid its entire employer contribution based on the rates enacted by each pension body.

#### **Capital Assets**

The largest portion of the District's net position resides in its investment in capital assets (e.g. land and improvements, buildings and improvements, vehicles, furniture and equipment and construction in progress); less any related outstanding debt used to acquire those assets. The District uses these capital assets to provide services to its students; consequently, these assets are not available for future spending. Although the District's investment in its capital assets is reported net of related debt, it should be noted that the resources needed to repay this debt must be provided from other sources, since the capital assets themselves cannot be used to liquidate these liabilities.

Renovation of Ft. Wright Elementary school was completed in time for the opening of the 2020 school year. The construction of a new office suite and secure vestibule designed entrance is also complete at Hinsdale Elementary.

The renovation process continues at Scott High School which is the facility identified in the district facility plan with the greatest needs. Phase IV construction began in May 2018 and continued during the fiscal year. This phase of construction involves the renovation of the former science classrooms on the second floor into English and social study classrooms. The first floor renovations involve the construction of a new band and choral room, new special education suite, a multiple purpose classroom, and an exterior courtyard.

The Board of Education revised the original construction application that was established for security and safety upgrades at all school locations. The latest cost estimate for this project is \$12.2 million. This project involves the construction of a new secure vestibule entrance at Ryland Elementary and River Ridge Elementary schools. The work also involves upgrades to all existing secure vestibule designs now in place at all other school locations. The upgrades to all existing secure entrance designs will reflect the latest technology in school security. \$12.2 million of new bonds were issued in May 2020 to fund this project.

In May, 2020 the Board authorized the purchase of property on Turkeyfoot Road in Edgewood, Kentucky. The property is adjacent to the Edgewood campus property and will be used to expand the bus and car access routes for Caywood Elementary and Turkeyfoot Middle schools. \$595,000 of the May 2020 bond sale is to finance this property purchase.

Ten new buses were purchased through the Kentucky Intermodal School Transportation System bond program. The order included ten 84 passenger buses to replace buses that were over ten years old. Approved by the Board in November 2019, the new buses were delivered in June, 2020 and all are reflected in the Capital Assets Schedule as of June 30, 2020.

Kenton County School District Management's Discussion and Analysis--Continued Fiscal Year Ended June 30, 2020 Unaudited (Continued)

#### Debt

At June 30, 2020, the District had \$169.5 million in outstanding bonds. The bonds are being paid from the Debt Service Fund. A portion of this debt, \$23.1 million is serviced by the Kentucky School Facility Construction Commission. See Note E – Bonded Debt in the Notes to Financial Statements.

Participation in the KISTA bus lease/purchase program was approved by the Board and bonds were issued in March 2020 for the purchase of ten new buses for the District fleet. The total amount of bonds issued was \$1,291,046. The entire lease/bond debt of \$1,429,524 is reflected in liabilities at June 30, 2020 and will be serviced by the General Fund.

#### **Statement of Activities (Changes In Net Position)**

The Statement of Activities reflects the cost of program services and the charges for services and sales, grants, and contributions offsetting those services. Table 2 presents a summary of revenue and expense for the fiscal years ended June 30, 2020 and 2019.

#### **GOVERNMENTAL ACTIVITY**

Governmental Revenues were slightly higher than 2019 with increases in General Revenue property tax revenue while other local revenues and capital contributions were lower in 2020. On March 13, 2020, KY Governor Andy Beshear mandated closure of the public schools to in-person instruction and community group use in response to the Coronavirus Disease ("COVID-19") national health emergency. While instruction continued via on-line methods through the end of the school year, other revenue activities such as building and school bus rentals ceased for approximately 10 weeks.

Total expenses reflected an increase of \$4.6 million in 2020. On-behalf expenditures paid by the state increased \$1.6 million in addition to increased salary and pension expense for staff, interest expense and facility maintenance cost. The 2020 fiscal year ended by adding \$669,408 to net position from current year activities.

#### **BUSINESS-TYPE ACTIVITY**

The only business-type activity of the District is the food service operation. This program experienced revenues of \$5.6 million and expenditures of \$7.1 million during fiscal year 2020. Due to closure of in-person instruction at the schools, breakfast and lunch sale revenue decreased significantly for ten weeks at the end of the school year. Charges for services decreased by \$514 thousand during this period. The USDA authorized meal reimbursement under the summer feeding program for all meals served during this period, but many families did not participate due to transportation and access barriers. The District continued operation of the food service program to serve as many students as possible. The 2020 fiscal year ended by using \$1.6 million of its net position during the current year.

The Food Service Program continues to offer students excellent nutrition through a variety of breakfast and lunch meal choices. Meals are prepared and served each school day and several weeks during summer instructional programs.

The food service operation is self-operating and funded without assistance from the General Fund. The business activity receives no support from tax revenues.

In accordance with Implementation of Government Accounting Standards Board Statement No. 68, Accounting and Reporting for Pensions, and Government Accounting Standards Board Statement No. 75, Accounting and Reporting for Postemployment Benefits Other than OPEBs, food service financial results include provisions for deferred outflows and inflows related to both the state net pension and postemployment benefits other than OPEBs liabilities.

Table 2
Kenton County School District
Changes In Net Position
June 30, 2020 and 2019

		nmental vities		ss-Type vities	To	tal
	2020	2019	2020	2019	2020	2019
Revenues: Program Revenues:						
Operating grants and contributions Capital grants and	\$ 6,089,488	\$ 6,083,149	\$ 3,806,478	\$ 4,018,001	\$ 9,895,966	\$ 10,101,150
contributions	5,431,190	5,932,876	206,092	361,773	5,637,282	6,294,649
Charges for services	826,210	1,092,707	1,110,217	1,624,950	1,936,427	2,717,657
Total Program Revenues	12,346,888	13,108,732	5,122,787	6,004,724	17,469,675	19,113,456
General Revenues:						
Taxes	67,293,446	64,504,319			67,293,446	64,504,319
Grants and entitlements	81,281,694	81,724,772	431,157	420,564	81,712,851	82,145,336
Earnings on investments	482,177	898,137	18,870	34,160	501,047	932,297
Miscellaneous	1,500,819	1,766,094		3,184	1,500,819	1,769,278
Total General Revenues	150,558,136	148,893,322	450,027	457,908	151,008,163	149,351,230
Total Revenues	162,905,024	162,002,054	5,572,814	6,462,632	168,477,838	168,464,686
Expenses:						
Instructional	91,165,809	88,047,966			91,165,809	88,047,966
Student Support	9,606,138	9,503,918			9,606,138	9,503,918
Instructional Support	5,176,143	4,987,902			5,176,143	4,987,902
District Administration	2,185,214	2,172,533			2,185,214	2,172,533
School Administration	10,745,461	9,973,669			10,745,461	9,973,669
Business Support	3,204,091	2,854,804			3,204,091	2,854,804
Plant Operations	20,619,803	19,992,786			20,619,803	19,992,786
Student transportation	12,623,613	12,869,360			12,623,613	12,869,360
Community Support	1,039,341	1,062,090			1,039,341	1,062,090
Interest - Long term debt	5,870,004	6,162,081			5,870,004	6,162,081
Food Service Operations Other			7,130,105	6,868,359	7,130,105	6,868,359
Total Expenses	162,235,617	157,627,109	7,130,105	6,868,359	169,365,722	164,495,468
Change in Net Position	\$ 669,407	\$ 4,374,945	\$ (1,557,291)	\$ (405,727)	\$ (887,884)	\$ 3,969,218

#### **THE DISTRICT'S FUNDS**

The District's governmental funds are accounted for using the modified accrual basis of accounting. Fund financial statements are included on pages 15-23. The District accounts include eight different funds with the General Fund reflecting the most activity. Total governmental fund revenues, including on-behalf payments, were \$162.9 million with expenditures of \$172 million. Table 3 reflects the 2020 and 2019 fund revenues by type. Chart 1 reflects the percentage for each collected revenue type.

Table 3
Kenton County School District
Revenues
June 30, 2020 and June 30, 2019

	Govern	me	ntal	Busine	ss-	Туре				
	Activ	itie	s	 Activ	vitie	es		To	tal	
	2020		2019	2020		2019		2020		2019
Local Sources:						<u>.</u>				
Property Taxes	\$ 56,192,287	\$	53,233,338				\$	56,192,287	\$	53,233,338
Motor Vehicle Taxes	5,359,877		5,539,244					5,359,877		5,539,244
Utility Taxes	5,741,282		5,731,737					5,741,282		5,731,737
Other Local Revenues	1,885,325		2,203,863	\$ 52,828	\$	53,265		1,938,153		2,257,128
State Sources:										
SEEK Program	43,195,049		45,734,686					43,195,049		45,734,686
State Grants	8,734,280		8,889,241	75,820		56,509		8,810,100		8,945,750
Federal Revenues	6,288,085		6,354,606	3,936,750		3,967,266		10,224,835		10,321,872
Lunchroom Sales				1,057,389		1,574,869		1,057,389		1,574,869
Other Revenues	1,062,002		1,281,618	 18,870		390,160	_	1,080,872		1,671,778
Collected Revenue	128,458,187		128,968,333	5,141,657		6,042,069		133,599,844		135,010,402
State On-Behalf	34,446,837		32,846,750	 431,157		420,564		34,877,994		33,267,314
Total Revenue	\$ 162,905,024	\$	161,815,083	\$ 5,572,814	\$	6,462,633	9	168,477,838	\$	168,277,716

Chart 1 2020 Collected Fund Revenues



Kenton County School District Management's Discussion and Analysis--Continued Fiscal Year Ended June 30, 2020 Unaudited (Continued)

General Fund revenues remained steady at \$131.7 million. A local property tax rate increase in 2020 and higher motor vehicle tax collections added \$2.4 million revenue in 2020 while KY SEEK revenue decreased \$2.5 million in 2020. The District's property tax base remains strong and increased by \$352 million providing a stable source of operating revenue. Two major tax revenues (real estate and utilities) experienced increased collections during 2020. As mentioned earlier, other local revenue items such as transportation and building rentals decreased during the health emergency shutdown.

General Fund 2020 expenditures totaled \$130.4 million, a decrease of \$1.3 million from 2019 primarily due to lower utility and diesel fuel costs. Lease and debt payments were higher in 2020 and will continue to rise with energy project bond obligations and new bus lease purchases. The 2020 salary schedules included a 1% increase for each position as well as the experience step increase of approximately 1.3%. Salary and benefits costs represent approximately 85% of the General Fund expenditures each year. The District is committed to hiring and retaining the most qualified personnel. The current compensation schedule is competitive with other Northern Kentucky districts as well as Ohio and Indiana. This has helped attract highly qualified applicants and retain staff who have been trained by the District.

The General Fund ended the year with a fund balance at June 30, 2020 of \$18.9 million. The General Fund receives approximately 97% of annual cash revenue from local taxes and state SEEK revenue which can vary with the local economic environment and state budget issues. The fund balance will be critical in maintaining instructional programs and facilities as state funding priorities could shift given the current state pension funding deficiencies.

The Construction Fund balance is \$6.9 million reflecting the recent bond issue and continued projects during the year. The district has promptly responded to the school safety objectives in Senate Bill 1 during the 2018 general session through the current building renovation projects and safety programs/procedures implemented in all schools.

#### **GENERAL FUND BUDGETING HIGHLIGHTS**

The District's budget is prepared according to Kentucky law and is based on accounting for certain transactions on a basis of cash receipts, disbursements and encumbrances.

The most significant budgeted fund is the General Fund. By law this fund budget must include a minimum 2% contingency. The Board adopted a working budget for 2020 with \$10.0 million in contingency (9.1%). The 2020 General Fund budget is included in the Supplementary Information section of this report. It should be noted that state on-behalf revenues and expenditures of \$33.5 million are not budgeted but are included in the actual results column of the report.

For the General Fund, total budgeted revenues and other financing sources were \$98.6 million and actual revenues, excluding on-behalf payments were \$99.3 million. General Fund budgeted expenditures, excluding contingency, were \$100.6 million while actual expenditures, excluding on-behalf totaled \$99.8 million. The favorable variances in actual revenue and expenditures resulted in a \$18.9 million fund balance at the end of the year versus a budgeted ending fund balance of \$13.4 million.

#### **On-Behalf Payments**

The District recorded on-behalf payments in the General Fund in 2020 totaling \$33.5 million and \$909 thousand in the District Academy Fund as required by KDE. On-behalf payments represent amounts paid on behalf of the Kenton County School District by the Commonwealth of Kentucky for employee health insurance, Teachers' Retirement, post-employment benefits and technology services. These revenues and expenditures are not budgeted but are required to be reflected in the annual financial fund reports as a revenue and expenditure. As a result, it should be noted that large variances between budgeted and actual amounts for the General Fund are the result of this inconsistency.

Kenton County School District
Management's Discussion and Analysis--Continued
Fiscal Year Ended June 30, 2020
Unaudited (Continued)

#### **CURRENT ISSUES**

The COVID-19 national health emergency continues as the largest issue facing school districts throughout the country. The District started the 2021 school year providing all instruction via virtual methods and has transitioned to a hybrid model of in-person and virtual instruction. The goal is to provide in-person instruction in all schools to all students/parents interested in that option. Regional, local, and school virus infection rates will be monitored and drive decisions concerning in-person learning for the 2021 school year. Funding from FEMA and the CARES Act are expected to cover most increased costs related to virtual and in-person staffing and instruction. The food service program continues to be impacted financially during the pandemic. The USDA has authorized meal reimbursement under the summer feeding program for all meals served through the end of the 2021 school year which will help recover some of the lost revenue from daily student lunch sales. Meals are prepared and provided for all students each day regardless of student attendance at school. CARES Act resources can be used to support student meal operations as well.

Local taxes provide approximately 44% of annual fund revenue and are critical to the General Fund. Both property and motor vehicle assessed values experienced an increase for the 2020 tax year. The real estate market and business/industry activity in the County remain critical factors in sustaining local tax revenue. The District is relying more each year on local property tax revenue to fund operations and new initiatives that are critical in the current educational environment.

SEEK revenues account for another 34% of fund revenue at \$4,100 per student, same as last year. 2019 saw the first significant per pupil funding increase in 15 years. However, the General Assembly reduced direct financial support for preschool, teacher professional development and instructional resources in 2019 and future years. Rising property values will add to local revenue streams but continue to reduce the state SEEK contribution.

State operating grants provide funding for specialized instructional and safety programs. These include Extended School Services, Preschool, Safe Schools, Read To Achieve, Family Resource Centers, and Ky Education Technology programs. The Ky Department of Education has identified some of these programs for 2021 state budget cuts due to low state revenue projections. Federal Title I and IDEA remain steady resources to supplement instruction for special student populations and schools.

The financial position of the state's pension plans continues to affect the District's financial obligations. Both the Teachers' Retirement and County Employees Retirement Systems are underfunded at this time. The General Assembly continues to struggle with a long-term solution but does fund the current year at maximum amounts permitted by legislation. Future developments to address the underfunding may involve increased pension contribution rates for employees and/or employers as well as changes to state funding. The risk of losing experienced staff members due to retirement continues. The District has always paid its required contribution as determined by the plans. In accordance with the requirements of Governmental Accounting Standards Board Statements 68 and 75, the District has recorded its proportionate share of certain financial aspects of the pension plans in which its employees participate.

#### **CONTACTING THE DISTRICT'S FINANCIAL MANAGEMENT**

This financial report is designed to provide our citizens, taxpayers, investors and creditors with a general overview of the District's finances and to reflect the District's accountability for the monies it receives. Questions about this report or additional financial information needs should be directed to Dr. Henry Webb, Superintendent, or Ms. Susan Bentle, Treasurer, at 859-344-8888, or by mail at 1055 Eaton Drive, Fort Wright, Kentucky 41017.



#### KENTON COUNTY SCHOOL DISTRICT STATEMENT OF NET POSITION June 30, 2020

	G	overnmental Activities	siness-type Activities	TOTAL
Assets				 
Cash and cash equivalents	\$	25,334,391	\$ 964,501	\$ 26,298,892
Accounts receivable		4,061,385	157,796	4,219,181
Inventories		134,354	226,528	360,882
Land and other nondepreciable assets		26,322,394		26,322,394
Capital assets, net of accumulated depreciation		213,335,296	668,977	214,004,273
Total Assets	\$	269,187,820	\$ 2,017,802	\$ 271,205,622
Deferred Outflows of Resources				
Deferred savings from refunding bonds	\$	4,361,298		\$ 4,361,298
Deferred outflows from pension contributions		11,035,441	\$ 1,320,891	12,356,332
Deferred outflows from OPEB contributions		8,589,736	543,494	9,133,230
Total Deferred Outflows	\$	23,986,475	\$ 1,864,385	\$ 25,850,860
Liabilities				
Accounts payable	\$	4,132,943	\$ 36,850	\$ 4,169,793
Accrued interest payable		1,224,312		1,224,312
Unearned revenue		995,512	111,564	1,107,076
Net pension liability		47,544,253	5,690,830	53,235,083
Net OPEB liability		41,768,461	1,421,548	43,190,009
Current maturities of				
school building revenue bonds		14,195,000		14,195,000
capital lease obligations		1,043,599		1,043,599
Long-term maturities of				
school building revenue bonds		157,170,131		157,170,131
capital lease obligations		6,093,291		6,093,291
compensated absences		1,532,700	 72,432	 1,605,132
Total Liabilities	\$	275,700,202	\$ 7,333,224	\$ 283,033,426
Deferred Inflows of Resources				
Deferred inflows from pension contributions	\$	1,879,984	\$ 225,025	\$ 2,105,009
Deferred inflows from OPEB contributions		12,030,981	 500,875	 12,531,856
Total Deferred Inflows	\$	13,910,965	\$ 725,900	\$ 14,636,865
Net Position				
Net investment in capital assets	\$	61,155,670	\$ 668,977	\$ 61,824,647
Nonspendable fund balance - inventories Restricted for		134,354		134,354
Capital projects and construction		4,989,473		4,989,473
Grants and awards		20,226		20,226
District activities		501,069		501,069
Food service			(4,845,914)	(4,845,914
Unrestricted		(63,237,664)	 	(63,237,664)
Total Net Position	\$	3,563,128	\$ (4,176,937)	\$ (613,809)

See Accompanying Notes to Financial Statements

# KENTON COUNTY SCHOOL DISTRICT STATEMENT OF ACTIVITIES For the Year Ended June 30, 2020

	Total		Progran	Program Revenues		Net (E Cha	Net (Expense) Revenue and Changes in Net Position	and
	District-wide Expenses	Charges for Services	Operating Grants and Contributions	g Grants ibutions	Capital Grants and Contributions	Governmental Activities	Business-type Activities	Total
Functions/Programs Governmental activities	\$ 00 880 030	4 150 740	e u	5 051 367		(8/ 777 025)		¢ (8/ 777 025)
Support services:		-		,00,106				
Student Instructional staff	9,607,118 5,176,143					(9,607,118) (5,176,143)		(9,607,118) (5,176,143)
District administrative	2,168,599					(2,168,599)		(2,168,599)
Business support services	3,204,091					(3,204,091)		(3,204,091)
Plant operation and maintenance	20,619,803	59,449				(20,560,354)		(20,560,354)
Community services	1,039,341	7,0		138,121		(901,220)		(901,220)
Other instructional Facilities acquisition & construction	283,777				\$ 5.431.190	(283,777) 5.431.190		(283,777) 5.431.190
Interest	5,870,004					(5,870,004)		(5,870,004)
Total governmental activities	162,235,617	826,210	6,	6,089,488	5,431,190	(149,888,729)		(149,888,729)
Business-type activities								
School food services	7,130,105	1,110,217	3,	3,806,478	206,092		\$ (2,007,318)	(2,007,318)
Total business-type activities	7,130,105	1,110,217	, S	3,806,478	206,092		(2,007,318)	(2,007,318)
Total activities	\$169,365,722	\$1,936,427	°6	9,895,966	\$ 5,637,282	\$(149,888,729)	\$ (2,007,318)	\$(151,896,047)
			General revenues:	venues:				
			Taxes	4				
				Property taxes Utility taxes		5,741,282		5,741,282
			State	State sources				
			9 S	SEEK program revenues On behalf revenues	evenues Jes	41,905,677 34,446,837	\$ 431,157	41,905,677 34,877,994
			Oth	er state revel	Other state revenues and grants	4,929,180		4,929,180
			Interes Gain o	st and investr on disposition	Interest and investment earnings Gain on disposition of capital assets	482,177 199,939	18,870	501,047 199,939
			Miscel	Miscellaneous	-	1,300,880		1,300,880
			Total gener	Total general revenues		150,558,136	450,027	151,008,163
			Change in	Change in net position		669,407	(1,557,291)	(887,884)
			Net positior	Net position, beginning of year	of year	2,893,721	(2,619,646)	274,075
			Net position	Net position, end of year	L	\$ 3,563,128	\$ (4,176,937)	\$ (613,809)
See Accompanying Notes to Financial Statements	atements							





KENTON COUNTY SCHOOL DISTRICT BALANCE SHEET GOVERNMENT FUNDS June 30, 2020

	General Fund	Special Revenue Fund	Construction Fund	Debt Service Fund (Nonmajor)	Capital Outlay Fund (Nonmajor)	Building Fund (Nonmajor)	District Activity Fund (Nonmajor)	Academy Fund (Nonmajor)	Total Governmental Funds
Assets Cash and cash equivalents	\$ 17,401,769		\$ 6,923,347				\$ 539,564	\$ 469,711	\$ 25,334,391
Inventory Accounts and grants receivable Total Assets	134,354 2,499,560 \$ 20,035,683	\$1,561,546 \$1,561,546	\$ 6,923,347	↔	. ↔	υ	\$ 539,564	279 \$ 469,990	134,354 4,061,385 \$ 29,530,130
Liabilities Accounts payable	\$ 1,110,050	\$ 580,534	\$ 1,933,874				\$ 38,495	\$ 469,990	\$ 4,132,943
Unearned revenue Total Liabilities	14,500 1,124,550	981,012 1,561,546	1,933,874				38,495	469,990	995,512
Fund Balances Nonspendable	134,354								134,354
Restricted Committed	20,226 1,524,783		4,989,473				501,069		5,510,768 1,524,783
Assigned Unassigned	2,869,214								2,869,214 14,362,556
Total Fund Balances	18,911,133		4,989,473				501,069		24,401,675
Total Liabilities and Fund Balances	\$ 20,035,683	\$1,561,546	\$ 6,923,347	&	. ↔	· <del>ω</del>	\$ 539,564	\$ 469,990	\$ 29,530,130

See Accompanying Notes to Financial Statements

## KENTON COUNTY SCHOOL DISTRICT RECONCILIATION OF TOTAL GOVERNMENTAL FUND BALANCES TO NET POSITION OF GOVERNMENTAL ACTIVITIES JUNE 30, 2020

#### **Total Governmental Fund Balances**

\$ 24,401,675

Amounts reported for governmental activities in the statement of net position are different because:

Capital assets used in governmental activities are not financial resources and therefore are not reported as assets in the governmental fund balance sheet.  Deferred savings from refunding bonds are not financial resources and therefore are not reported as assets in the governmental funds	239,657,690
balance sheet.	4,361,298
Deferred outflows and inflows from pension are not financial resources and therefore are not reported as assets in the governmental funds balance sheet.	9,155,457
Deferred outflows and inflows from OPEB are not financial resources and therefore are not reported as assets in the governmental funds balance sheet.	(3,441,245)
Long-term liabilities, including bonds payable, are not due and payable in the government funds balance sheet. Long-term liabilities at year-end consist of:	
Bonds & Leases Payable	(178,502,021)
Accrued Interest - Bonds Payable	(1,224,312)
Compensated Absences	(1,532,700)
Net Pension Liability	(47,544,253)
Net OPEB Liability	 (41,768,461)
	 (270,571,747)
Net Position of Governmental Activities	\$ 3,563,128

See Accompanying Notes to Financial Statements

## KENTON COUNTY SCHOOL DISTRICT STATEMENT OF REVENUES, EXPENDITURES AND CHANGES IN FUND BALANCES - GOVERNMENTAL FUNDS FOR THE YEAR ENDED JUNE 30, 2020

Total Governmental Funds	56,192,287 5,359,877 5,741,282 152,740 614,021 980,443	43,195,049 1,378,010 2,763,808 39,039,299 6,288,085	482,177 579,825 162,905,024	88,003,430 9,622,894 5,179,128 2,126,848 10,385,152 3,030,182 13,216,635 10,131,304 1,060,321 288,098 8,702,784
Gove	↔		_	
Academy Fund (Nonmajor)		909,173	909,173	2,349,552 107,978 616,859
Ą Ŋ		↔		
District Activity Fund (Nonmajor)	\$ 658,090		658,090	574,127 6,485 23,237 31,443
Building Fund (Nonmajor)	\$ 14,063,031	1,378,010	15,441,041	
Capital Outlay Fund (Nonmajor)		\$ 1,289,372	1,289,372	
Debt Service Fund (Nonmajor)		2,763,808	2,763,808	
uo		↔	4,107	784
Construction Fund			4 4	8,702,784
ວັ	<del>-</del>	6	\$	000 0878
Special Revenue Fund	\$ 138,121	4,089,479	10,178,967	7,224,029 260,890 1,174,366 79,230 22,853 1,060,271 288,098
General Fund	\$ 42,129,256 5,359,877 5,741,282 152,740 614,021 322,353	41,905,677 34,040,647 336,718	478,070 579,825 131,660,466	77,855,722 9,247,541 3,981,525 2,126,848 9,768,293 3,030,182 13,105,962 10,107,407
	Revenues Local sources Property taxes Motor vehicle taxes Utilities taxes Tuition and fees Transportation revenue Other local revenues Grants from local agencies and donors	State sources SEEK program FSPK program KSFCC allocation Other state revenues Federal sources - indirect	Interest income on investments Other sources Total Revenues	Expenditures Instruction Student support services Instructional staff support services District administrative support services School administrative support services Business support services Plant operations and maintenance Transportation Community services Educational specific Building renovations

Continued

KENTON COUNTY SCHOOL DISTRICT STATEMENT OF REVENUES, EXPENDITURES AND CHANGES IN FUND BALANCES - GOVERNMENTAL FUNDS FOR THE YEAR ENDED JUNE 30, 2020


•	General Fund	Special Revenue Fund	Construction Fund	Debt Service Fund (Nonmajor)	Capital Outlay Fund (Nonmajor)	Building Fund (Nonmajor)	District Activity Fund (Nonmajor)	Academy Fund (Nonmajor)	Total Governmental Funds
Expenditures (Continued)  Debt service Principal Interest Total Expenditures	1,008,468 178,527 130,410,525	10,109,737	8.702.784	14,085,000 5,016,168 19,101,168		·	636,336	3.074.389	15,093,468 5,194,695 172,034,939
Excess (deficit) of revenues over expenditures	1,249,941	69,230	(8,698,677)	(16,337,360)	1,289,372	15,441,041	21,754	(2,165,216)	(9,129,915)
Other financing sources (uses) Proceeds from issuance of bonds Proceeds from capital lease Transfers in Transfers out	1,291,046 1,246,453 (2,949,386)	268,203 (337,433)	12,850,000	16,337,360	(1,291,420)	(15,441,041)		2,165,216	12,850,000 1,291,046 20,019,280 (20,019,280)
Total other financing sources (uses)	(411,887)	(69,230)	12,852,048	16,337,360	(1,291,420)	(15,441,041)		2,165,216	14,141,046
Net change in fund balances	838,054		4,153,371		(2,048)		21,754		5,011,131
Fund balances, beginning of year	18,073,079		836,102		2,048		479,315		19,390,544
Fund balances, end of year	\$ 18,911,133	- - -	\$ 4,989,473		. ↔	. ↔	\$ 501,069	. ↔	\$ 24,401,675

Continued from Previous Page

#### KENTON COUNTY SCHOOL DISTRICT

## RECONCILIATION OF THE STATEMENT OF REVENUES, EXPENDITURES AND CHANGES IN FUND BALANCES OF GOVERNMENTAL FUNDS TO THE STATEMENT OF ACTIVITIES FOR THE YEAR ENDED JUNE 30, 2020

Net Change in Fund Balances - Total Governmental Funds	\$ 5,011,131
Amounts reported for governmental activities in the statement of activities are different because:	
Capital outlays are reported as expenditures in this fund financial statement because they use current financial resources, but they are presented as assets in the statement of activities and depreciated over their estimated economic lives. The difference is the amount by which depreciation expense exceeds capital outlays for the year as well as differences in gains and losses on capital asset sales	370,519
Bond proceeds are recorded as revenues in the fund financial statements but are additions to liabilities in the statement of net position.	(12,850,000)
Capital lease proceeds are recorded as revenues in the fund financial statements but are additions to liabilities in the statement of net position.	(1,291,046)
Capital lease payments and bond payments are recognized as expenditures of current financial resources in the fund financial statement but are reductions of liabilities in the statement of net position.	15,093,468
Accrued bond interest payable is not reported as a liability in the fund financial statements but is recorded in the statement of net position	23,607
Bond premiums are not reported as a part of long-term debt in the fund financial statements but are recorded in the statement of net position	288,071
Capitalized savings from bond refundings are not reported in the fund financial statements but must be amortized over the remaining life of the bonds in the statement of activities.	(980,582)
Net Pension Liability is not reported as a liability in the fund financial statements but is recorded in the statement of net position	(5,347,911)
Net OPEB Liability is not reported as a liability in the fund financial statements but is recorded in the statement of net position	427,680
Capital Lease Liability is not reported as a liability in the fund financial statements but is recorded in the statement of net position	(19,414)
Noncurrent accrued sick leave is not reported as a liability in the fund financial statements but is recorded in the statement of net position	 (56,116)
Change in Net Position of Governmental Activities	\$ 669,407



### KENTON COUNTY SCHOOL DISTRICT STATEMENT OF NET POSITION - PROPRIETARY FUNDS June 30, 2020

	Fo	ood Service
Assets	•	004.504
Cash and cash equivalents	\$	964,501
Accounts receivable		157,796
Inventories		226,528
Total Current Assets		1,348,825
Noncurrent Assets		
Capital assets		3,076,777
Less: accumulated depreciation		(2,407,800)
Total Noncurrent Assets		668,977
Deferred Outflows of Resources		
Pension contributions		1,320,891
OPEB contributions		543,494
		, -
Total Deferred Outflows		1,864,385
Total Assets	\$	3,882,187
Liabilities		
Accounts payable	\$	36,850
Unearned revenue	•	111,564
Long-term maturities of		
compensated absences		72,432
Net pension liability		5,690,830
Net OPEB liability		1,421,548
Total Liabilities		7,333,224
Deferred Inflows of Resources		
Deferred inflows from pension contributions		225,025
Deferred inflows from OPEB contributions		500,875
		,
Total Deferred Inflows		725,900
Net Position		000 077
Net investment in capital assets		668,977
Restricted (deficit)		(4,845,914)
Total Net Position	_	(4,176,937)
Total Liabilities & Net Position	\$	3,882,187

#### **KENTON COUNTY SCHOOL DISTRICT**

#### Statement of Revenues, Expenses and Changes in Fund Net Position Proprietary Fund

#### For the Year Ended June 30, 2020


	Food Service
Operating revenues	
Lunchroom sales	\$ 1,057,389
Other operating revenues	52,828
Total operating revenues	1,110,217
Operating expenses	
Salaries and wages	4,223,173
Contract services	151,569
Materials and supplies	2,247,196
Depreciation	114,890
Other expenses	393,277
Total operating expenses	7,130,10
Operating loss	(6,019,888
Non-operating revenues (expenses)	
Federal grants	3,731,842
Donated commodities	206,092
On-behalf revenues	431,157
State grants	74,636
Investment income	18,870
Total non-operating revenues	4,462,597
Change in Net Position	(1,557,291
Net Position, beginning of year	(2,619,646
Net Position, end of year	\$ (4,176,937

#### **KENTON COUNTY SCHOOL DISTRICT**

## Statement of Cash Flows Proprietary Fund For the Year Ended June 30, 2020

Cash Flows from Operating Activities Cash Received From:	
Lunchroom sales Other activities Cash Paid To/For:	\$ 1,008,061 52,828
Employees Supplies	(2,907,944) (2,583,058)
Net Cash Used By Operating Activities	(4,430,113)
Cash Flows from Capital and Related Financing Activities Purchases of capital assets	(102,202)
Cash Flows from Investing Activities Investment income	18,870
Cash Flows from Noncapital Financing Activities Cash received from non-operating revenues	3,806,478
Net Decrease in Cash and Cash Equivalents	(706,967)
Balances - beginning of year	1,671,468
Balances - end of year	\$ 964,501
Reconciliation of Operating Loss to Net Cash Used	
by Operating Activities	 (0.040.000)
by Operating Activities Operating loss	\$ (6,019,888)
by Operating Activities Operating loss Adjustments to reconcile operating loss to net cash	\$ (6,019,888)
by Operating Activities Operating loss Adjustments to reconcile operating loss to net cash used by operating activities:	\$ ,
by Operating Activities Operating loss Adjustments to reconcile operating loss to net cash used by operating activities: Commodities used	\$ 206,092
by Operating Activities Operating loss Adjustments to reconcile operating loss to net cash used by operating activities: Commodities used On-behalf payments	\$ 206,092 431,157
by Operating Activities Operating loss Adjustments to reconcile operating loss to net cash used by operating activities: Commodities used	\$ 206,092
by Operating Activities Operating loss Adjustments to reconcile operating loss to net cash used by operating activities: Commodities used On-behalf payments Depreciation	\$ 206,092 431,157
by Operating Activities  Operating loss Adjustments to reconcile operating loss to net cash used by operating activities:  Commodities used On-behalf payments Depreciation Change in assets and liabilities:  Accounts receivable Inventory	\$ 206,092 431,157 114,890 (71,695) 36,986
by Operating Activities  Operating loss Adjustments to reconcile operating loss to net cash used by operating activities:  Commodities used On-behalf payments Depreciation Change in assets and liabilities:  Accounts receivable Inventory Accounts payable	\$ 206,092 431,157 114,890 (71,695) 36,986 (34,095)
by Operating Activities  Operating loss Adjustments to reconcile operating loss to net cash used by operating activities:  Commodities used On-behalf payments Depreciation Change in assets and liabilities:  Accounts receivable Inventory Accounts payable Unearned revenue	\$ 206,092 431,157 114,890 (71,695) 36,986 (34,095) 22,368
by Operating Activities Operating loss Adjustments to reconcile operating loss to net cash used by operating activities: Commodities used On-behalf payments Depreciation Change in assets and liabilities: Accounts receivable Inventory Accounts payable Unearned revenue Long-term maturities of compensated absences	\$ 206,092 431,157 114,890 (71,695) 36,986 (34,095) 22,368 10,681
by Operating Activities  Operating loss Adjustments to reconcile operating loss to net cash used by operating activities: Commodities used On-behalf payments Depreciation Change in assets and liabilities: Accounts receivable Inventory Accounts payable Unearned revenue Long-term maturities of compensated absences Pension deferrals and net liability	\$ 206,092 431,157 114,890 (71,695) 36,986 (34,095) 22,368 10,681 796,864
by Operating Activities  Operating loss Adjustments to reconcile operating loss to net cash used by operating activities: Commodities used On-behalf payments Depreciation Change in assets and liabilities: Accounts receivable Inventory Accounts payable Unearned revenue Long-term maturities of compensated absences Pension deferrals and net liability OPEB deferrals and net liability	206,092 431,157 114,890 (71,695) 36,986 (34,095) 22,368 10,681 796,864 76,527
Operating Activities Operating loss Adjustments to reconcile operating loss to net cash used by operating activities: Commodities used On-behalf payments Depreciation Change in assets and liabilities: Accounts receivable Inventory Accounts payable Unearned revenue Long-term maturities of compensated absences Pension deferrals and net liability OPEB deferrals and net liability Net Cash Used By Operating Activities	\$ 206,092 431,157 114,890 (71,695) 36,986 (34,095) 22,368 10,681 796,864
by Operating Activities  Operating loss  Adjustments to reconcile operating loss to net cash used by operating activities:  Commodities used  On-behalf payments  Depreciation  Change in assets and liabilities:  Accounts receivable  Inventory  Accounts payable  Unearned revenue  Long-term maturities of compensated absences  Pension deferrals and net liability  OPEB deferrals and net liability  Net Cash Used By Operating Activities  SCHEDULE OF NON-CASH TRANSACTIONS	\$ 206,092 431,157 114,890 (71,695) 36,986 (34,095) 22,368 10,681 796,864 76,527 (4,430,113)
Operating Activities Operating loss Adjustments to reconcile operating loss to net cash used by operating activities: Commodities used On-behalf payments Depreciation Change in assets and liabilities: Accounts receivable Inventory Accounts payable Unearned revenue Long-term maturities of compensated absences Pension deferrals and net liability OPEB deferrals and net liability Net Cash Used By Operating Activities	206,092 431,157 114,890 (71,695) 36,986 (34,095) 22,368 10,681 796,864 76,527

See Accompanying Notes to Financial Statements



#### Kenton County School District Statement of Fiduciary Net Position June 30, 2020

	Agency Fund
Assets	± 1.005.620
Cash and Cash Equivalents Accounts Receivable	\$ 1,085,630 2,561
Total Assets	\$ 1,088,191
Liabilities	
Accounts Payable	\$ 38,391
Due To Student Groups	1,049,800
Total Liabilities	\$ 1,088,191

See Accompanying Notes to Financial Statements



## Note A--Nature of Organization and Operations

The Kenton County Board of Education (the "Board"), a five member group, is the level of government which has oversight responsibilities over all activities related to public elementary and secondary school education within the jurisdiction of the Kenton County School District (the "District"). The District receives funding from local, state and federal government sources and must comply with the commitment requirements of these funding source entities. However, the District is not included as a component unit in any other governmental "reporting entity". Board members are elected by the public and have decision making authority, the power to designate management, the responsibility to develop policies which may influence operations, and primary accountability for fiscal matters.

The District, for financial purposes, includes all of the funds and account groups relevant to the operation of the Kenton County Board of Education. The financial statements presented herein do not include funds of groups and organizations, which although associated with the school system, have not originated within the District itself such as Band Boosters, Parent-Teacher Associations, etc.

The financial statements of the District include those of separately administered organizations that are controlled by or dependent on the Board. Control or dependence is determined on the basis of budget adoption, funding and appointment of the respective governing board.

Based on the foregoing criteria, the financial statements of the following organization are included in the accompanying financial statements:

Kenton County School District Finance Corporation—The Board authorized the establishment of the Kenton County School District Finance Corporation (the "Corporation") (a non-profit, non-stock, public corporation organized under the School Bond Act and KRS 273 and KRS 58.180) as an agency of the Board for financing the costs of school building facilities. The Board Members of the Kenton County Board of Education also comprise the Corporation's Board of Directors.

#### **Note B--Summary of Significant Accounting Policies**

## **Basis of Presentation**

<u>District-wide Financial Statements</u>--The Statement of Net Position and the Statement of Activities display information about the District as a whole. These statements include the District's financial activities, except for fiduciary funds. The statements distinguish between those activities of the District that are governmental and those that are considered business-type activities. Governmental activities generally are financed through taxes, intergovernmental revenues and other non-exchange revenues. Business-type activities are financed in whole or in part by fees charged to external parties for goods and services.

The district-wide statements are prepared using the economic resources measurement focus. This is the same approach used in the preparation of the Proprietary Fund Financial Statements but differs from the manner in which Governmental Fund Financial Statements are prepared. Governmental Fund Financial Statements therefore include reconciliations with brief explanations to better identify the relationship between the district-wide financial statements and the statements for governmental funds.

## Basis of Presentation -- Continued

The District-Wide Statement of Activities presents a comparison between direct expenses and program revenues for each segment of the business-type activities of the District and for each function or program of the District's governmental activities. Direct expenses are those that are specifically associated with a service, program or department and are therefore clearly identifiable to a particular function. Program revenues include charges paid by the recipient for the goods or services offered by the program and grants and contributions that are restricted to meeting the operational or capital requirements of a particular program. Revenues that are not classified as program revenues are presented as general revenues of the District with certain limited exceptions. The comparison of direct expenses with program revenues identifies the extent to which each business segment or governmental function is self-financing or draws from the general revenues of the District.

<u>Fund Financial Statements</u>--The financial transactions of the District are reported in individual funds in the fund financial statements. Funds are organized into three major categories: governmental, proprietary and fiduciary. The focus of governmental and proprietary fund financial statements is on major funds rather than reporting funds by type. Each major fund is presented in a separate column.

The accounting and reporting treatment applied to a fund is determined by its measurement focus. All governmental fund types are accounted for using a current financial resources measurement focus. The financial statements for governmental funds are a Balance Sheet, which generally includes only current assets and current liabilities, and a Statement of Revenues, Expenditures and Changes in Fund Balances, which reports on the sources (i.e. revenues and other financing sources) and uses (i.e. expenditures and other financing uses) of current financial resources.

Proprietary funds are reported using the economic resources measurement focus. With this measurement focus, all assets and all liabilities associated with the operation of these funds are included on the Statement of Net Position. The Statement of Revenues, Expenses and Changes in Net Position presents increases (i.e. revenues) and decreases (i.e. expenses) in total net position. The Statement of Cash Flows provides information about how the District finances and meets the cash flow of the proprietary activities.

Fiduciary Funds are reported using the current financial resources measurement focus. Agency funds are not involved in the measurement of results of operations; therefore, measurement focus is not applicable to them.

In the fund financial statements, governmental funds and agency funds are presented using the modified accrual basis of accounting. Under the modified accrual basis of accounting, revenues are recognized when "measurable and available." Measurable means knowing or being able to reasonably estimate the amount. Available means collectible within the current period or soon enough thereafter to pay current liabilities. Expenditures (including capital outlay) are recorded when the related fund liability is incurred, except for general obligation bond principal and interest which are reported when paid.

All proprietary funds utilize the accrual basis of accounting. Under the accrual basis of accounting, revenues are recognized when earned and expenses are recorded when the liability is incurred or economic asset is used.

Accounting principles generally accepted in the United States of America require that the General Fund be reported as a major fund. All other governmental and proprietary funds whose assets, liabilities, revenues or expenditures comprise at least 10% of the total for the relevant fund category and at least 5% of the corresponding total for all governmental and proprietary funds combined must also be reported as major funds.

Continued

#### Basis of Presentation -- Continued

The District has the following funds:

## I. Governmental Fund Types

## Major Funds

- A. The General Fund is the primary operating fund of the District. It accounts for all activities except those legally or administratively required to be accounted for in other funds. This is a budgeted fund and any unrestricted fund balances are considered as resources available for use. This is a major fund of the District.
- B. The Special Revenue Funds accounts for proceeds of specific revenue sources (other than expendable trusts or major capital projects) that are legally restricted to disbursements for specified purposes. It includes federal financial programs where unused balances are returned to the grantor at the close of the specified project period as well as the state grant programs. Project accounting is employed to maintain integrity for the various sources of funds. This is a major fund of the District.
- C. The Construction Fund accounts for proceeds from sales of bonds and other revenues to be used for authorized construction. This is a major fund of the District.

### Nonmajor Funds

- A. The Support Education Excellence in Kentucky ("SEEK") Capital Outlay Fund receives those funds designated by the state as Capital Outlay funds and is restricted for use in financing projects identified in the District's facility plan.
- B. The Facility Support Program of Kentucky Fund ("FSPK") Building Fund accounts for funds generated by the building tax levy required to participate in the School Facilities Construction Commission's construction funding and state matching funds, where applicable. Funds may be used for projects identified in the District's facility plan.
- C. District Activity Fund is a special revenue fund used to account for revenue and expenditures related to co-curricular and extra-curricular student activities. The funds have been restricted by the Board for specific purposes.
- D. Academy Fund is a special revenue fund to account for academy funds that are legally restricted to expenditure for specified purposes imposed by external parties, enabling legislation, or by board action.
- E. Debt Service Fund is used to account for the accumulation of resources for, and the payment of, general long-term debt principal and interest and related cost; and, for the payment of interest on general obligation notes payable, as required by Kentucky Law.

## II. Proprietary Funds Types (Enterprise Fund)

The School Food Service Fund is used to account for school food service activities, including the National School Lunch Program and the National School Breakfast Program, which are conducted in cooperation with the U.S. Department of Agriculture ("USDA"). The Food Service fund is a major fund of the District.

## Basis of Presentation -- Continued

## III. Fiduciary Fund Type (Agency Funds)

The Agency Funds account for activities of student groups and other types of activities requiring clearing accounts. These funds are accounted for in accordance with the Kentucky Department of Education Publication, *Uniform Program of Accounting for School Activity Funds*.

<u>Basis of Accounting and Financial Statement Presentation</u>--The financial statements of the District have been prepared in accordance with generally accepted accounting principles ("GAAP") as applied to governmental units. The Governmental Accounting Standards Board ("GASB") is the standard-setting body for government accounting and financial reporting.

<u>Cash and Cash Equivalents</u>--The District considers demand deposits, money market funds, and other investments with an original maturity of 90 days or less, to be cash equivalents.

<u>Accounts Receivable</u>--Receivables consist of all revenues earned at year-end and likely received within 90 days from end of the fiscal period. Major receivable amounts consist of tax revenue earned through June 30, 2020 as well as federal and state grant reimbursement revenue.

<u>Investments</u>--In accordance with GASB 31, *Accounting and Financial Reporting for Certain Investments and for External Investment Pools*, investments are reported at fair value.

<u>Inventories</u>--Government Fund inventory consists of expendable transportation supplies and materials held for consumption and are stated at the lower of cost or market. Inventory accounted for in the Proprietary Fund consists of donated and purchased foods held for resale. Purchased food is valued at cost and U.S. Government donated commodities value is determined by the U.S. Department of Agriculture. All other supplies and materials are charged to expenses/expenditures when purchased. The Proprietary Fund inventories use the specific identification method and the Government Fund inventories use the first-in, first-out method.

Bond Issue Costs--Costs associated with the issuance of bond obligations are expensed as incurred.

<u>Capital Assets</u>--Governmental fund capital assets are those assets not specifically related to activities reported in the proprietary funds. These assets are reported as expenditures in the governmental funds. These assets are reported in the governmental activities column of the district-wide statement of net position but are not reported in the governmental funds balance sheet. Capital assets utilized by the proprietary funds are reported both in the business-type activities column of the district-wide statement of net position and in the proprietary fund statement of net position.

All capital assets are capitalized at cost (or estimated historical cost) and updated for additions and retirements during the year. Donated fixed assets are recorded at their fair market values as of the date received. The District maintains a capitalization threshold of \$5,000 with the exception of computers, digital cameras and real property for which there is no threshold. The District does not possess any infrastructure. Improvements are capitalized; the cost of normal maintenance and repairs that do not add to the value of the asset or materially extend an asset's life are expensed.

## Basis of Accounting and Financial Statement Presentation -- Continued

All reported capital assets are depreciated. Improvements are depreciated over the remaining useful lives of the related capital assets. Depreciation is computed using the straight-line method over the following useful lives for both general capital assets and proprietary fund capital assets:

<u>Description</u>	<b>Estimated Lives</b>
Buildings and improvements	25-50 Years
Land improvements	20 Years
Technology equipment	5 Years
Vehicles	5 - 10 Years
Audio-visual equipment	15 Years
Food service equipment	10 - 12 Years
Furniture and fixtures	7 Years
Other	10 Years

<u>Deferred Savings on Bond Refundings</u>--Deferred savings on bond refunding represents losses equal to the principal amount borrowed to refund the principal amount outstanding on previous bond issues. These amounts are recognized as deferred outflows of resources on the accompanying statement of net position. The amounts are amortized over the life of the new bond or the life of the refunded bond (whichever is shorter), and included in interest expense on the accompanying statement of activities.

<u>Estimates</u>--The preparation of financial statements in conformity with accounting principles generally accepted in the United States of America requires management to make estimates and assumptions that affect reported amounts of assets, liabilities, designated fund balances, and disclosure of contingent assets and liabilities at the date of the general purpose financial statements, and the reported amounts of revenues and expenses/expenditures during the reporting period. Actual results could differ from those estimates.

<u>Interfund Balances</u>--On fund financial statements, receivables and payables resulting from short-term interfund loans are classified as "interfund receivables/payables." These amounts are eliminated in the governmental and business-type activities columns of the statements of net position, except for the net residual amounts due between governmental and business-type activities, which are presented as internal balances.

<u>Accrued Liabilities and Long-Term Obligations</u>--All payables, accrued liabilities and long-term obligations are reported in the district-wide financial statements, and all payables and accrued liabilities from proprietary funds are reported on the proprietary fund financial statements.

In general, payables and accrued liabilities that will be paid from governmental funds are reported on the governmental fund financial statements regardless of whether they will be liquidated with current resources. However, claims and judgments, the noncurrent portion of capital leases, accumulated sick leave, contractually required pension contributions and special termination benefits that will be paid from governmental funds are reported as a liability in the fund financial statements only to the extent that they will be paid with current, expendable, available financial resources. In general, payments made within sixty days after year-end are considered to have been made with current available financial resources. Bonds and other long-term obligations that will be paid from governmental funds are not recognized as a liability in the fund financial statements until due.

## Basis of Accounting and Financial Statement Presentation -- Continued

Compensated Absences Liability--Upon retirement from the school system, an employee will receive from the District an amount equal to 30% of the value of accumulated compensated absences. Compensated absences benefits are accrued as a liability using the termination payment method. An accrual for earned compensated absences is made to the extent that it is probable that the benefits will result in termination payments. The liability is based on the District's experience of making termination payments. The entire compensated absence liability is reported on the district-wide financial statements.

<u>Pensions</u>--For purposes of measuring the net pension liability, deferred outflows of resources and deferred inflows of resources related to pensions, and pension expense, information about the fiduciary net position of the County Employees Retirement System, Non-Hazardous ("CERS") and Teachers' Retirement System ("TRS") and additions to/deductions from fiduciary net position have been determined on the same basis as they are reported by these pensions. For this purpose, benefit payments (including refunds of employee contributions) are recognized when due and payable in accordance with the benefit terms. Investments are reported at fair value.

Postemployment Benefits Other Than Pensions (OPEBs)--For purposes of measuring the liability, deferred outflows of resources and deferred inflows of resources related to OPEB, and OPEB expense, information about the fiduciary net position of the County Employees Retirement System, Non-Hazardous ("CERS") and Teachers' Retirement System of the State of Kentucky ("TRS") and additions to/deductions from fiduciary net position have been determined on the same basis as they are reported by these pensions. For this purpose, benefit payments (including refunds of employee contributions) are recognized when due and payable in accordance with the benefit terms. Investments are reported at fair value, except for money market investments and participating interest-earning investment contracts that have a maturity at the time of purchase of one year or less, which are reported at cost.

<u>Equity Classifications</u>--In the district-wide financial statements, equity is classified as net position and displayed in the following three components:

- Net Investment in Capital Assets Capital Assets net of accumulated depreciation and reduced by the
  outstanding balances of any bonds, notes or other borrowings that are attributable to the acquisition,
  construction or improvement of the capital assets.
- Restricted Net Position Net assets with constraints placed on the use either by 1) external groups such
  as creditors, grantors, or laws or regulations or 2) law through constitutional provisions or enabling
  legislation.
- Unrestricted Net Position All other net assets that do not meet the definition of "restricted" or "net investment in capital assets".

## Basis of Accounting and Financial Statement Presentation -- Continued

Government Fund Balance Reserves--The District follows GASB Statement 54, Fund Balance Reporting and Governmental Fund Type Definitions, which defines fund balance categories to make the nature and extent of the constraints placed on the District's fund balance more transparent. The following classifications describe the relative strength of the spending constraints placed on the purposes for which resources can be used:

Nonspendable Fund Balance--Amounts that are not in a spendable form (such as inventory) or are required to be maintained intact.

<u>Restricted Fund Balance</u>--Amounts constrained to specific purposes by their providers (such as grantors, bondholders and higher levels of government), through constitutional provisions, or by enabling legislation.

<u>Committed Fund Balance</u>--Amounts constrained to specific purposes by the Board, using its decision-making authority; to be reported as committed, amounts cannot be used for any other purpose unless the Board takes the action to remove or change the constraint.

<u>Assigned Fund Balance</u>--Amounts the District intends to use for specific purpose (such as encumbrances); intent can be expressed by the District or by an official or body to which the District delegates the authority.

<u>Unassigned Fund Balance</u>--Amounts that are available for purpose; positive amounts are reported only in the General Fund.

It is the Board's practice to liquidate funds when conditions have been met releasing these funds from legal, contractual, Board or managerial obligations, using restricted funds first, followed by committed funds, assigned funds, then unassigned funds.

<u>Encumbrances</u>--Encumbrances are not liabilities and are not recorded as expenditures until receipt of material or service. Encumbrances remaining open at the end of the fiscal year are automatically re-budgeted in the following fiscal year. Encumbrances are considered a managerial assignment of fund balance in the governmental funds balance sheet.

Revenues - Exchange and Non-Exchange Transactions-Revenues resulting from exchange transactions, in which each party receives essentially equal value, is recorded on the accrual basis when the exchange takes place. On a modified accrual basis, revenues are recorded in the fiscal year in which the resources are measurable and available. Available means that the resources will be collected within the current fiscal year or are expected to be collected soon enough thereafter to be used to pay liabilities of the current fiscal year. For the District, available means expected to be received within sixty days of the fiscal year end.

Nonexchange transactions, in which the District receives value without directly giving equal value in return, include property taxes, grants, entitlements and donations. On an accrual basis, revenue from property taxes is recognized in the fiscal year for which the taxes are levied. Revenue from grants, entitlements and donations is recognized in the fiscal year in which all eligibility requirements have been satisfied. Eligibility requirements include timing requirements, which specify the year when the resources are required to be used or the fiscal year when use is first permitted, matching requirements, in which the District must provide local resources to be used for a specified purpose, and expenditure requirements, in which the resources are provided to the District on a reimbursement basis. On a modified accrual basis, revenues from nonexchange transactions must also be available before they can be recognized.

## Basis of Accounting and Financial Statement Presentation -- Continued

<u>Unearned Grant Revenue</u>--Unearned grant revenue arises when assets are recognized before revenue recognition criteria have been satisfied. Grants and entitlements received before the eligibility requirements are met are recorded as unearned grant revenue.

<u>Operating Revenues and Expenses</u>--Operating revenues are those revenues that are generated directly from the primary activity of the proprietary funds. For the District, those revenues are primarily charges for meals provided by the various schools.

Expenses/Expenditures--On the accrual basis of accounting, expenses are recognized at the time they are incurred.

The measurement focus of governmental fund accounting is on decreases in net financial resources (expenditures) rather than expenses. Expenditures are generally recognized in the accounting period in which the related fund liability is incurred, if measurable. Allocations of cost, such as depreciation, are not recognized in governmental funds.

<u>Donated Commodities</u>--The fair value of donated commodities received during the year is reported in the Proprietary Fund Statement of Revenues, Expenses and Changes in Net Position as an expense and as donated commodities revenue (nonoperating revenue).

<u>Taxes</u>--Property taxes are levied each September on the assessed value listed as of the prior January 1, for all real and personal property in the County. The billings are considered due upon receipt by the taxpayer; however, the actual date is based on a period ending 30 days after the tax bill mailing. Property taxes collected are recorded as revenues in the fiscal year for which they were levied. All taxes collected are initially deposited into the General Fund and then transferred to the appropriate fund. The property tax rates assessed for the year ended June 30, 2020 were \$0.672 per \$100 valuation for real property and \$0.672 per \$100 valuation for tangible personal property. Motor vehicle tax was \$0.635 for \$100 valuation of motor vehicles.

The District levies a utility gross receipts license tax in the amount of 3% of the gross receipts derived from furnishing, within the County, of telephonic and telegraphic communications services, cablevision services, electric power, water and natural, artificial and mixed gas.

<u>Budgetary Process</u>--The District's budgetary process accounts for certain transactions on a basis other than GAAP of the United States of America. The major differences between the budgetary basis and the GAAP basis are:

Revenues are recorded when received in cash (budgetary) as opposed to when susceptible to accrual (GAAP).

Expenditures are recorded when paid in cash (budgetary) as opposed to when susceptible to accrual (GAAP).

<u>Interfund Activity</u>--Exchange transactions between funds are reported as revenues in the seller funds and as expenditures/expenses in the purchaser funds. Flows of cash or goods from one fund to another without a requirement for repayment are reported as interfund transfers. Interfund transfers are reported as other financing sources/uses in governmental funds and after nonoperating revenues/expenses in proprietary funds. Repayments from funds responsible for particular expenditures/expenses to the funds that initially paid for them are not presented on the financial statements.

## Note C--Cash, Cash Equivalents and Investments

District funds are required to be deposited and invested under the terms of a depository contract pursuant to Kentucky Revised Statutes ("KRS") 160.570 and 702 Kentucky Administrative Regulations ("KAR") 3:090. The depository bank holds for safekeeping with the District's third party agent approved pledged securities in an amount sufficient to protect District funds on a day-to-day basis during the period of the contract. The pledge of approved securities is waived only to the extent of the dollar amount of Federal Deposit Insurance Corporation ("FDIC") insurance.

Custodial credit risk for deposits is the risk that in the event of a bank failure, the District's deposits may be lost. The District's cash deposits are covered by Federal Depository Insurance up to \$250,000 per financial institution, with the remainder covered by collateral agreements and collateral held by the pledging banks' trust departments in the District's name.

Cash equivalents are funds temporarily invested in securities with an original maturity of 90 days or less.

Cash and cash equivalents at June 30, 2020 consisted of the following:

	Bank		Book	
	Balance			Balance
First Financial Bank	\$	28,468,559	\$	25,366,744
Fifth Third Bank		2,017,778		2,017,778
	\$	30,486,337	\$	27,384,522
Amounts per financial statements:		_		
Governmental funds			\$	25,334,391
Proprietary funds				964,501
Fiduciary funds				1,085,630
Total			\$	27,384,522

During the year, the District invested excess cash into short-term repurchase agreements, collateralized by U.S. Government securities and highly rated commercial paper instruments. These investments are either insured or securities are held by the pledging financial institution's trust department in the District's name. District policy limits investment in non U.S. government backed securities to no more than twenty percent of the total amount invested at any one time. Fiduciary funds utilize certificate of deposit instruments in Kenton County financial institutions at various interest rates and maturity dates. These amounts are included in the Cash and Cash Equivalents amounts on the fiduciary financial statements.

Kentucky statutes authorize the District to invest in the following:

- 1. Obligations of the United States Government and of its agencies and instrumentalities, repurchase agreements and specially approved AAA rated corporate bonds;
- 2. Bonds or certificates of indebtedness of the Commonwealth of Kentucky and of its agencies and municipalities;
- 3. Any savings and loan associations insured by an agency of the United States Government up to the amount insured:
- 4. Interest bearing deposits in national and state banks chartered in Kentucky and insured by an agency of the United States Government up to the amount so insured, and in larger amounts providing such bank shall pledge securities having a current quoted market value at least equal to any uninsured deposits.

## Note C--Cash, Cash Equivalents and Investments--Continued

As of June 30, 2020, the District had \$0 in investments

Fair Value Measurement - The District's investments are measured and reported at fair value and classified according to the following hierarchy:

- Level 1 Investments reflected prices quoted in active markets.
- Level 2 Investments reflected priced that are based on a similar observable asset either directly or indirectly, which may include inputs in markets that are not considered to be active.
- Level 3 Investments reflect prices based upon unobservable sources.

## **Note D--Capital Assets**

Capital asset activity for the year ended June 30, 2020 was as follows:

	<u>J</u>	Balance une 30, 2019		Additions		Dispositions	J	Balance une 30, 2020
Governmental activities								
Cost								
Land	\$	6,337,338					\$	6,337,338
Construction in progress		40,061,952	\$	8,319,607	\$	28,396,503		19,985,056
Land improvements		5,505,061		1,725,381		86,069		7,144,373
Buildings & building improvements		284,172,237		26,909,587		227,580		310,854,244
Technology equipment		10,853,336		1,328,938		993,440		11,188,834
Vehicles		15,604,628		1,319,568		1,878,499		15,045,697
General equipment		3,513,832		132,941		32,442		3,614,331
Total assets at historical cost	\$	366,048,384	\$	39,736,022	\$	31,614,533	\$	374,169,873
		Balance						Balance
		une 30, 2019	-	Appropriation	_	Dispositions	I.	une 30, 2020
Accumulated depreciation		une 30, 2019		epreciation		/ispositions		une 30, 2020
•	\$	2.040.572	\$	244 092	\$	66 110	\$	2 120 125
Land improvements	Ф	2,949,572	Þ	244,982	Ф	66,119	ф	3,128,435
Buildings & building improvements		107,085,593		7,921,509		118,130		114,888,972
Technology equipment		6,553,675		1,120,293		871,336		6,802,632
Vehicles		8,193,209		1,177,767		1,819,774		7,551,202
General equipment		1,979,164 126,761,213		192,689		30,911		2,140,942
Total Accumulated depreciation	\$	120,761,213	\$	10,657,240	\$	2,906,270	\$	134,512,183
Governmental Activities								
Depreciable capital assets	\$	192,887,881					\$	213,335,296
Non-depreciable capital assets		46,399,290						26,322,394
Capital Assets, net of accumulated								
depreciation	\$	239,287,171					\$	239,657,690
		Balance						Balance
	J.	une 30, 2019		Additions	Г	Dispositions	J.	une 30, 2020
Business-Type activities		00, 2010		, tagitionio				00, 2020
Cost								
Food service equipment	\$	2,934,851	\$	87,504	\$	62,042	\$	2,960,313
Vehicles		85,757		•		•		85,757
Technology equipment		17,827		14,462		1,582		30,707
Total assets at historical cost	\$	3,038,435	\$	101,966	\$	63,624	\$	3,076,777
		Balance						Balance
	J	une 30, 2019		epreciation		Dispositions	J	une 30, 2020
Accumulated depreciation	•	0.000.445	•	05.754	•	00.070	•	0.040.000
Food service equipment	\$	2,286,415	\$	95,751	\$	62,278	\$	2,319,888
Vehicles		54,252		6,408		4.500		60,660
Technology equipment		16,103		12,731	_	1,582		27,252
Total accumulated depreciation	\$	2,356,770	\$	114,890	\$	63,860	\$	2,407,800
Business-Type activities								
Capital Assets, net of accumulated								
depreciation	\$	681,665					\$	668,977

## Continued

## Note D--Capital Assets--Continued

Depreciation expense for the year ended June 30, 2020 for governmental activities by function is summarized below:

Instruction	\$ 3,189,562
Student support services	980
Instructional staff support services	9,643
District administration support services	39,838
School admin support	15,635
Business support services	21,507
Plant operation and maintenance	6,216,390
Transportation	1,162,717
Community services	 968
Total Depreciation Expense	\$ 10,657,240

## **Note E--Bonded Debt**

The original amount of each issue, the issue date, and interest rates are summarized below:

Issue	Purpose of Issue	Original Issue	Interest Rate	Final Maturity	Amount Outstanding
2009C Revenue Bonds	Refinance 2000 bond obligations	6,355,000	1.2-3.6%	8/1/2020	\$ 790,000
	Improvements at Scott High School and				
2010 Refinancing Bonds	Refinance 2002 bond obligations	19,855,000	0.5-2.5%	4/1/2022	4,105,000
2011 Revenue Bonds	Improvements at Scott High School	9,105,000	2.5-4.5%	5/1/2031	7,240,000
2012R Revenue Bonds	Refinance 2004 bond obligations	43,530,000	2.5%-6.5%	6/1/2024	17,375,000
2013R Revenue Bonds	Refinance 2005 bond obligations	30,545,000	2.0-3.0%	2/1/2025	20,480,000
2013 Revenue Bonds	Scott High School Renovations	12,005,000	2.0-3.125%	5/1/2033	9,475,000
2014 Conservation Bonds	Energy Conservation Improvements	4,170,000	1.0-4.0%	2/1/2034	3,130,000
2015A Refinancing Bonds	Refinance 2009D bond obligations	8,895,000	2.0-3.0%	9/1/2029	7,185,000
	Refinance 2006A, 2006B & 2006C bond				
2015B Refinancing Bonds	obligations	14,445,000	2.0-3.0%	10/1/2026	11,510,000
2015C Revenue Bonds	Scott High School Renovations	17,320,000	3.0-3.625%	5/1/2035	14,135,000
Bonds	Refinance 2009 bond obligations	25,190,000	2.0-4.0%	2/1/2029	23,780,000
2016 Revenue Bonds	Ft. Wright School Renovations	19,400,000	2.0-3.25%	4/1/2036	17,085,000
2017 Conservation Bonds	Energy Conservation Improvements	5,125,000	2.0-3.55%	5/1/2037	4,630,000
Bonds	Refinance 2008 Conservation bonds	2,280,000	3.00%	4/1/2028	1,870,000
2018 Revenue Bonds	Scott High School Renovations,	13,945,000	2.0-4.0%	4/1/2038	13,895,000
	Transportation Bus Garage & School				
	Entry Renovations				
2020 Revenue Bonds	School Safety & Security Renovations	12,850,000	1.50 -3.0 %	5/1/2040	12,850,000
Total					169,535,000
Unamortized Bond Premit	ım				1,830,131
Bonds Payable, Net					\$ 171,365,131

#### Note E--Bonded Debt--Continued

Bonds payable activity for the year ended June 30, 2020 was as follows:

	Balance June 30, 2019	Increases	Decreases	Balance June 30, 2020	Amounts Due in One Year
2009B Revenue Bonds	\$ 295,000		\$ (295,000	0)	
2009C Revenue Bonds	1,550,000		(760,000	790,000	\$ 790,000
2010R Revenue Bonds	6,090,000		(1,985,000	0) 4,105,000	2,025,000
2011 Revenue Bonds	7,470,000		(230,000	7,240,000	240,000
2012R Revenue Bonds	21,560,000		(4,185,000	0) 17,375,000	4,190,000
2013R Revenue Bonds	22,880,000		(2,400,000	20,480,000	2,455,000
2013 Revenue Bonds	9,865,000		(390,000	9,475,000	500,000
2014 Energy Bonds	3,310,000		(180,000	3,130,000	180,000
2015A Refinancing Bonds	7,530,000		(345,000	7,185,000	345,000
2015B Refinancing Bonds	12,335,000		(825,000	0) 11,510,000	845,000
2015C Revenue Bonds	14,810,000		(675,000	0) 14,135,000	695,000
2016R Refinancing Bonds	24,665,000		(885,000	23,780,000	900,000
2016 Revenue Bonds	17,675,000		(590,000	0) 17,085,000	600,000
2017 Energy Bonds	4,740,000		(110,000	0) 4,630,000	115,000
2017R Refinancing Bonds	2,075,000		(205,000	1,870,000	210,000
2018 Revenue Bonds	13,920,000		(25,000	0) 13,895,000	25,000
2020 Revenue Bonds		\$ 12,850,000		12,850,000	80,000
:	\$ 170,770,000	\$ 12,850,000	\$ (14,085,000	0) \$ 169,535,000	\$ 14,195,000

The District, through the General Fund (including utility taxes) and the SEEK Capital Outlay Fund is obligated to make bond payments in amounts sufficient to satisfy debt service requirements on bonds issued by the Kenton County Fiscal Court and the Kenton County School District Finance Corporation to construct school facilities.

Bondholders are protected against default by a mechanism whereby the Commonwealth of Kentucky would withhold state SEEK payments and remit required debt service payments directly to the debt service paying agent.

The District entered into "participation agreements" with the Kentucky School Facility Construction Commission ("KSFCC"). The KSFCC was created by the Kentucky General Assembly for the purpose of assisting local school districts in meeting school construction needs. The table below sets forth the amount to be paid by the District and the KSFCC for each year until maturity of all bond issues. The liability for the total bond amount remains with the District and, as such, the total principal has been recorded in the financial statements.

#### Note E--Bonded Debt--Continued

The bonds may be called prior to maturity and redemption premiums are specified in each issue. As of June 30, 2020 the total bond principal and interest due was \$169,535,000 and \$38,586,774, respectively. Assuming no bonds are called prior to scheduled maturity, the minimum obligations of the District, including amounts to be paid by the KSFCC, at June 30, 2020 for debt service (principal and interest) are as follows:

	Kenton C Board of Ed	•	Kentucky Sch Construction C	_	Total	Total
	Principal	Interest	Principal			Interest
2021	\$12,267,981	\$4,354,785	\$1,927,019	\$657,376	Principal \$14,195,000	\$5,012,161
2022	12,571,425	4,069,072	1,948,575	615,041	14,520,000	4,684,113
2023	12,891,554	3,746,363	1,998,446	563,063	14,890,000	4,309,426
2024	13,242,923	3,419,487	2,052,077	509,433	15,295,000	3,928,920
2025	13,632,106	3,027,886	1,367,894	453,309	15,000,000	3,481,195
2026-2030	47,552,575	9,806,597	6,332,425	1,695,877	53,885,000	11,502,474
2031-2035	23,754,841	3,940,369	5,880,159	787,743	29,635,000	4,728,112
2036-2040	10,517,419	850,235	1,597,581	90,138	12,115,000	940,373
	\$146,430,824	\$33,214,794	\$23,104,176	\$5,371,980	169,535,000	\$38,586,774
Plus Unamor	tized Premiums	_			1,830,131	
Total School	Revenue Bonds				\$171,365,131	

## **Note F--Capital Lease Obligations**

The District leases several buses and office copiers under long-term capital leases. Future minimum lease payments are as follows:

Years Ending June 30	Amount
2021	\$ 1,228,821
2022	1,200,860
2023	1,157,906
2024	1,134,336
2025	955,506
2026-2030	 2,247,695
Total	7,925,124
Less amounts representing interest	 (788,234)
Present Value of Minimum Lease Payments	7,136,890
Capital lease obligations, due within one year	(1,043,599)
Capital lease obligations, due after one year	\$ 6,093,291
Leased property under capital leases at June 30, 2020 consists of:	
Equipment	\$ 10,993,999
Less accumulated depreciation	(3,922,945)
Net property under capital lease	\$ 7,071,054

## **Note G--Commitments Under Operating Leases**

The District entered into a five-year operating lease for office and parking space on June 1, 2016. Annual lease payments for 2020 were \$108,144 and will continue at that rate through May, 2021. A second five-year operating lease was entered into for other office space on July 1, 2017. Annual lease payments under this lease during 2020 were \$173,790. In accordance with the terms of the lease, annual payments under the second lease increase three percent (3%) each year through June 30, 2022. Both leases contain an open-ended option to renew.

Minimum future lease payments as of June 30, 2020, are as follows:

Year Ending June 30	Amount
2021 2022	278,136 184,734
Total	\$ 462,870

## Note H--On-Behalf Payments

For the year ended June 30, 2020, total payments of \$37,200,225 were made for life insurance, health insurance, Teacher's Retirement System matching, administrative and technology fees by the Commonwealth of Kentucky (the "Commonwealth") on behalf of the District. This amount also includes \$2,763,808 related to the KSFCC debt service payments contributed by the Commonwealth. These payments were recognized as on-behalf payments and are recorded in the appropriate revenue and expense accounts on the District-wide statement of activities and in the governmental funds statement of revenues, expenditures and changes in fund balances. In addition, for the year ended June 30, 2020, total payments of \$431,157 for the items noted above were made by the Commonwealth on behalf of the District for the proprietary fund.

## **Note I--Retirement Plans**

The District's employees are provided with two pension plans, based on each position's college degree requirement. The County Employees Retirement System Non-Hazardous ("CERS") covers employees whose position does not require a college degree or teaching certification. The Teachers' Retirement System ("TRS") covers positions requiring teaching certification or otherwise requiring a college degree.

#### General information about the County Employees Retirement System Non-Hazardous

Plan description--Employees whose positions do not require a degree beyond a high school diploma are covered by the CERS, a cost-sharing multiple-employer defined benefit pension plan administered by the Kentucky Retirement System, an agency of the Commonwealth. Under the provisions of the Kentucky Revised Statute ("KRS") Section 61.645, the Board of Trustees of the Kentucky Retirement System administers CERS and has the authority to establish and amend benefit provisions. The Kentucky Retirement System issues a publicly available financial report that includes financial statements and required supplementary information for CERS. That report may be obtained from http://kyret.ky.gov.

Benefits provided--CERS provides retirement, health insurance, death and disability benefits to Plan employees and beneficiaries. Employees are vested in the plan after five years' service. For retirement purposes, employees are grouped into three tiers, based on hire date:

Tier 1	Participation date Unreduced retirement Reduced retirement	Before September 1, 2008 27 years service of 65 years old At least 5 years service and 55 years old AT least 25 years service and any age
Tier 2	Participation date Unreduced retirement	September 1, 2008 - December 31, 2013 At least 5 years service and 65 years old Or age 57+ and sum of service years plus age equal 87
	Reduced retirement	At least 10 years service and 60 years old
Tier 3	Participation date	After December 31, 2013
	Unreduced retirement	At least 5 years service and 65 years old Or age 57+ and sum of service years plus age equal 87
	Reduced retirement	Not available

Cost of living adjustments are provided at the discretion of the General Assembly. Retirement is based on a factor of the number of years' service and hire date multiplied by the average of the highest five years' earnings. Reduced benefits are based on factors of both of these components.

Contributions--Required contributions by the employee are based on the tier:

	Required Contribution			
Tier 1	5%			
Tier 2	5% + 1% for insurance			
Tier 3	5% + 1% for insurance			

#### **General Information About the Teachers' Retirement System**

Plan description--Teaching certified employees of the District and other employees whose positions require at least a college degree are provided pensions through the TRS - a cost-sharing multiple-employer defined benefit pension plan with a special funding situation established to provide retirement annuity plan coverage for local school districts and other public educational agencies in the Commonwealth. TRS was created by the 1938 General Assembly and is governed by Chapter 161 Section 220 through Chapter 161 Section 990 of the KRS. TRS is a blended component unit of the Commonwealth and therefore is included in the Commonwealth's financial statements. TRS issues a publicly available financial report that can be obtained at https://trs.ky.gov.

Benefits provided--For employees who have established an account in a retirement system administered by the Commonwealth prior to July 1, 2008, employees become vested when they complete five (5) years of credited service. To qualify for monthly retirement benefits, payable for life, employees must either:

- 1.) Attain age fifty-five (55) and complete five (5) years of Kentucky service, or
- 2.) Complete 27 years of Kentucky service.

Employees that retire before age 60 with less than 27 years of service receive reduced retirement benefits. Non-university employees with an account established prior to July 1, 2002 receive monthly payments equal to two (2) percent (service prior to July 1, 1983) and two and one-half (2.5) percent (service after July 1, 1983) of their final average salaries for each year of credited service. New employees (including second retirement accounts) after July 1, 2002 will receive monthly benefits equal to 2% of their final average salary for each year of service if, upon retirement, their total service less than ten years. New employees after July 1, 2002 who retire with ten or more years of total service will receive monthly benefits equal to 2.5% of their final average salary for each year of service, including the first ten years. In addition, employees who retire July 1, 2004 and later with more than 30 years of service will have their multiplier increased for all years over 30 from 2.5% to 3.0% to be used in their benefit calculation. Employees hired on or after July 1, 2008, will receive monthly benefits equal to the average of their top three salary years multiplied by a sliding scale rate from 1.7% up to 2.5% based on years of service up to 30 years. Beyond 30 years of service, the rate increases to 3.0%.

Final average salary is defined as the member's five (5) highest annual salaries for those with less than 27 years of service. Employees at least age 55 with 27 or more years of service may use their three (3) highest annual salaries to compute the final average salary. TRS also provides disability benefits for vested employees at the rate of sixty (60) percent of the final average salary. A life insurance benefit, payable upon the death of a member, is \$2,000 for active contributing employees and \$5,000 for retired or disabled employees.

Cost of living increases are one and one-half (1.5) percent annually. Additional ad hoc increases and any other benefit amendments must be authorized by the General Assembly.

Contributions--Contribution rates are established by Kentucky Revised Statutes ("KRS"). Non-university employees are required to contribute 12.855% of their salaries to the System.

The Commonwealth, as a non-employer contributing entity, pays matching contributions at the rate of 13.105% of salaries for local school district and regional cooperative employees hired before July 1, 2008 and 14.105% for those hired after July 1, 2008. For local school district and regional cooperative employees whose salaries are federally funded, the employer contributes 16.105% of salaries. If an employee leaves covered employment before accumulating five (5) years of credited service, accumulated employee pension contributions plus interest are refunded to the employee upon the member's request.

## Pension Liabilities, Pension Expense, and Deferred Outflows of Resources and Deferred Inflows of Resources Related to Pensions

At June 30, 2020, the District reported a liability for its proportionate share of the net pension liability for CERS. The District did not report a liability for the District's proportionate share of the net pension liability for TRS because the Commonwealth of Kentucky provides the pension support directly to TRS on behalf of the District. The amount recognized by the District as its proportionate share of the net pension liability, the related Commonwealth support, and the total portion of the net pension liability that was associated with the District were as follows:

District's proportionate share of the CERS net pension liability \$ 53,235,083

Commonwealth's proportionate share of the TRS net pension liability associated with the District

267,672,165

\$ 320,907,248

The net pension liability for each plan was measured as of June 30, 2019, and the total pension liability used to calculate the net pension liability was determined by an actuarial valuation as of that date.

The District's proportion of the net pension liability for CERS was based on the actual liability of the employees and former employees relative to the total liability of the System as determined by the actuary. At June 30, 2019, the District's proportion was 0.756928% percent.

For the year ended June 30, 2020, the District recognized pension expense of \$9,857,507 related to CERS and \$20,592,511 related to TRS. The District also recognized revenue of \$20,143,809 for TRS support provided by the Commonwealth.

At June 30, 2020, the District reported deferred outflows of resources and deferred inflows of resources related to pensions from the following sources:

	Deferred Outflows of Resources		_	Deferred Inflows of Resources		
Differences between expected and actual experience	\$	1,359,251		\$	224,932	
Changes of assumptions		5,387,995				
Net difference between projected and actual						
earnings on pension plan investments		1,021,905			1,880,077	
Changes in proportion and differences						
between District contributions and proportionate						
share of contributions		874,449				
District contributions subsequent to the						
measurement date		3,712,732				
Total	\$	12,356,332	=	\$	2,105,009	

An amount of \$3,712,732 reported as deferred outflows of resources related to pensions resulting from District contributions subsequent to the measurement date will be recognized as a reduction of the net pension liability in the year ended June 30, 2020. Other amounts reported as deferred outflows of resources and deferred inflows related to pensions will be recognized in pension expense as follows:

Year Ending June 30:		
	_	
2020	\$ 4,231,616	
2021	1,633,222	
2022	612,869	
2023	60,884	

Continued

Actuarial assumptions--The total pension liability in the June 30, 2019 actuarial valuation was determined using the following actuarial assumptions, applied to all periods included in the measurement:

	CERS	TRS
Inflation	2.30%	3.00%
Projected Salary increases	3.30 - 11.55%	3.50 - 7.30%
Investment rate of return, net of investment expense and		
inflation	6.25%	7.50%

For CERS, the mortality table used for active members is RP-2000 Combined Mortality Table projected with Scale BB to 2013 (multiplied by 50% for males and 30% for females).

For TRS, mortality rates were based on the RP-2000 Combined Mortality Table for Males or Females, as appropriate, with adjustments for mortality improvements based on a projection of Scale BB to 2025 set forward two years for males and one year for females.

For CERS, the long-term expected rate of return was determined by using a building-block method in which bestestimate ranges of expected future real rate of returns are developed for each asset class. The ranges are combined by weighting the expected future real rate of return by the target asset allocation percentage. The target allocation and best estimates of arithmetic real rate of return for each major asset class are summarized in the tables below.

Asset Class	Target <u>Allocation</u>	Long-Term Expected Real Rate of Return
U.S. Equity	18.75%	4.30%
International Equity	18.75%	4.80%
Private Equity	10.00%	6.65%
Specialty Credit/High Yield	15.00%	2.60%
Core Bonds	13.50%	1.35%
Cash	1.00%	0.20%
Real Estate	5.00%	4.85%
Opportunistic	3.00%	2.97%
Real Return	15.00%	4.10%
Total	100.0%	

For TRS, the long-term expected return on plan assets is reviewed as part of the regular experience studies prepared every five years. The most recent analysis, performed for the period covering fiscal years 2011 through 2015, is outlined in a report dated November 19, 2016. the long-term expected rate of return on pension plan investments was determined using a log-normal distribution analysis in which best-estimate ranges of expected future real rates of return (expected returns, net of pension plan investment expense and inflation) are developed for each major asset class. These ranges are combined to produce the long-term expected rate of return by weighting the expected future real rates of return by the target asset allocation percentage and by adding expected inflation. The target allocation and best estimates of arithmetic real rates of return for each major asset class, as provided by TRS's investment consultant, are summarized in the following table:

Asset Class	Target Allocation	Long-Term Expected Real Rate of Return
U.S. Equity	40.00%	4.20%
International Equity	22.00%	5.20%
Fixed Income	15.00%	1.20%
Additional Categories*	8.00%	3.30%
Real Estate	6.00%	3.80%
Private Equity	7.00%	6.30%
Cash	2.00%	0.90%
Total	100.0%	

<sup>\*</sup> Includes High Yield, Non-US Development Bonds and Private Credit Strategies

Discount rate--For CERS, the discount rate used to measure the total pension liability was 6.25%. The projection of cash flows used to determine the discount rate assumed that contributions from plan employees and employers will be made at statutory contribution rates. Projected inflows from investment earnings were calculated using the long-term assumed investment return of 7.50%. The long-term investment rate of return was applied to all periods of projected benefit payments to determine the total pension liability.

For TRS, the discount rate used to measure the total pension liability was 7.50%. The projection of cash flows used to determine the discount rate assumed that plan member contributions will be made at the current contribution rates and the employer contributions will be made at the actuarially determined contribution rates, adjusted by 95%, for all fiscal years in the future. Based on those assumptions, the pension plan's fiduciary net position was projected to be available to make all projected future benefit payments of current plan members. Therefore, the long term expected rate of return on pension plan investments was applied to all period of projected benefit payments to determine the total pension liability. The change in the discount rate from the 4.49% used in 2017 disclosure reports is considered a change in actuarial assumptions or other inputs under GASB 68.

Sensitivity of CERS and TRS proportionate share of net pension liability to changes in the discount rate—The following table presents the net pension liability of the District, calculated using the discount rates selected by each pension system, as well as what the District's net pension liability would be if it were calculated using a discount rate that is 1-percentage-point lower or 1-percentage-point higher than the current rate:

	1% Decrease	Current Discount Rate	1% Increase
CERS District's proportionate share	5.25%	6.25%	7.25%
of net pension liability	\$ 66,581,990	\$ 53,235,083	\$42,110,566
TRS District's proportionate share	6.50%	7.50%	8.50%
of net pension liability	-	-	-

Pension plan fiduciary net position--Detailed information about the pension plan's fiduciary net position is available in the separately issued financial reports of both CERS and TRS.

## Note J--Post Employment Benefits Other Than Pensions

The District's employees are provided with two pension plans, based on each position's college degree requirement. The County Employees Retirement System Non-Hazardous ("CERS") covers employees whose position does not require a college degree or teaching certification. The Teachers' Retirement System ("TRS") covers positions requiring teaching certification or otherwise requiring a college degree.

#### County Employee Retirement System Non-Hazardous OPEB Plan

Employees whose positions do not require a degree beyond a high school diploma are provided OPEBs through CERS, a cost-sharing multiple-employer defined benefit OPEB plan administered by the Kentucky Retirement System, an agency of the Commonwealth. The plan provides health insurance benefits to plan members. The Kentucky Retirement System issues a publicly available financial report that includes financial statements and required supplementary information for CERS. That report may be obtained from <a href="https://kyret.ky.gov">https://kyret.ky.gov</a>.

The state reports a liability, deferred outflows of resources and deferred inflows of resources, and expense as a result of its statutory requirement to contribute to the TRS Medical Insurance and Life Insurance Plans. The following information is about the CERS plans:

#### **Medical Insurance Plan**

Plan description – Kentucky Revised Statute ("KRS") Section 61.645 requires CERS to provide post-employment healthcare benefits to eligible members and dependents. The CERS Non-hazardous Insurance Fund is a cost-sharing multiple-employer defined benefit Other Postemployment Benefits ("OPEB") plans for members that cover all regular full-time members employed in non-hazardous duty positions of any state department, board, agency, county, city, school board, and any additional eligible local agencies electing to participate. The plans provide for health insurance benefits to plan members. OPEB may be extended to beneficiaries of plan members under certain circumstances. Under the provisions of the KRS Section 61.645, the Board of Trustees of the Kentucky Retirement System administers CERS and has the authority to establish and amend benefit provisions.

Benefits provided--CERS health insurance, death and disability benefits to Plan employees and beneficiaries. Employees are vested in the plan after five years' service. Participating employees become eligible to receive the health insurance benefit after at least 180 months of service. Death benefits are provided for both death after retirement and death prior to retirement. Death benefits after retirement are \$5,000 in lump sum. Five years' service is required for death benefits prior to retirement and the employee must have suffered a duty-related death. The decedent's beneficiary will receive the higher of the normal death benefit and \$10,000 plus 25% of the decedent's monthly final rate of pay and any dependent child will receive 10% of the decedent's monthly final rate of pay up to 40% for all dependent children. Five years' service is required for nonservice-related disability benefits.

To be eligible for medical benefits, the member must have retired either for service or disability. The CERS Non-hazardous Insurance Fund offers coverage to members under the age of 65 through the Kentucky Employees Health Plan administered by the Kentucky Department of Employee Insurance. For medical insurance purposes, employees are grouped into three tiers, based on hire date:

Tier 1	Participation date Medical Benefit	Before July 1, 2003  Based on yrs of service and type of service KRS pays a percentage of the monthly contribution rate
	Participation date	July 1, 2003 - August 31, 2008 At least 10 years of service
	Medical Benefit	\$10 per month for each year of earned service without regard to a maximum dollar amount; adjusted annually
Tier 2	Participation date	September 1, 2008 - December 31, 2013 At least 15 years of service
	Medical Benefit	\$10 per month for each year of earned service without regard to a maximum dollar amount; adjusted by 1.5% annually
Tier 3	Participation date	After December 31, 2013
	Medical Benefit	September 1, 2008 - December 31, 2013 At least 15 years of service \$10 per month for each year of earned service without regard to a maximum dollar amount; adjusted by 1.5% annually

Contributions – Required contributions by the employee are based on the following tier:

	Required Contribution	
Tier 1	None	
Tier 2	1%	
Tier 3	1%	

# OPEB Liabilities, OPEB Expense, and Deferred Outflows of Resources and Deferred Inflows of Resources Related to OPEBs

At June 30, 2020, the Kenton County School District reported a liability of \$12,728,009 for its proportionate share of the collective net OPEB liability that reflected a reduction for state OPEB support provided to the District. The collective net OPEB liability was measured as of June 30, 2019, and the total OPEB liability used to calculate the collective net OPEB liability was based on a projection of the District's long-term share of contributions to the OPEB plans relative to the projected contributions of all participating employers, actuarially determined. At June 30, 2019, the District's proportion was 0.756739 percent.

The amount recognized by the District as its proportionate share of the OPEB liability was \$12,728,009 for employees participating in CERS as of June 30, 2020.

For the year ended June 30, 2020, the District recognized OPEB expense of \$1,218,876. At June 30, 2020, the District reported deferred outflows of resources and deferred inflows of resources related to OPEBs from the following sources:

	Deferred Outflows of Resources		=	Deferred Inflows of Resources	
Differences between expected and actual experience				\$	3,840,335
Changes of assumptions	\$	3,766,336			25,185
Net difference between projected and actual					
earnings on pension plan investments		83,838			649,160
Changes in proportion and differences					
between District contributions and proportionate					
share of contributions		241,092			21,176
District contributions subsequent to the					
measurement date		915,671	_		
Total	\$	5,006,937	_	\$	4,535,856

Of the total amount reported as deferred outflows of resources related to OPEB, \$915,671 resulting from District contributions subsequent to the measurement date and before the end of the fiscal year will be included as a reduction of the collective net OPEB liability in the year ended June 30, 2020. Other amounts reported as deferred outflows of resources and deferred inflows of resources related to OPEB will be recognized in the District's OPEB expense as follows:

Year Ending June 30:			
2020	\$	(48,990)	
2021		(48,990)	
2022		130,750	
2023		(213,680)	
2024		(224, 199)	
Thereafter		(39,481)	

Actuarial assumptions – The total OPEB liability in the June 30, 2019 actuarial valuation was determined using the following actuarial assumptions, applied to all periods included in the measurement:

Inflation	2.30%
Discount Rate	5.68%
Municipal Bond Index Rate	3.13%
Investment Rate of Return	6.25%
Projected Salary increases	3.30 - 11.55%
Actuarial Cost Method	Entry Age Normal
Asset Valuation Method	20% of the difference between the market value of assets
	and the expected actuarial value of the assets is recognized
Healthcare trend rates:	
Under 65	7.50% at 1/1/2019 decreasing to 4.05%
	over a period of 13 years
Ages 65 and Older	5.10% at 1/1/2019 decreasing to 4.05%
_	over a period of 11 years
Mortality	RP-2000 Combined Mortality Table, projected to 2013 with
	Scale BB (set back 1 year for females)

Discount rate--For CERS, the discount rate used to measure the total OPEB liability was 5.68%. The projection of cash flows used to determine the discount rate assumed that contributions from plan employees and employers will be made at statutory contribution rates. Projected inflows from investment earnings were calculated using the long-term assumed investment return of 6.25%. The long-term investment rate of return was applied to all periods of projected benefit payments to determine the total OPEB liability.

Sensitivity of CERS proportionate share of net OPEB liability to changes in the discount rate—The following table presents the net pension liability of the District, calculated using the discount rates selected by each pension system, as well as what the District's net pension liability would be if it were calculated using a discount rate that is 1-percentage-point lower or 1-percentage-point higher than the current rate:

1% Decrease		Current Discount Rate	1% Increase	
CERS discount rate District's proportionate share	4.68%	5.68%	6.68%	
of net OPEB liability	\$ 17,050,296	\$12,728,009	\$ 9,166,732	

Sensitivity of the District's proportionate share of the collective net OPEB liability to changes in the healthcare cost trend rates – The following presents the District's proportionate share of the collective net OPEB liability, as well as what the District's proportionate share of the collective net OPEB liability would be if it were calculated using healthcare cost trend rates that were 1-percentage-point lower or 1-percentage-point higher than the current healthcare cost trend rates:

	Current Health Care Trend			
	1% Decrease	Rate	1% Increase	
District's proportionate share of net OPEB liability	\$ 9,465,885	\$12,728,009	\$16,683,771	

*OPEB plan fiduciary net position* – Detailed information about the OPEB plan's fiduciary net position is available in the separately issued KRS financial report.

## **Teachers' Retirement System OPEB Plan**

Plan description – Teaching-certified employees of the Kentucky School District are provided OPEBs through the Teachers' Retirement System of the State of Kentucky ("TRS")—a cost-sharing multiple-employer defined benefit OPEB plan with a special funding situation established to provide retirement annuity plan coverage for local school districts and other public educational agencies in the state. TRS was created by the 1938 General Assembly and is governed by Chapter 161 Section 220 through Chapter 161 Section 990 of the Kentucky Revised Statutes ("KRS"). TRS is a blended component unit of the Commonwealth of Kentucky and therefore is included in the Commonwealth's financial statements. TRS issues a publicly available financial report that can be obtained at <a href="https://trs.ky.gov/financial-reports-information">https://trs.ky.gov/financial-reports-information</a>.

The State reports a liability, deferred outflows of resources and deferred inflows of resources, and expense as a result of its statutory requirement to contribute to the TRS Medical Insurance and Life Insurance Plans. The following information is about the TRS plans:

## **Medical Insurance Plan**

Plan description – Kentucky Revised Statute 161.675 requires TRS to provide post-employment healthcare benefits to eligible members and dependents. The TRS Medical Insurance benefit is a cost-sharing multiple employer defined benefit plan with a special funding situation. Changes made to the medical plan may be made by the TRS Board of Trustees, the Kentucky Department of Employee Insurance and the General Assembly.

Benefits provided – To be eligible for medical benefits, the member must have retired either for service or disability. The TRS Medical Insurance Fund offers coverage to members under the age of 65 through the Kentucky Employees Health Plan administered by the Kentucky Department of Employee Insurance. TRS retired members are given a supplement to be used for payment of their health insurance premium. The amount of the member's supplement is based on a contribution supplement table approved by the TRS Board of Trustees. The retired member pays premiums in excess of the monthly supplement. Once retired members and eligible spouses attain age 65 and are Medicare eligible, coverage is obtained through the TRS Medicare Eligible Health Plan.

Contributions – In order to fund the post-retirement healthcare benefit, seven and one-half percent (7.50%) of the gross annual payroll of members is contributed. Three percent (3.75%) is paid by member contributions and three quarters percent (.75%) from state appropriation and three percent (3.00%) from the employer. The state contributes the net cost of health insurance premiums for members who retired on or after July 1, 2010 who are in the non-Medicare eligible group. Also, the premiums collected from retirees as described in the plan description and investment interest help meet the medical expenses of the plan.

## OPEB Liabilities, OPEB Expense, and Deferred Outflows of Resources and Deferred Inflows of Resources Related to OPEBs

At June 30, 2020, the Kenton County School District reported a liability of \$30,462,000 for its proportionate share of the collective net OPEB liability that reflected a reduction for state OPEB support provided to the District. The collective net OPEB liability was measured as of June 30, 2019, and the total OPEB liability used to calculate the collective net OPEB liability was based on a projection of the District's long-term share of contributions to the OPEB plans relative to the projected contributions of all participating employers, actuarially determined. At June 30, 2018, the District's proportion was 1.000033 percent.

The amount recognized by the District as its proportionate share of the net pension liability, the related Commonwealth support, and the total portion of the net pension liability that was associated with the District were as follows:

District's proportionate share of the TRS OPEB liability	\$ 30,462,000
Commonwealth's proportionate share of the TRS net	
OPEB liability associated with the District	24,600,000
	\$ 55,062,000

The amount recognized by the District as its proportionate share of the OPEB liability was \$30,462,000 for employees participating in TRS as of June 30, 2020.

For the year ended June 30, 2020, the District recognized OPEB expense of \$1,275,936 and revenue of \$1,463,570 for support provided by the State. At June 30, 2019, the District reported deferred outflows of resources and deferred inflows of resources related to OPEBs from the following sources:

	Deferred Outflows of Resources		_	Deferred Inflows of Resources	
Differences between expected and actual experience			9	3	7,373,000
Change in assumptions	\$	810,000			
Net difference between projected and actual					
earnings on OPEB plan investments		129,000			
Changes in proportion and differences					
between District contributions and proportionate					
share of contributions		1,257,000			623,000
District contributions subsequent to the					
measurement date		1,930,293	_		
Total	\$	4,126,293	9	6	7,996,000

Of the total amount reported as deferred outflows of resources related to OPEB, \$1,930,293 resulting from District contributions subsequent to the measurement date and before the end of the fiscal year will be included as a reduction of the collective net OPEB liability in the year ended June 30, 2020. Other amounts reported as deferred outflows of resources and deferred inflows of resources related to OPEB will be recognized in the District's OPEB expense as follows:

	Year Ending	June 30:
2020		\$(1,117,000)
2021		(1,117,000)
2022		(1,052,000)
2023		(1,064,000)
2024		(896,000)
Thereafter	r	(554,000)

Actuarial assumptions – The total OPEB liability in the June 30, 2019 actuarial valuation was determined using the following actuarial assumptions, applied to all periods included in the measurement:

Inflation	3.00%
Discount Rate	8.00%
Municipal Bond Index Rate	3.89%
Investment Rate of Return	8.00%
Single Equivalent Interest Rate	8.00%
Real Wage Growth	0.50%
Projected Salary increases	3.50% - 7.20%
Healthcare trend rates:	
Under 65	7.75% for FY 2018 decreasing to 5.0% by FY 2024
Ages 65 and Older	5.75% for FY 2018 decreasing to 5.0% by FY 2021
Medicare Part B Premiums	0.00% for FY 2018 increasing to 5.00% by FY 2030
Mortality	RP-2000 Combined Mortality Table, projected to 2025 with
	Scale BB (set forward 2 years for males and 1 year for females)

TRS mortality rates were based on the RP-2000 Combined Mortality Table projected to 2025 with projection scale BB and set forward two years for males and one year for females is used for the period after service retirement and for dependent beneficiaries. The RP-2000 Disabled Mortality Table set forward two years for males and seven years for females is used for the period after disability retirement. The remaining actuarial assumptions (e.g. initial per capita costs, health care cost trends, rate of plan participation, rates of plan election, etc.) used in the June 30, 2016 valuation were based on a review of recent plan experience done concurrently with the June 30, 2016 valuation.

The long-term expected rate of return on OPEB plan investments was determined using a log-normal distribution analysis in which best-estimate ranges of expected future real rates of return (expected returns, net of OPEB plan investment expense and inflation) are developed for each major asset class. These ranges are combined to produce the long-term expected rate of return by weighting the expected future real rates of return by the target asset allocation percentage and by adding expected inflation.

The target allocation and best estimates of arithmetic real rates of return for each major asset class, as provided by TRS's investment consultant, are summarized in the following table:

Asset Class	Target Allocation	Long-Term Expected Real Rate of Return
Clobal Equity	58.0%	5.1%
Global Equity		<b>0</b>
Fixed Income	9.0%	1.2%
Real Estate	6.5%	3.8%
Private Equity	8.5%	6.3%
Cash	1.0%	0.9%
Other Categories	17.0%	3.2%
	<u> </u>	
Total	100.0%	

Discount rate — For TRS, the discount rate used to measure the total OPEB liability was 8.00%. The projection of cash flows used to determine the discount rate assumed that contributions from plan employees and employers will be made at statutory contribution rates. Projected inflows from investment earnings were calculated using the long-term assumed investment return of 8.0%. The long-term investment rate of return was applied to all periods of projected benefit payments to determine the total OPEB liability.

Sensitivity of the District's proportionate share of net OPEB liability to changes in the discount rate—The following table presents the net pension liability of the District, calculated using the discount rates selected by each pension system, as well as what the District's net pension liability would be if it were calculated using a discount rate that is 1-percentage-point lower or 1-percentage-point higher than the current rate:

	1% Decrease	Current Discount Rate	1% Increase
TRS Discount Rate	7.00%	8.00%	9.00%
District's proportionate share of net OPEB liability	\$ 36,086,000	\$30,462,000	\$25,751,000

Sensitivity of the District's proportionate share of the collective net OPEB liability to changes in the healthcare cost trend rates – The following presents the District's proportionate share of the collective net OPEB liability, as well as what the District's proportionate share of the collective net OPEB liability would be if it were calculated using healthcare cost trend rates that were 1-percentage-point lower or 1-percentage-point higher than the current healthcare cost trend rates:

		<b>Current Health Care Trend</b>	
	1% Decrease	Rate	1% Increase
District's proportionate share of net OPEB liability	\$ 24,798,000	\$30,462,000	\$37,427,000

OPEB plan fiduciary net position--Detailed information about the OPEB plan's fiduciary net position is available in the separately issued KRS financial report.

## **TRS Life Insurance Plan**

TRS administers a Life Insurance Plan for eligible active and retired members per Kentucky Revised Statute 161.655. The TRS Life Insurance Plan is a cost-sharing multiple employer defined benefit plan with a special funding situation. The plan is entirely funded by the state. Changes to the Plan may be made by the TRS Board of Trustees and the General Assembly.

Benefit provided – The TRS Life Insurance Plan provides a life insurance benefit of \$5,000 payable for members who retire based on service or disability. Active members may receive a \$2,000 lump sum payable. The benefit is payable to the member's estate or to a party designated by the member.

Contributions – Three hundredths of one percent (.03%) of the gross payroll of participating members is contributed by the state.

## OPEB Liabilities, OPEB Expense, and Deferred Outflows of Resources and Deferred Inflows of Resources Related to OPEBs

At June 30, 2020, the District did not report a liability for its proportionate share of the collective net OPEB liability for life insurance benefits because the State of Kentucky provides the OPEB support directly to TRS on behalf of the District. The amount recognized by the District as its proportionate share of the OPEB liability, the related State support and the total portion of the net OPEB liability that was associated with the District were as follows:

State's proportionate share of the OPEB liability - Life Insurance \$ 571,000

District's proportionate share of the net OPEB Liability - Life Insurance - \$ 571,000

For the year ended June 30, 2020, the District recognized OPEB expense of \$102,717 and revenue of \$24,164 for support provided by the state. At June 30, 2020 the District did not have any net OPEB liability, deferred outflows or deferred inflows related to the collective net OPEB liability for life insurance Benefits.

Actuarial assumptions – The total OPEB liability in the June 30, 2019 actuarial valuation was determined using the following actuarial assumptions, applied to all periods included in the measurement:

Investment Rate of Return	7.50%, net of OPEB Plan Investment Expense, including inflation
Projected Salary Increases	3.50 - 7.20%, including inflation
Inflation Rate	3.00%
Real wage growth	0.50%
Wage Inflation	3.50%
Municipal Bond Index Rate	3.50%
Discount Rate	7.50%
Single Equivalent Interest Rate	7.50%, net of OPEB Plan Investment Expense, including inflation

Mortality rates were based on the RP-2000 Combined Mortality Table projected to 2025 with projection scale BB and set forward two years for males and one year for females is used for the period after service retirement and for dependent beneficiaries. The RP-2000 Disabled Mortality Table set forward two years for males and seven years for females is used for the period after disability retirement.

The long-term expected rate of return on OPEB plan investments was determined using a log-normal distribution analysis in which best-estimate ranges of expected future real rates of return (expected returns, net of OPEB plan investment expense and inflation) are developed for each major asset class. These ranges are combined to produce the long-term expected rate of return by weighting the expected future real rates of return by the target asset allocation percentage and by adding expected inflation.

The long-term expected rate of return on OPEB plan investments was determined using a log-normal distribution analysis in which best-estimate ranges of expected future real rates of return (expected returns, net of OPEB plan investment expense and inflation) are developed for each major asset class. These ranges are combined to produce the long-term expected rate of return by weighting the expected future real rates of return by the target asset allocation percentage and by adding expected inflation.

The target allocation and best estimates of arithmetic real rates of return for each major asset class, as provided by TRS' investment consultant, are summarized in the following table:

		Long- Term Expected
Asset Class	Target Allocation	Real Rate of Return
Acces of the control	741100441011	<u> </u>
U.S. Equity	40.00%	4.30%
International Equity	23.00%	5.20%
Fixed Income	18.00%	1.20%
Real Estate	6.00%	3.80%
Private Equity	5.00%	6.30%
Other Additional Categories	6.00%	3.20%
Cash	2.00%	0.90%
Total	100.0%	

Discount rate--The discount rate used to measure the State's total OPEB liability for life insurance was 7.5%. The projection of cash flows used to determine the discount rate assumed that the employer contributions will be made at statutorily required rates. Based on those assumptions, the OPEB plan's fiduciary net position was projected to be available to make all projected future benefit payments of current plan members. Therefore, the long-term expected rate of return on OPEB plan investments was applied to all periods of projected benefit payments to determine the total OPEB liability.

OPEB plan fiduciary net position--Detailed information about the OPEB plan's fiduciary net position is available in the separately issued TRS financial report.

#### Note K--Undivided Interest in the Ignite Institute

On July 1, 2019, the District acquired an undivided interest in the Ignite Institute ("Ignite"), which is a regional high school at the Roebling Innovation Center in Boone County, Kentucky which provides regional programs.

The District has agreed to contribute \$475,000 annually to Ignite to ensure its balance budget and contribute additional funds for any unforeseen costs needed to be incurred beyond the budget. The District is responsible for the transportation costs of the students in its district, and has contributed 26 initial staff. The District is entitled to 50% of the revenues raised for Ignite to offset its financial obligations. The District does not own any of the fixed assets of Ignite.

Continued

## Note K--Undivided Interest in the Ignite Institute--Continued

The agreement is in effect until either party desires to terminate its participation, a written notice is required two full school years prior to its termination process. If the other party desires termination, the District has the right to purchase the furniture, fixtures, equipment, and inventory at Ignite and to lease the premises at fair market rent for the purpose of continuing the program at Ignite.

The District has recorded its undivided interest in Ignite in its Academy Fund.

### **Note L--Contingencies**

## **Grant Fund Approval**

The District receives funding from federal, state, and local government agencies and private contributions. These funds are to be used for designated purposes only. For government agency grants, if the grantor's review indicates that the funds have not been used for the intended purpose, the grantors may request a refund of monies advanced or refuse to reimburse the District for its disbursements. The amount of such future refunds and unreimbursed disbursements, if any, is not expected to be significant. Continuation of the District's grant programs is predicated upon the grantors' satisfaction that the funds provided are being spent as intended and the grantors' intent to continue the programs.

#### Note M--Insurance and Related Activities

The District is exposed to various forms of loss of assets associated with the risks of fire, personal liability, theft, vehicular accidents, errors and omissions, fiduciary responsibility, etc. Each of these risk areas are covered through the purchase of commercial insurance. The District has purchased certain policies which are retrospectively rated, which includes workers' compensation insurance.

#### **Note N--Risk Management**

The District is exposed to various risks of loss related to torts; theft of, damage to, and destruction of assets; errors and omissions; injuries to employees; and natural disasters. To obtain insurance for workers' compensation, errors and omissions, and general liability coverage, the District participates in the Kentucky School Boards Insurance Trust Liability Insurance Fund. These public entity risk pools operate as common risk management and insurance programs for all school districts and other tax supported educational agencies of Kentucky who are members of the Kentucky School Boards Association. The District pays an annual premium to each fund for coverage.

The District purchases unemployment insurance through the Kentucky School Boards Insurance Trust Unemployment Compensation Fund; however, risk has not been transferred to such fund. The District purchases workers' compensation insurance from Kentucky Employers' Mutual Insurance Company. In addition, the District continues to carry commercial insurance for all other risks of loss. Settled claims resulting from these risks have not exceeded commercial insurance coverage in any of the past three fiscal years.

## **Note O--Deficit Operating/Fund Balances**

There are no funds of the District that currently have a deficit fund balance.

#### **Note P--COBRA**

Under COBRA, employers are mandated to notify terminated employees of available continuing insurance coverage. Failure to comply with this requirement may put the District at risk for a substantial loss (contingency).

#### Note Q--Transfer of Funds

The following transfers were made during the year.

Type	From Fund	To Fund	Purpose		Amount
Operating	General	Special revenue	KETS General Fund Match	\$	268,203
Operating	General	Debt service	Debt service		787,498
Operating	Capital Outlay	Construction	SFCC Cash		2,048
Operating	Capital Outlay	Debt service	Debt service		108,821
Operating	Capital Outlay	General Fund	Capital Funds Transfer		1,180,551
Operating	Building	Debt service	Debt service		15,441,041
Operating	Special Revenue	Academy	State CTE Grants Funds		271,531
Operating	General	Academy	Academy Operating Costs		1,893,685
Operating	Special Revenue	General Fund	Indirect Cost		65,902
			Total	¢.	20.019.280
			rotai	\$	20,019,280

#### **Note R--Commitments**

The Construction Fund cash balance at June 30, 2020 was \$6,923,347. The District has contract and materials purchase commitments on active construction projects in the following amounts:

School Security Enhancements Scott High School Phases IV & V	\$ 3,579,038 75,054
Total Construction Commitments	\$ 3,654,092

#### **NOTE S--Recent GASB Pronouncements**

The GASB has issued several reporting standards that will become effective for fiscal year 2021 and later years' financial statements.

Statement No. 84, *Fiduciary Activities*, establishes criteria for identifying fiduciary activities of all state and local governments.

Statement No. 87, *Leases*, the objective of which is to better meet the information needs financial statement users by improving accounting and financial reporting for leases by governments.

Statement No. 89, Accounting for Interest Incurred before the End of a Construction Period, this Statement requires that interest cost incurred before the end of a construction period be recognized as an expense in the period in which the cost is incurred for financial statements prepared using the economic resources management focus. Thus, interest cost incurred before the end of a construction period will not be included in the historical cost of a capital asset reported in a business-type activity or enterprise fund.

Statement No. 90, Majority Equity Interests-an amendment of GASB Statements No. 14 and No. 61, the primary objective of this statement is to improve the consistency and comparability of reporting a government's majority equity interest in a legally separate organization and to improve the relevance of financial statement information of certain component units.

Statement No. 91, *Conduit Debt Obligations*, the primary objectives of this statement are to provide a single method of reporting conduit debt obligations by issuers and eliminate diversity in practice associated with (1) commitments extended by issuers, (2) arrangements associated with conduit debt obligations, and (3) related note disclosures.

#### NOTE S--Recent GASB Pronouncements--Continued

Statement No. 92, *Omnibus 2020*, the objectives of this statement are to enhance comparability in accounting and financial reporting and to improve the consistency of authoritative literature by addressing practice issues that have been identified during implementation and application of certain GASB Statements. This statement addresses a variety of topics.

Statement No. 93, *Replacement of Interbank Offered Rates*, the objective of this statement is to address accounting and financial reporting implication that result from the replacement of LIBOR.

Statement No. 95, *Postponement of the Effective Dates of Certain Authoritative Guidance*, the primary objective of this statement is to provide temporary relief to governments and other stakeholders in light of the COVID-19 pandemic. That objective is accomplished by postponing the effective dates of certain provisions in Statements and Implementation Guides that first became effective or are scheduled to become effective for periods beginning after June 15, 2018, and later.

Statement No. 96, Subscription-Based Information Technology Arrangements, this statement provides guidance on the accounting and financial reporting for subscription-based information technology arrangements ("SBITAs") for government end users (governments). This Statement (1) defines a SBITA; (2) establishes that a SBITA results in a right-to-use subscription asset—an intangible asset—and a corresponding subscription liability; (3) provides the capitalization criteria for outlays other than subscription payments, including implementation costs of a SBITA; and (4) requires note disclosures regarding a SBITA. To the extent relevant, the standards for SBITAs are based on the standards established in Statement No. 87, Leases, as amended.

Statement No. 97, Certain Component Unit Criteria, and Accounting and Financial Reporting for Internal Revenue Code Section 457 Deferred Compensation Plans—an amendment of GASB Statements No. 14 and No. 84, and a supersession of GASB Statement No. 32, the primary objectives of this statement are to (1) increase consistency and comparability related to the reporting of fiduciary component units in circumstances in which a potential component unit does not have a governing board and the primary government performs the duties that a governing board typically would perform; (2) mitigate costs associated with the reporting of certain defined contribution pension plans, defined contribution other postemployment benefit ("OPEB") plans, and employee benefit plans other than pension plans or OPEB plans (other employee benefit plans) as fiduciary component units in fiduciary fund financial statements; and (3) enhance the relevance, consistency, and comparability of the accounting and financial reporting for Internal Revenue Code (IRC) Section 457 deferred compensation plans (Section 457 plans) that meet the definition of a pension plan and for benefits provided through those plans

The District is currently evaluating the impact that will result from adopting these GASB standards and is therefore unable to disclose the impact that adopting these standards will have on the District's financial position and the results of its operations when the standards are adopted.

#### Note T--Impact of COVID-19

In March 2020, the World Health Organization declared the spread of the Coronavirus Disease ("COVID-19") as a worldwide pandemic. The COVID-19 pandemic is having significant effects on global markets, supply chains, businesses, and communities. Specific to the District, COVID-19 may impact various parts of its 2021 operations and financial results. Management believes the District is taking appropriate actions to mitigate the negative impact. However, the full impact of COVID-19 is unknown and cannot be reasonably estimated as these events are still developing.

Continued


## Note T--Impact of COVID-19--Continued

The District moved to nontraditional instruction from March 16, 2020 though the end of the school year. In response to COVID-19, governmental assistance allocated to the District included the following:

- 1) Federal CARES Act funding totaling \$1,431,801 were awarded to the District through the Kentucky Department of Education, of which none was expended and recognized as grant revenue in fiscal year ending June 30, 2020. A portion of the funds is to be allocated to eligible private schools as well. The awarded funds are available to draw in the fiscal year ending June 30, 2021 for eligible expenditures. These funds are approved for expenditures that are necessary to maintain the operation and continuity of services in local educational agencies and continuing to employ existing staff of the local educational agency.
- 2) Federal CARES Act funds totaling \$245,612 were awarded to the District through the Kentucky Department of Education, of which none was expended and recognized as grant revenue in fiscal year ending June 30, 2020. A portion of the funds is to be allocated to eligible private schools as well. The awarded funds are available to draw in the fiscal year ending June 30, 2021 for eligible expenditures. These funds are approved for expenditures that support remote learning and the District's food service operations.

## **Note U--Subsequent Events**

In preparing these financial statements, management of the District has evaluated events and transactions for potential recognition or disclosure through November 13, 2020, the date the financial statements were available to be issued.



### KENTON COUNTY SCHOOL DISTRICT STATEMENT OF REVENUES, EXPENDITURES AND CHANGES IN FUND BALANCE Budget and Actual

### General Fund

For The Year Ended June 30, 2020

	Budgeted	l Amounts		Variance with Final Budget Favorable
	Original	Final	Actual	(Unfavorable)
Revenues				
From local sources Property taxes	\$ 39,024,798	\$ 42,100,000	\$ 42,129,256	\$ 29,256
Motor vehicle taxes	5,400,000	5,500,000	5,359,877	(140,123)
Utilities taxes	5,650,000	5,650,000	5,741,282	91,282
Tuition and fees	142,500	142,500	152,740	10,240
Earnings on investments	400,034	500,034	478,070	(21,964)
Other local revenues	1,064,000	1,064,000	936,374	(127,626)
State sources	,,,,,,,,,	1,201,200	222,01	(:=:,:=:)
SEEK	43,549,473	41,764,470	41,905,677	141,207
On-behalf revenues	, ,	, ,	33,537,664	33,537,664
Restricted state revenues	485,000	455,000	502,983	47,983
Federal - indirect	250,000	290,000	336,718	46,718
Total Revenues	95,965,805	97,466,004	131,080,641	33,614,637
Expenditures				
Instruction	56,771,947	55,292,728	77,855,722	(22,562,994)
Support services:				
Student	7,260,256	7,202,074	9,247,541	(2,045,467)
Instruction staff	2,956,744	3,049,347	3,981,525	(932,178)
District administration	2,071,147	2,126,147	2,126,848	(701)
School administration	7,198,929	7,104,711	9,768,293	(2,663,582)
Business	2,425,588	2,445,777	3,030,182	(584,405)
Plant operation and maintenance	13,115,660	12,787,143	13,105,962	(318,819)
Student transportation	9,257,137	9,177,137	10,107,407	(930,270)
Community service activities	2,718	2,718	50	2,668
Debt service	1,186,995	1,186,995	1,186,995	
Contingency	8,723,463	10,008,743		10,008,743
Total Expenditures	110,970,584	110,383,520	130,410,525	(20,027,005)
Excess (deficit) of revenues over expenditures	(15,004,779)	(12,917,516)	670,116	13,587,632
Other Financing Sources (Uses)				
Proceeds from sale of fixed assets		150,000	199,939	49,939
Proceeds from Bond Sale (Leases)			1,291,046	1,291,046
Operating transfers in	986,633	1,036,606	1,626,339	589,733
Operating transfers out	(1,062,498)	(2,947,329)	(2,949,386)	(2,057)
Total Other Financing Sources (Uses)	(75,865	(1,760,723)	167,938	1,928,661
Net Change in Fund Balance	(15,080,644)		838,054	
Fund Balance, July 1, 2019		·	18,073,079	
Fund Balance, June 30, 2020	\$ (15,080,644)	\$ (14,678,239)	\$ 18,911,133	

### KENTON COUNTY SCHOOL DISTRICT STATEMENT OF REVENUES, EXPENDITURES AND CHANGES IN FUND BALANCE

### Budget and Actual Special Revenue Fund

For The Year Ended June 30, 2020

	Budgete	d Amounts		Variance with Final Budget Favorable
	Original	Final	Actual	(Unfavorable)
Revenues				
Other local revenues		\$ 119,243	\$ 138,121	\$ 18,878
State sources				
Restricted state revenues	\$ 4,272,007	4,237,169	4,089,479	(147,690)
Federal - indirect	5,488,597	6,020,065	5,951,367	(68,698)
Total Revenues	9,760,604	10,376,477	10,178,967	(197,510)
Expenditures				
Instruction	6,860,918	7,213,484	7,224,029	(10,545)
Support services:				,
Student	300,332	92,062	260,890	(168,828)
Instruction staff	1,146,745	1,381,322	1,174,366	206,956
School administration	104,476			
Plant operation and maintenance	96,344	164,440	79,230	85,210
Student transportation		-	22,853	(22,853)
Community service activities	1,135,863	1,141,009	1,060,271	80,738
Education Specific	335,074	321,480	288,098	33,382
Total Expenditures	9,979,752	10,313,797	10,109,737	204,060
Excess (deficit) of revenues over				
expenditures	(219,148)	62,680	69,230	6,550
Other Financing Sources (Uses)				
Operating transfers in	275,000	268,203	268,203	
Operating transfers out	(55,852)	(330,883)	(337,433)	(6,550)
Total Other Financing Sources (Uses)	219,148	(62,680)	(69,230)	(6,550)
Net Change in Fund Balance	-	-	-	-
Fund Balance, July 1, 2019			<u> </u>	
Fund Balance, June 30, 2020	\$ -	\$ -	\$ -	

Schedule of the District's Proportionate Share of the Net Pension Liability \*\*Teachers Retirement System

**Kenton County School District** 

June 30, 2020

	2014-15	2015-16	2016-17	2017-18	2018-19	2019-20
District's proportion of the net pension liability	None	None	None	None	None	None
District's proportionate share of the net pension liability	0\$	0\$	0\$	0\$	0\$	0\$
Commonwealth's proportion of the net pension liability associated with the District	1.9568%	1.9559%	1.9466%	1.9495%	1.9912%	1.9618%
Commonwealth's proportionate share of the net pension liability associated with the District	\$ 402,114,109	\$ 455,140,342	\$ 574,248,216	\$ 526,022,122	\$ 254,678,297	\$ 267,672,165
Total	\$ 402,114,109	\$ 455,140,342	\$ 574,248,216	\$ 526,022,122	\$ 254,678,297	\$ 267,672,165
District's covered employee payroll	\$ 57,147,377	\$ 61,049,646	\$ 61,542,779	\$ 62,415,878	\$ 63,929,795	\$ 64,392,008
District's proportionate share of the net pension liability	None	None	None	None	None	None
Commonwealth's proportionate share of the net pension liability as a percentage of the District's covered payroll	703.64%	745.52%	933.09%	842.77%	398.37%	415.69%
Plan fiduciary net position as a percentage of the total pension liability	45.5907%	55.3000%	54.6000%	39.8300%	%0008	28.8000%

Note: This schedule is intended to show information for ten years. Additional years will be displayed as they become available.

Schedule of the District Contributions
\*\*Teachers Retirement System

Kenton County School District

June 30, 2020

	2014-15	2015-16	2016-17	2017-18	2018-19	2019-20
Contractually required contributions	ı <del>⇔</del>	. ↔	. ↔	. ↔		ı <del>⇔</del>
Contributions in relation to the contractually required contributions						
Contribution deficiency (excess)	↔	₩.	↔	↔	€	₩
District's covered payroll	\$ 57,147,377	\$ 61,049,646	\$ 61,542,779	\$ 62,415,878	\$ 63,929,795	\$ 64,392,008
Contributions as a percentage of covered-employee payroll	%0000.0	0.0000%	%0000.0	%0000.0	0.0000	0.0000%

Note: This schedule is intended to show information for ten years. Additional years will be displayed as they become available.

Schedule of the District's Proportionate Share of the Net OPEB Liability \*\*Teachers Retirement System - Medical Insurance Fund

# **Kenton County School District**

June 30, 2020

	2017-18	2018-19	2019-20
District's proportion of the net OPEB liability	1.025238%	1.000033%	1.040797%
District's proportionate share of the net OPEB liability	\$ 36,558,000	\$ 34,698,000	\$ 30,462,000
Commonwealth's proportion of the net OPEB liability associated with the District	0.837475%	0.861820%	84.051800%
Commonwealth's proportionate share of the net OPEB liability associated with the District	29,863,000	29,903,000	24,600,000
Total	\$ 66,421,000	\$ 64,601,000	\$ 55,062,000
District's covered employee payroll	\$ 62,415,878	\$ 63,929,795	\$ 64,392,008
District's proportionate share of the net OPEB liability	\$ 36,558,000	\$ 34,698,000	\$ 30,462,000
Commonwealth's proportionate share of the net OPEB liability as a percentage of the District's covered payroll	47.85%	46.77%	38.20%
Plan fiduciary net position as a percentage of the total pension liability	21.18%	25.50%	32.58%

Note: This schedule is intended to show information for ten years. Additional years will be displayed as they become available.

Schedule of the District OPEB Contributions
\*\*Teachers Retirement System - Medical Insurance Fund

# **Kenton County School District**

June 30, 2020

		2017-18		2018-19		2019-20	
Contractually required contributions	↔	\$ 1,823,422	↔	\$ 1,916,935	↔	\$ 1,930,293	
Contributions in relation to the contractually required contributions		1,823,422		1,916,935		1,930,293	
Contribution deficiency (excess)	↔		↔		·		
District's covered payroll	↔	\$ 60,780,735	↔	\$ 63,897,822	↔	\$ 64,392,008	
Contributions as a percentage of covered-employee payroll		3.0000%		3.0000%		2.9977%	

Note: This schedule is intended to show information for ten years. Additional years will be displayed as they become available.

Notes to Required Supplementary Information - Teachers Retirement System

### **Kenton County School District**

Year Ended June 30, 2020

### Pension:

### **Changes of Benefit Terms**

2020 None

2019 None

2018 None

2017 None

2016 None

### **Changes of Assumptions**

2020	The municipal bond index rate decreased from 3.89% to 3.50%
2019	The municipal bond index rate increased from 3.56% to 3.89%
	The discount rate increased from 4.49% to 7.5%
2018	The municipal bond index rate increased from 3.01% to 3.56%
	The discount rate increased from 4.20% to 4.49%
2017	The municipal bond index rate decreased from 3.82% to 3.01%
	The discount rate decreased from 4.88% to 4.20%
2016	The municipal bond index rate decreased from 4.35% to 3.82%

### **Medical Insurance Plan**

### **Changes of Benefit Terms**

2020 None

2019 None

2018 With the passage of House Bill 471, the eligibility for non-single subsidies (NSS) for the KEHP-participating members who retired prior to July 1, 2010 is restored, but the State will only finance, via its KEHP "shared responsibility" contributions, the costs of the NSS related to those KEHP-participating members who retired on or after July 1, 2010

### **Changes of Assumptions**

2020 The municipal bond index rate decreased from 3.89% to 3.50%

Health Care Cost Trends for Under Age 65 decreased from 7.75% to 7.50%

Health Care Cost Trends for Ages 65 and Older decreased from 5.75% to 5.50%

Health Care Cost Trends for Medicare Part B Premiums increased from 0.00% to 2.63%

2019 The municipal bond index rate increased from 3.56% to 3.89%

Health Care Costs Trends for Medicare Part B Premiums decreased from 1.02% to 0.00%

2018 None

### Life Insurance Plan

### **Changes of Benefit Terms**

2020 None

2019 None

2018 None

### **Changes of Assumptions**

2020	The municipal bond index rate decreased from 3.89% to 3.50%
2019	The municipal bond index rate increased from 3.56% to 3.89%

2018 None

Schedule of the District's Proportionate Share of the Net Pension Liability \*\*County Employees Retirement System Non-Hazardous

## **Kenton County School District**

June 30, 2020

•	()	2014-15		2015-16		2016-17		2017-18	2018-19	2019-20
District's proportion of the net pension liability	J	0.7483600%		0.7137440%		0.7175922%		0.730802%	0.747597%	0.756928%
District's proportionate share of the net pension liability	↔	24,280,000	↔	30,687,590	↔	35,331,499	↔	42,776,088	\$ 45,530,936	\$ 53,235,083
District's covered employee payroll	↔	16,656,667	↔	16,968,535	↔	17,847,065	↔	18,445,837	\$ 19,064,764	\$ 19,236,792
Plan fiduciary net position as a percentage of the total pension liability	w w	66.801030%		29.970000%		55.500000%		53.300000%	53.540000%	50.450000%

Note: This schedule is intended to show information for ten years. Additional years will be displayed as they become available.

Schedule of the District Contributions
\*\*County Employees Retirement System Non-Hazardous

## Kenton County School District

June 30, 2020

		2014-15		2015-16		2016-17		2017-18		2018-19		2019-20
Contractually required contributions	↔	2,944,080	↔	2,943,161	↔	3,365,129	↔	3,425,254	↔	3,113,580	↔	3,712,733
Contributions in relation to the contractually required contributions		2,944,080		2,943,161		3,365,129		3,425,254		3,113,580		3,712,733
Contribution deficiency (excess)	↔		↔		↔		↔		↔		s	
District's covered payroll	↔	16,656,667	↔	16,968,535	↔	17,847,065	↔	18,445,837	↔	19,064,764	↔	19,236,792
Contributions as a percentage of covered-employee payroll		17.675%		17.345%		18.855%		18.569%		16.332%		19.300%

Note: This schedule is intended to show information for ten years. Additional years will be displayed as they become available.

Schedule of the District's Proportionate Share of the Net OPEB Liability \*\*County Employees Retirement System Non-Hazardous

# **Kenton County School District**

June 30, 2020

		2017-18		2018-19		2019-20
District's proportion of the net OPEB liability		0.730802%		0.747575%		0.756739%
District's proportionate share of the net OPEB liability	↔	14,691,620	↔	13,273,046	<del>\$</del>	12,728,009
District's covered employee payroll	↔	18,537,507	↔	19,064,764	↔	19,236,792
Plan fiduciary net position as a percentage of the total pension liability		52.40%		57.62%		60.44%

Note: This schedule is intended to show information for ten years. Additional years will be displayed as they become available.

Schedule of the District OPEB Contributions
\*\*County Employees Retirement System Non-Hazardous

# **Kenton County School District**

June 30, 2020

		2017-18		2018-19		2019-20	
Contractually required contributions	↔	871,263	↔	1,002,807	↔	915,671	
Contributions in relation to the contractually required contributions		871,263		1,002,807		915,671	
Contribution deficiency (excess)	↔		↔		မှ		
District's covered payroll	↔	18,537,507	↔	19,064,764	↔	19,236,792	
Contributions as a percentage of covered-employee payroll		4.700%		5.260%		4.760%	

Note: This schedule is intended to show information for ten years. Additional years will be displayed as they become available.

Notes to Required Supplementary Information - County Employee Retirement System

### **Kenton County School District**


Year Ended June 30, 2020

### **Changes of Benefit Terms**

- 2020 None
- 2019 None
- 2018 None
- 2017 None
- 2016 None

### **Changed of Assumptions**

- 2020 Pension and OPEB the salary increase assumption changed from was changed from 3.05% to 3.30% 10.30%
  - OPEB single discount rate changed from 5.85% to 5.68%
- 2019 Pension and OPEB the salary increases assumption was changed from 2.00% to 3.05% OPEB, the single discount rate changed from 5.84% to 5.85%\
- 2018 Pension and OPEB the assumed investment return was changed from 7.50% to 6.25%; the prince inflation assumption was changed from 3.25% to 2.40%, which also resulted in a 0.95% decrease in the salary increase assumption at all years of service; and the payroll growth assumption (applicable for the amortization of unfunded actuarial accrued liabilities) was changed from 4.00% to 2.00%.
  - OPEB the single discount rate changed from 6.89 to 5.84%.
- 2017 None
- Pension -the assumed investment rate of return was decreased from 7.75% to 7.50%; the assumed rate of inflation was reduced from 3.50% to 3.25%; the assumed rate of wage inflation was reduced from 1.00% to 0.75%; payroll growth assumption was reduced from 4.50% to 4.00%; and the assumed rates of retirement, withdrawal, and disability were updated to more accurately reflect experience.





### Kenton County School District Combining Statement of Fiduciary Net Position June 30, 2020

	Dixi Hig	Dixie Heights High School		Scott High School	Simo High	Simon Kenton High School	Kenton County Academies of Innovation and Technology	Turk	Turkey Foot Middle School	Twenho	Twenhofel Middle School	W N	Woodland Middle School
<b>Assets</b> Cash	↔	112,343	↔	88,861	↔	297,060		↔	24,193	↔	164,771	↔	45,666
Accounts Receivable		2,015							546				
Total Assets	↔	114,358	↔	88,861	↔	297,060	٠ &	↔	24,739	↔	164,771	↔	45,666
Liabilities													
Accounts Payable	<del>⇔</del>	35,530	↔	2,600	↔	120		↔	141				
Due to Student Groups		78,828		86,261		296,940			24,598	↔	164,771	↔	45,666
Total Liabilities	↔	\$ 114,358	↔	88,861	↔	297,060	· \$	↔	24,739	↔	164,771	↔	45,666

Continued

# Kenton County School District Combining Statement of Fiduciary Net Position--Continued June 30, 2020

	s N	Summit View Academy	Northern Kentucky Youth Development Center		Beechgrove Elementary	J.A. Ele	J.A. Caywood Elementary	For	Fort Wright Elementary	A P	Kenton Elementary	E	Piner Elementary
<b>Assets</b> Cash	↔	113,530	\$ 32	324 \$	29,805		14,797	↔	12,806	↔	18,102	↔	28,588
Accounts Receivable													
Total Assets	↔	113,530 \$		324 \$	29,805	↔	14,797	<del>\$</del>	12,806	↔	18,102	↔	28,588
Liabilities													
Accounts Payable													
Due to Student Groups	↔	113,530	\$ 32	324 \$	29,805	↔	14,797	↔	12,806	↔	18,102	↔	28,588
Total Liabilities	↔	113,530	\$ 32	324 \$	29,805	\$	14,797 \$	↔	12,806 \$	↔	18,102	↔	28,588

Kenton County School District
Combining Statement of Fiduciary Net Position--Continued
June 30, 2020

	С.	R.C. Hinsdale	S I	River Ridge	Rylar	Ryland Heights	E ⊓	Taylor Mill	Whit	White's Tower		
Assets		Elementary		Elementary		Elementary		Elementary		Elementary		Otals
Cash	↔	9,804	↔	25,742	↔	38,730	↔	37,356	↔	23,152	↔	1,085,630
Accounts Receivable												2,561
Total Assets	↔	9,804	↔	25,742	↔	38,730	↔	37,356	↔	23,152	↔	\$ 1,088,191
Liabilities												
Accounts Payable											↔	38,391
Due to Student Groups	↔	9,804	↔	25,742 \$	↔	38,730	↔	37,356	<del>∨</del>	23,152		1,049,800
Total Liabilities	↔	9,804	<del>v</del>	25,742	↔	38,730	↔	37,356	<del>s</del>	23,152	↔	1,088,191

See Independent Auditors' Report

Kenton County School District Combined Statement of Revenues, Expenses and Changes in Due To Student Groups - Activity Funds Year Ended June 30, 2020

	Dixie Higl	Dixie Heights High School	S High	Scott igh School	Simor High	Simon Kenton High School	Kenton County Academies of Innovation and Technology		Turkey Foot Middle School		Twenhofel Middle School	Wool	Woodland Middle School
Revenues from student activities	↔	317,996	<b>↔</b>	265,839	↔	482,371		<del>∨</del>	114,645	\$ 5:	182,840	₩	84,905
Non-instructional expenses		320,083		291,718		464,921	\$ 1,753	-    - 	136,913	<u>0</u>	159,085		69,399
Excess (deficit) of revenue over expenditures		(2,087)		(25,879)		17,450	(1,753)	53)	(22,268)	(8)	23,755		15,506
Due to student groups, June 30, 2019		80,915		112,140		279,490	1,753	53	46,866	ا ايو	141,016		30,160
Due to student groups, June 30, 2020	↔	78,828	8	86,261	↔	296,940	₩	₩	24,598	&    	164,771	<b>₽</b>	45,666

-74-

Continued

Kenton County School District Combined Statement of Revenues, Expenses and Changes in Due To Student Groups - Activity Funds-- Continued Year Ended June 30, 2020

	Sun	Summit View Academy	Northern Kentucky Youth Development Center	Bee	Beechgrove Elementary	J.A. ( Eler	J.A. Caywood Elementary	Fort	Fort Wright Elementary	E K	Kenton Elementary	Ele	Piner Elementary
Revenues from student activities	↔	188,300		↔	60,576	↔	30,089	↔	56,098	<del>v)</del>	45,115	↔	50,693
Non-instructional expenses		174,205			48,827		27,154		54,699		48,267		51,256
Excess (deficit) of revenue over expenditures		14,095			11,749		2,935		1,399		(3,152)		(563)
Due to student groups, June 30, 2019		99,435 \$	\$ 324		18,056		11,862		11,407		21,254		29,151
Due to student groups, June 30, 2020	↔	113,530 \$	\$ 324	↔	29,805	↔	14,797	↔	12,806	<del>\$</del>	18,102	<del>s</del>	28,588

-22-

Kenton County School District Combined Statement of Revenues, Expenses and Changes in Due To Student Groups - Activity Funds--Continued Year Ended June 30, 2020

	H 월	R.C. Hinsdale Elementary	Rive	River Ridge Elementary	Ryland Heights Elementary	eights ıtary	Tay	Taylor Mill Elementary	Whit Ele	White's Tower Elementary		Totals
Revenues from student activities	↔	64,400	↔	55,884	↔	30,629	↔	26,851	↔	20,158	↔	2,077,389
Non-instructional expenses		62,037		60,111		52,677		24,352		23,795		2,071,252
Excess (deficit) of revenue over expenditures		2,363		(4,227)		(22,048)		2,499		(3,637)		6,137
Due to student groups, June 30, 2019		7,441		29,969		60,778		34,857		26,789		1,043,663
Due to student groups, June 30, 2020	$\boldsymbol{\omega}$	9,804	↔	25,742	ઝ	38,730	↔	37,356	↔	23,152	$\boldsymbol{\omega}$	23,152 \$ 1,049,800

### **Kenton County School District**

### Statement of Revenues, Expenditures and Changes in Fund Balance and Due To Student Groups Dixie Heights High School Year Ended June 30, 2020

Activity	Due To Student Group June 30, 2019	Da	ecpt/JV	Disb/JV	Tran	sfers, Net	Stude	ue To nt Group 30, 2020
CBI - Community Based Ed	\$ 297				ITali	Siers, Net		
Academic Team	φ 297 172	\$	491	\$ (395)			\$	393
Mock Trial Team	58		360	(530)	Φ	4		2
Odyssey of the Mind Team	218		1,000	(992)	\$	4		70
Scott Scholarship	210		280	(335)				163
Student Enrichment	24,728		13,334	(13,334)		(2.202)		40.400
Brandon Stamm Mem Scholarship	24,720		9,441	(12,687)		(3,362)		18,120
JC Ruf Scholarship	43		600	(600)				40
Youth Service Center	5,283		100	(4.400)				43
Faculty	926		100	(1,199)				4,184
,	140		482	(438)				970
Faculty Flower Fund	140		228	(300)				68
Start Up Cash	407		4,400	(4,400)				
Art Club	427							427
Band	33		31,626	(22,387)				9,272
BETA Club	1,134		375	(56)				1,453
Choir Club	9		198	(198)				9
Drama Club	2,766		3,019	(9,143)		3,362		4
Drug Free Club	146		455	(165)				436
FBLA Club			2,510	(2,495)				15
FEA Club	6							6
German NHS	74			(60)				14
Ham Radio Tech Club	279		300	` '				579
IMPACT Club	4,171							4,171
Jr Class Dance/Activities	11,395			(458)				10,937
NHS Club	2,004		2,050	(723)				3,331
Social Norms Club	104		,	(26)				78
Student Council	5,051		13,995	(14,104)				4,942
Spanish NHS	1,384		. 0,000	(288)				1,096
Yearbook Club	1,869		3,750	(50)				5,569
Sr Class Dance/Activities	525		10,016	(7,359)		(4)		3,178
S.T.L.P. Club	627		10,010	(1,000)		(-)		627
Gaming Club	9							9
Forensics Team	283		5,560	(5,743)				100
Random Acts of Kindness	141		3,300	(3,743)				141
Dixie Scholars Club	313		415	(260)				368
FFA	010		587	(360)				587
Athletics, General	14,969			(151 207)				2,023
Bowling Fund Raising	22		138,261	(151,207)				
Girls BK Fund Raising	36							22
			45.000	(40.570)				36
Cheerleading Fund Raising Softball Fundraising	21 604		15,639	(13,573)				2,087
								604
Football Fund Raising	26							26
Boys Golf Fund Raising	2							2
Girls Soccer Fund Raising	425		1,880					2,305
Volleyball Fund Raising	170							170
Fees	25		46,063	(45,897)				191
Other Dist/Stu Act Income			581	(581)				
Other Athletic Activities			10,000	 (10,000)				
Totals	\$ 80,915	\$	317,996	\$ (320,083)	\$		\$	78,828

### Kenton County School District Statement of Revenues, Expenditures and Changes in Fund Balance and Due To Student Groups Scott High School

Year Ended June 30, 2020

Activity	Due To Student Group June 30, 2019	Recpt/JV	Disb/JV	Transfers, Net	Due To Student Group June 30, 2020
Academic Team	\$ 680	\$ 1	\$ (170)	Transiers, Net	\$ 511
Athletics	14,992	113,644	(98,710)	\$ (25,970)	3,956
Awareness Acceptance	10	110,011	(00,7 10)	ψ (20,070)	10
Band (Marching Band)	8,257	24,005	(26,634)		5,628
Choir Club	0,201	1,079	(20,001)		1,079
Start Up Change Fund		2,500	(2,500)		1,073
Baseball		7,320	(7,320)		
Softball	2,998	9,819	(9,281)		3,536
Boys Soccer	1,053	199	(3,201)	(540)	712
Volleyball	1,060	26		(040)	1,086
Girls Soccer	325	20			325
Boys Golf	1,148				1,148
Cross Country	2,664	8,324	(6,811)		4,177
Girls Golf	2,004	0,324	(0,011)		4,177
		7 446	(0.050)	(4.400)	
Girls Basketball	1,890	7,416	(3,650)	(1,490)	4,166
Swimming & Diving	5,097	5,587	(4,862)		5,822
Boys Tennis	877	412	(574)		715
Boys Track	1,581	500			1,581
Girls Tennis	96	500			596
Bowling	126	55			181
Girls Track	1,027				1,027
Dance Team	702	760	(929)		533
Archery		11,242	(7,429)		3,813
Buddy Club	896	1,486	(1,405)		977
CBI Trips and Activities		900	(900)		
College & Career Events	29				29
Creative Writing Club	564				564
Drama	2,663	20,696	(17,194)		6,165
Fund 21/Ath. Admissions			(18,000)	18,000	
Fund 21/Student Fees	183	5,282	(5,465)		
Fund 21/Donations	150			(150)	
Fund 21/Ath. Donation		578	(10,578)	10,000	
Fund 21/Other Stud Actv		628	(628)		
Fund 21/Ath. Other Activ.		1,500	(1,500)		
Family Assistance	2,619	200	(42)		2,777
Fellowship Christian St	14				14
Class of 2019	960	(17)	(943)		
Class of 2020	11,323	4,475	(13,729)	2,000	4,069
Class of 2021	2,328	490	(1,228)	1,500	3,090
Class of 2022	500	458	(32)	1,000	1,926
Class of 2023		890	(1,000)	500	390
Flower Fund	28		( ,,		28
Forensics	574				574
German NHS	231				231
Junior Statesmen	2,800	8,803	(9,323)		2,280
Math Club	15	0,000	(0,020)		15
JROTC	128		(80)		48
National Art HS	530		(00)		530
National Honor Society	63	315			378
Science Club	100	313			
			(200)		100
Field Trips	2,985	6.040	(380)	4.450	2,605
Student Support	1,339	6,048	(7,448)	4,150	4,089
Swimming Pool	2,520	7,242	(9,520)		242
SHS Scholarship Fund	22,379		(20,000)		2,379
NHHS	169		(45)	(0.005)	124
Student Council	7,392	12,305	(1,148)	(9,000)	9,549
Summer School	300				300
Teacher Support	3,760	671	(2,260)		2,171
Totals	\$ 112,140	\$ 265,839	\$ (291,718)	\$ -	\$ 86,261

### **Kenton County School District**

### Statement of Revenues, Expenditures and Changes in Fund Balance and Due To Student Groups -Simon Kenton High School Year Ended June 30, 2020

Activity	Due To Student Group June 30, 2019	Recpt/JV	Disb/JV	Transfers, Net	Due To Student Group June 30, 2020
Academic Team		\$ 1,565	\$ (822)		\$ 743
Art Club	\$ 235	95	(40)	\$ (20)	270
Athletic	9,569	133,273	(108,252)	(11,658)	22,932
Pride Shop	6,470	2,745	(3,699)	717	6,233
Bridge Club	1,631	54	(806)		879
Change		22,100	(22,100)		
Choir Club		709		(709)	
Senior Class of 2020	1,758	7,860	(10,359)	741	
Fresh Class of 2023			(114)	500	386
Junior Class of 2021	42		(32)	500	510
Soph Class of 2022		1,501	(1,019)	(442)	40
Class of 2019	1	.,	, ,	( · ·=/	1
Community Based Class	2,828			50	2,878
Community Based Transport	1,253			00	1,253
Deb Fehler Memorial	196			(196)	1,200
		0.540	(5,474)		1,938
Drama Club	1,106	6,510	, ,	(204)	
Field Trips	2,715	2,814	(3,968)		1,561
Fine Arts Support Fund	1,526	150	(857)		819
Fire Fund	27,100				27,100
First Priority	7	154	(156)		5
French Club	150		(43)		107
Freshman Academy	7,494	3,272	(1,373)		9,393
Pioneer Pride	2,579	1,633	(1,117)	(371)	2,724
FBLA	47	2,789	(2,043)	(209)	584
Future Farmers of America	2,048	5,444	(2,973)	(246)	4,273
Faculty Fund	3,971	1,036	(1,688)	, ,	3,319
Greenhouse	6,986	690	(774)		6,902
Nat'l Art Honor Society	84	45	(75)		54
NHS	1,228	2,450	(2,462)	(20)	1,196
Rising Sun	3,000	2,400	(1,000)	(20)	2,000
Science Club	336		(1,000)		336
					200
Robert Roden Scholarship	200	4 500	(4.000)		
Scholarship	13,263	1,500	(1,900)		12,863
Scott Scholarship	40,239	13,334	(15,000)		38,573
Strides for Stephanie Homecoming	3,221 30,349	15,147	(1,000) (8,378)	(16,980)	2,221 20,138
Summer School	1,170	150	(546)	(10,300)	774
Student Incentives	21,851	13,613	(5,441)	932	30,955
Testing Fund	34,720	29,130	(1,462)	(36,431)	25,957
Yearbook	4,179		(496)	(40)	3,643
Youth Service Center	4,669	624	(1,568)	156	3,881
Archery Team	19	2,156	(848)	500	1,827
Baseball	776	38,841	(40,740)	1,124	1 4 4 0 0
Bass Fishing Team Bowling Team	3,914 3,735	780 3,852	(225)	200	4,469 5,224
Basketball - Boys	6,770	46,658	(2,563) (29,690)	(14,775)	8,963
Basketball - Girls	4,623	12,982	(13,535)	300	4,370
Cheerleading	1,041	27,493	(28,462)	(72)	.,
Cross Country/Track	3,290	3,828	(6,140)	`87 <sup>´</sup>	1,065
Dance Team	2,311	725	(757)	(245)	2,034
Football	(6,661)	42,601	(26,203)		9,737
Golf - Boys	.=-	1,655	(1,448)		207
Golf - Girls	459	173			632
Hall of Fame Soccer - Boys	15,543 363	385			15,543 748
Soccer - Girls	181	254			435
Softball	2,053	204	(388)	(20)	1,645
Swimming	1,618	9,141	(8,442)	(645)	1,672
Tennis - Boys & Girls	620	2,964	(3,097)	(87)	400
Adaptive Track	312	465	(450)	(156)	171
Unified Track			•	156	156
Track - Boys & Girls	302		(215)	(87)	
Fund 21 - Admissions		137	(137)	0.075	
Fund 21-Ath Admissions		1,000	(10,675)	9,675 51 578	
Fund 21-Other Dist/Stu Ac Fund 21-Other Ath Act		13,209 2,685	(64,787) (19,082)	51,578 16,397	
Totals	\$ 279,490	\$ 482,371	\$ (464,921)	\$ -	\$ 296,940



### KENTON COUNTY SCHOOL DISTRICT SCHEDULE OF EXPENDITURES OF FEDERAL AWARDS Year Ended June 30, 2020

Federal Grantor/Pass-through Grantor/Program or Cluster Title	Federal CFDA Number	Through Grantor's Number	Passed Through to Subrecipients	Federal Expenditures
U.S. DEPARTMENT OF AGRICULTURE				
Child Nutrition Cluster National School Lunch Program National School Lunch Program - Food Commodities School Breakfast Program Summer Food Service Program Summer Food Service Program	10.555 10.555 10.553 10.559	7750002 4002553 7760005 7690024 7740023		\$ 2,298,199 206,092 751,383 54,400 627,860
Total Child Nutrition				3,937,934
Total U.S. Department of Agriculture passed through Kentucky Department of Education				3,937,934
U.S. DEPARTMENT OF EDUCATION				
Title I Grants to Local Educational Agencies Title I Grants to Local Educational Agencies	84.010A 84.010A	3100002 - 19 3100002 - 20		321,445 1,344,867
Program Total				1,666,312
Career and Technical Education - Basic Grants to States (Perkins IV))	84.048	4621132 - 20		121,624
Program Total				121,624
Title I State Agency Program for Neglected and Delinquent Children and Youth Title I State Agency Program for Neglected and Delinquent Children and Youth	84.013 84.013	313E 313F		16,291 3,030
Program Total				19,321

Continued

# KENTON COUNTY SCHOOL DISTRICT SCHEDULE OF EXPENDITURES OF FEDERAL AWARDS - Continued Year Ended June 30, 2020

Federal Grantor/Pass-through Grantor/Program or Cluster Title	Federal CFDA Number	Through Grantor's Number	Passed Through to Subrecipients	Federal Expenditures
Special Education Cluster (IDEA) Special Education Preschool Grants (IDEA Preschool)	84 173A	3800002 - 19		46.371
Special Education Preschool Grants (IDEA Preschool)	84.173A	3800002 -20		43,391
Special Education - Grants to States (IDEA, Part B)	84.027A	3810002 - 18		57,456
Special Education - Grants to States (IDEA, Part B)	84.027A	3810002 - 19		180,276
Special Education - Grants to States (IDEA, Part b) Special Education - Special Olympics Education Programs	84.380 84.380	3610002 - 20 471F		728
Total Special Education Cluster (IDEA)				3,550,274
Supporting Effective Instruction State Grants Supporting Effective Instruction State Grants Supporting Effective Instruction State Grants	84.367A 84.367A 84.367A	3230002 - 18 3230002 - 19 3230002 - 20		1,023 27,358 356,601
Program Total				384,982
English Language Acquisition State Grants	84.365A	3300002 - 20		47,712
Program Total				47,712
Student Support & Academic Enrichment Grant (Part A) Student Support & Academic Enrichment Grant (Part A) Student Support & Academic Enrichment Grant (Part A)	84.424A 84.424A 84.424A	3420002 - 18 3420002 - 19 3420002 - 20		29,708 96,731 25,302
Program Total				151,741
Total U.S. Department of Education passed through Kentucky Department of Education				5,941,966
U.S. Department of Health & Human Services				
Every Student Succeeds Act/Preschool Development Grants	93.434	644F		10,673
Total U.S. Department of Health & Human Services passed through Kentucky Department of Education				10,673
Total Federal Expenditures			· <del>•</del>	\$ 9,890,573

See Notes to Schedule of Expenditures of Federal Awards and Independent Auditors' Report

### Kenton County School District Notes to Schedule of Expenditures of Federal Awards June 30, 2020

### Note A - Basis of Accounting

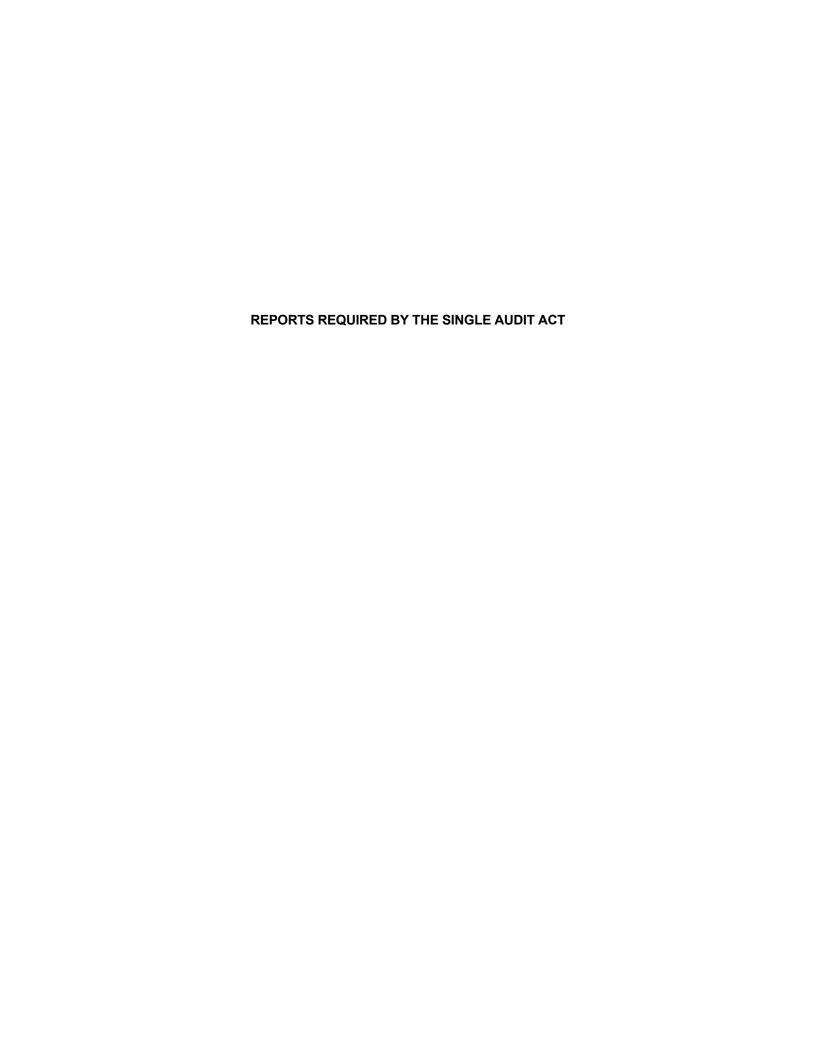
The accompanying Schedule of Expenditures of Federal Awards includes the federal grant activity of the Kenton County School District and is presented on the accrual basis of accounting. The information in this Schedule is presented in accordance with the requirements of Title 2 U.S. Code of Federal Regulations Part 200, Uniform Administrative Requirements, Cost Principles, and Audit Requirements for Federal Awards ("Uniform Guidance").

### Note B - Food Distribution

Nonmonetary assistance is reported in the Schedule at the fair value of the commodities received and disbursed. During the fiscal year ended June 30, 2020 the District received \$206,092in donated food commodities.

### Note C - Indirect Cost Rate

The District has not elected to use the 10% de minimis indirect costs rate as allowed under the Uniform Guidance.



Independent Auditors' Report on Internal Control
Over Financial Reporting and on Compliance and
Other Matters Based on an Audit of Financial
Statements Performed In Accordance with
Government Auditing Standards

Independent Auditors' Report on Internal Control Over Financial Reporting and on Compliance and Other Matters Based on an Audit of Financial Statements Performed in Accordance with Government Auditing Standards

Members of the Board Kenton County School District Fort Wright, Kentucky

We have audited, in accordance with the auditing standards generally accepted in the United States of America and the standards applicable to financial audits contained in *Government Auditing Standards* issued by the Comptroller General of the United States and the *Kentucky Public School Districts' Audit Contract and Requirements* prescribed by the Kentucky State Committee for School District Audits, the financial statements of the governmental activities, the business-type activities, each major fund, and the aggregate remaining fund information of the Kenton County School District (the "District") as of and for the year ended June 30, 2020, and the related notes to financial statements, which collectively comprise the District's basic financial statements, and have issued our report thereon dated November 13, 2020.

### **Internal Control Over Financial Reporting**

In planning and performing our audit of the financial statements, we considered the District's internal control over financial reporting (internal control) to determine the audit procedures that are appropriate in the circumstances for the purpose of expressing our opinions on the financial statements, but not for the purpose of expressing an opinion on the effectiveness of the District's internal control. Accordingly, we do not express an opinion on the effectiveness of the District's internal control.

A deficiency in internal control exists when the design or operation of a control does not allow management or employees, in the normal course of performing their assigned functions, to prevent, or detect and correct, misstatements on a timely basis. A material weakness is a deficiency, or a combination of deficiencies, in internal control, such that there is a reasonable possibility that a material misstatement of the District's financial statements will not be prevented, or detected and corrected on a timely basis. A significant deficiency is a deficiency, or a combination of deficiencies, in internal control that is less severe than a material weakness, yet important enough to merit attention by those charged with governance.

Our consideration of internal control was for the limited purpose described in the first paragraph of this section and was not designed to identify all deficiencies in internal control that might be material weaknesses or, significant deficiencies. Given these limitations, during our audit we did not identify any deficiencies in internal control that we consider to be material weaknesses. However, material weaknesses may exist that have not been identified.

### **Compliance and Other Matters**

As part of obtaining reasonable assurance about whether the District's financial statements are free from material misstatement, we performed tests of its compliance with certain provisions of laws, regulations, contracts, and grant agreements, noncompliance with which could have a direct and material effect on the determination of financial statement amounts. However, providing an opinion on compliance with those provisions was not an objective of our audit, and accordingly, we do not express such an opinion. The results of our tests disclosed no instances of noncompliance or other matters that are required to be reported under *Government Auditing Standards*.

In addition, the results of our tests disclosed no material instances of noncompliance with specific statutes or regulations identified in the *Kentucky Public School District's Audit Contract and Requirements* prescribed by the Kentucky State Committee for School District Audits.

### **Purpose of this Report**

The purpose of this report is solely to describe the scope of our testing of internal control and compliance and the results of that testing, and not to provide an opinion on the effectiveness of the District's internal control or on compliance. This report is an integral part of an audit performed in accordance with *Government Auditing Standards* in considering the District's internal control and compliance. Accordingly, this communication is not suitable for any other purpose.

Louisville, Kentucky November 13, 2020

### **Compliance and Other Matters**

As part of obtaining reasonable assurance about whether the District's financial statements are free from material misstatement, we performed tests of its compliance with certain provisions of laws, regulations, contracts, and grant agreements, noncompliance with which could have a direct and material effect on the determination of financial statement amounts. However, providing an opinion on compliance with those provisions was not an objective of our audit, and accordingly, we do not express such an opinion. The results of our tests disclosed no instances of noncompliance or other matters that are required to be reported under *Government Auditing Standards*.

In addition, the results of our tests disclosed no material instances of noncompliance with specific statutes or regulations identified in the *Kentucky Public School District's Audit Contract and Requirements* prescribed by the Kentucky State Committee for School District Audits.

### **Purpose of this Report**

The purpose of this report is solely to describe the scope of our testing of internal control and compliance and the results of that testing, and not to provide an opinion on the effectiveness of the District's internal control or on compliance. This report is an integral part of an audit performed in accordance with *Government Auditing Standards* in considering the District's internal control and compliance. Accordingly, this communication is not suitable for any other purpose.

trothman and Company

Louisville, Kentucky November 13, 2020 Independent Auditors' Report on Compliance For Each Major Program and on Internal Control Over Compliance Required by the Uniform Guidance Independent Auditors' Report on Compliance For Each Major Program and on Internal Control Over Compliance Required by the Uniform Guidance

Members of the Board Kenton County School District Fort Wright, Kentucky

### Report on Compliance for Each Major Federal Program

We have audited Kenton County School District's (the "District") compliance with the types of compliance requirements described in the *OMB Compliance Supplement* that could have a direct and material effect on its major federal program for the year ended June 30, 2020. The District's major federal program is identified in the summary of audit results section of the accompanying schedule of findings and questioned costs.

### Management's Responsibility

Management is responsible for compliance with federal statutes, regulations, and terms and conditions of the federal programs.

### Auditors' Responsibility

Our responsibility is to express an opinion on compliance for each of the District's major federal programs based on our audit of the types of compliance requirements referred to above. We conducted our audit of compliance in accordance with auditing standards generally accepted in the United States of America; the standards applicable to financial audits contained in *Government Auditing Standards*, issued by the Comptroller General of the United States; the audit requirements of *Title 2 U.S. Code of Federal Regulations Part 200, Uniform Administrative Requirements, Cost Principles, and Audit Requirements for Federal Awards* ("Uniform Guidance"); and the Kentucky Public School Districts' Audit Contract and Requirements prescribed by the Kentucky State Committee for School District Audits. Those standards and the Uniform Guidance require that we plan and perform the audit to obtain reasonable assurance about whether noncompliance with the types of compliance requirements referred to above that could have a direct and material effect on a major federal program occurred. An audit includes examining, on a test basis, evidence about the District's compliance with those requirements and performing such other procedures as we considered necessary in the circumstances.

We believe that our audit provides a reasonable basis for our opinion on compliance for the major federal program. However, our audit does not provide a legal determination of the District's compliance.

### Opinion on Each Major Federal Program

In our opinion, the District complied, in all material respects, with the types of compliance requirements referred to above that could have a direct and material effect on its major federal program for the year ended June 30, 2020.

### **Report on Internal Control Over Compliance**

Management of the District is responsible for establishing and maintaining effective internal control over compliance with the types of compliance requirements referred to above. In planning and performing our audit of compliance, we considered the District's internal control over compliance with the types of requirements that could have a direct and material effect on each major federal program to determine the auditing procedures that are appropriate in the circumstances for the purpose of expressing an opinion on compliance for its major federal program and to test and report on internal control over compliance in accordance the Uniform Guidance, but not for the purpose of expressing an opinion on the effectiveness of internal control over compliance. Accordingly, we do not express an opinion on the effectiveness of the District's internal control over compliance.


A deficiency in internal control over compliance exists when the design or operation of a control over compliance does not allow management or employees, in the normal course of performing their assigned functions, to prevent, or detect and correct, noncompliance with a type of compliance requirement of a federal program on a timely basis. A material weakness in internal control over compliance is a deficiency, or combination of deficiencies, in internal control over compliance, such that there is a reasonable possibility that material noncompliance with a type of compliance requirement of a federal program will not be prevented, or detected and corrected, on a timely basis. A significant deficiency in internal control over compliance is a deficiency, or a combination of deficiencies, in internal control over compliance with a type of compliance requirement of a federal program that is less severe than a material weakness in internal control over compliance, yet important enough to merit attention by those charged with governance.

Our consideration of internal control over compliance was for the limited purpose described in the first paragraph of this section and was not designed to identify all deficiencies in internal control over compliance that might be material weaknesses or significant deficiencies. We did not identify any deficiencies in internal control over compliance that we consider to be material weaknesses. However, material weaknesses may exist that have not been identified.

### **Purpose of this Report**

The purpose of this report on internal control over compliance is solely to describe the scope of our testing of internal control over compliance and the results of that testing based on the requirements of the Uniform Guidance. Accordingly, this report is not suitable for any other purpose.

Louisville, Kentucky November 13, 2020



Schedule of Findings and Questioned Costs

### **Kenton County School District**

Year Ended June 30, 2020

## Section I - Summary of Audit Results

- 1. The Independent Auditors' Report expresses an unmodified opinion on the financial statements of the Kenton County School District (the "District").
- 2. No significant deficiencies relating to the audit of the financial statements were reported.
- No instances of noncompliance material to the financial statements of the District were disclosed during the audit.
- 4. No significant deficiencies or material weaknesses in internal control relating to the audit of the major federal award program are reported.
- 5. The auditors' report on compliance for the major federal program of the District expresses an unmodified opinion.
- 6. There were no audit findings that are required to be reported in accordance with 2 CFR Section 200.516(a) of the Uniform Guidance.
- 7. The program tested as major program is as follows:

## Federal Grantor/Pass-through Grantor/Program or Cluster Title

## **U.S. DEPARTMENT OF EDUCATION**

#### Special Education Cluster (IDEA)

Special Education Preschool Grants (IDEA Preschool)

Special Education - Grants to States (IDEA, Part B)

Special Education - Special Olympics Education Programs

Title I Grants to Local Educational Agencies

- 8. The threshold used for distinguishing Type A programs was \$750,000.
- 9. The District qualified to be audited as a low-risk auditee.

Schedule of Findings and Questioned Costs--Continued

## **Kenton County School District**

Year Ended June 30, 2020

## Section II - Findings - Financial Statement Audit--Continued

There are no findings to be reported.

## Section III - Findings and Questioned Costs - Major Federal Programs Audit

There are no findings to be reported.



Schedule of Prior Audit Findings

#### **Kenton County School District**

Year Ended June 30, 2020

## Section II--Findings - Financial Statement Audit

### Item 2019-1 – Data Encryption

**Condition:** HIPAA (45 CFR 164.312(a)(2)(iv) and 45 CFR 164.312(e)(2)(ii)) require the encryption of student information when stored on disk, on tape, on USB drives, and on any non-volatile storage. This is called encryption of data at rest. Currently, student health information potentially rests on devices which are issued by the school and are not encrypted.

**Recommendation:** We recommend that encryption software be selected and deployed on devices which might contain relevant HIPAA-protected data.

**Current Status:** The District has implemented the auditors' recommendation. The Microsoft Windows 10 data encryption system was installed on all devices which might contain relevant HIPAA-protected data. District employees have received training on using the encryption system for private and HIPAA-protected data.

Section III--Findings and Questioned Costs - Major Federal Program Audit

None noted

#### OFFICIAL TERMS AND CONDITIONS OF BOND SALE

\$50,715,000\*

Kenton County School District Finance Corporation School Building Revenue Bonds, Series 2022 Dated February 2, 2022

SALE: January 12, 2022 at 11:30 A.M., E.T.

As advertised in conformity with Chapter 424 of the Kentucky Revised Statutes, the Secretary of the Kenton County School District Finance Corporation (the "Corporation") will until January 12, 2022, at the hour of 11:30 A.M., E.T., at the office of the Executive Director of the Kentucky School Facilities Construction, 700 Louisville Road, Frankfort, Kentucky 40601, receive sealed competitive bids for the revenue bonds (the "Bonds") herein described. To be considered, Bids must be submitted on an Official Bid Form and must be delivered to the Secretary at the address indicated on the date of sale no later than the hour indicated. Bids will be opened by the Secretary and may be accepted without further action by the Corporation's Board of Directors.

\* Subject to Permitted Adjustment increasing the issue by up to \$5,070,000 or decreasing the Bonds in an amount determined to be in the best interest of the Corporation.

### STATUTORY AUTHORITY, PURPOSE OF ISSUE AND SECURITY

The Bonds are authorized pursuant to KRS 162.120 through 162.300, 162.385 and KRS 58.180 and are issued in accordance with a Resolution of the Corporation's Board of Directors. The Bonds are revenue bonds and constitute a limited indebtedness of the Corporation payable from rental revenues derived by the Corporation from the Board under the Lease identified below.

The Bonds are being issued to finance the cost of the acquisition, construction, installation, and equipping of improvements at Scott High School and R.C. Hinsdale Elementary School (the "Project") and are secured by a statutory mortgage lien upon and a pledge of the revenues from the rental of the school buildings to the Board of Education of Kenton County School District (the "Board") under a Contract, Lease and Option (the "Lease") on a year to year basis; the first rental period ending June 30, 2022. The statutory mortgage lien securing the Bonds is limited in its application to the exact site of the Project constructed from the proceeds of the Bonds, real estate unoccupied by the Project is unencumbered. The Board has reserved the right to obtain the release of the statutory mortgage lien and revenue pledge on the site of the Project by effecting the redemption or defeasance of the proportionate part of the Bonds then outstanding as was expended on the site being released. Should the Board default in its obligations under the Lease or fail to renew the Lease, the Registered Owners of the Bonds have the right to have a receiver appointed to administer the Project under KRS 162.220; foreclosure and sale are not available as remedies.

The rental of the Project from the Corporation to the Board is to be effected under the Lease, whereunder the Project is leased to the Board for an initial period ending June 30, 2022, with an option in the Board to renew the Lease each year at rentals sufficient to provide for the principal and interest requirements on the Bonds as they become due, plus the costs of insurance, maintenance, depreciation, and bond issuance and administration expenses; the Board is legally obligated only for the initial rental period and for one year at a time thereafter each time the Lease is renewed.

Although the Board is obligated to pay the Corporation annual rentals in the full amount of the principal and interest requirements on the Bonds for each year in which the Lease is renewed, the Board has entered into the Lease in reliance upon a certain Participation Agreement by and between the Board and the Kentucky School Facilities Commission (the "Commission"). Under the terms of the Participation Agreement, the Commission has agreed to pay annually, until February 1, 2042 directly to the Paying Agent for the Bonds a stated agreed participation of approximately 2% of the debt service requirements for the Bonds herein identified until such date, subject to the constitutional restrictions limiting the commitment to the biennial; said annual amount is to be applied only to the principal and interest requirements of the Bonds so long as the Board renews the Lease. Under the Lease, the Board has pledged and assigned all of its rights under the Participation Agreement in and to the

Agreed Participation to the Corporation in order to secure the Bonds and has agreed to pay that portion of the rentals in excess of the Agreed Participation for each year in which the Lease is renewed.

#### KENTUCKY SCHOOL FACILITIES CONSTRUCTION COMMISSION

The Commission is an independent corporate agency and instrumentality of the Commonwealth of Kentucky established pursuant to the provisions of §§ 157.611 through 157.640 of the Kentucky Revised Statutes, as repealed, amended, and reenacted (the "Act") for the purpose of assisting local school districts in meeting the school construction needs of the Commonwealth in a manner which will ensure an equitable distribution of funds based upon unmet need.

The Kentucky School Facilities Construction Commission (the "Commission") is an independent corporate agency and instrumentality of the Commonwealth of Kentucky established pursuant to the provisions of §§ 157.611 through 157.640 of the Kentucky Revised Statutes, as repealed, amended, and reenacted (the "Act") for the purpose of assisting local school districts in meeting the school construction needs of the Commonwealth in a manner which will ensure an equitable distribution of funds based upon unmet need. Pursuant to the provisions of the Act, the Regulations of the State Board of Education and of the Commission, the Commission has determined that the Board is eligible for participation from the Commission in meeting the costs of the Projects and has entered into the Participation Agreement with the Board whereunder the Commission agrees to pay an Agreed Participation equal to approximately 2% of the debt service requirements each year to be applied only to the payment of the principal and interest requirements on the Bonds; provided, however, that the contractual commitment of the Commission to pay the annual Agreed Participation is limited to the biennial budget period of the Commonwealth, with the first such biennial period terminating on June 30, 2022. The right is reserved in the Commission to terminate the commitment to pay the Agreed Participation every two years thereafter. The obligation of the Commission to make payments of the Agreed Participation shall be automatically renewed each two years for a period of two years unless the Commission shall give notice of its intention not to participate not less than sixty days prior to the end of the biennium; however, by execution of the Participation Agreement, the Commission has expressed its present intention to continue to pay the Agreed Participation in each successive biennial budget period until the retirement of all of the Bonds, but such execution does not obligate the Commission to do so.

## ADDITIONAL PARITY BONDS FOR COMPLETION OF PROJECT

The Corporation has reserved the right and privilege of issuing additional bonds from time to time payable from the income and revenues of the Project and secured by the same statutory mortgage lien and pledge of revenues, but only if and to the extent the issuance of such additional parity bonds may be necessary to pay the costs, for which funds are not otherwise available, of completing the construction of the Project in accordance with the plans and specifications of the architect in charge of the Project, which plans have been completed, approved by the Commissioner of the Department of Education and by the Board of Education, and filed in the office of the Secretary of the Corporation, and the issuance thereof shall be approved by the proper agents of the State Department of Education as required by law, and a Supplemental Contract, Lease and Option shall have been entered into, whereunder the annual rental payments during the life of such additional bonds.

### BOND MATURITIES, PRIOR REDEMPTION PROVISIONS AND PAYING AGENT

The Bonds shall be in denominations in multiples of \$5,000 within the same maturity, bear interest from February 2, 2022, payable on August 1, 2022, and semiannually thereafter and shall mature as to principal on February 1 in each of the years as follows:

<b>MATURITY</b>	AMOUNT*	<b>MATURITY</b>	AMOUNT*
February 1, 2023	\$ 135,000	February 1, 2033	\$2,855,000
February 1, 2024	135,000	February 1, 2034	2,930,000
February 1, 2025	145,000	February 1, 2035	3,005,000
February 1, 2026	2,415,000	February 1, 2036	3,085,000
February 1, 2027	2,465,000	February 1, 2037	3,165,000
February 1, 2028	2,520,000	February 1, 2038	3,250,000
February 1, 2029	2,580,000	February 1, 2039	3,335,000
February 1, 2030	2,645,000	February 1, 2040	3,420,000
February 1, 2031	2,715,000	February 1, 2041	3,515,000
February 1, 2032	2,785,000	February 1, 2042	3,615,000

The Bonds maturing on or after February 1, 2030, are subject to redemption prior to their stated maturities on any date falling on or after February 1, 2029, in such order of maturities as the Corporation may determine (less than all of a single maturity to be selected by lot), in whole or in part, upon notice of such prior redemption being given by the Paying Agent by regular United States Mail to the registered Owners of the Bonds so selected not less than thirty days prior to the date of redemption, upon terms of the face amount, plus accrued interest to the date of redemption.

The Bonds are further subject to extraordinary optional redemption prior to their stated maturities on any date, in such order of maturities as the Corporation may determine (less than all of a single maturity to be selected by lot), in whole or in part, from the proceeds of casualty insurance received upon the total destruction by fire, lightning, windstorm or other hazard of any of the buildings constituting the Project, upon notice of such prior redemption being given by the Paying Agent by regular United States Mail to the registered Owners of the Bonds so selected not less than thirty days prior to the date of redemption, upon terms of the face amount, plus accrued interest to the date of redemption.

The Bonds are to be issued in fully registered form (both principal and interest). U.S. Bank National Association, Louisville, Kentucky, the Bond Registrar and Paying Agent, shall remit interest on each semiannual due date to each Registered Owner of records of the 15th day of each month preceding the due date by regular United States Mail postmarked as of the interest due date. Principal shall be paid upon submission of matured Bond Certificates to the Paying Agent. Subsequent to the initial delivery of the Bonds, upon the submission of proper authentication, the Bond Registrar shall transfer ownership of Bonds within three business days of receipt without expense to the Registered Owner.

#### FINAL OFFICIAL STATEMENT

The Corporation shall provide to the successful purchaser a Final Official Statement. Arrangements have been made with the printer of the Preliminary Official Statement, upon submission of completion text, to print a reasonable quantity of Final Official Statements in sufficient time to meet the delivery requirements of the successful bidder under SEC or Municipal Securities Rulemaking Board delivery requirements. The successful bidder shall be required to pay for the printing of the Final Official Statement.

#### BOND MATURITIES, PRIOR REDEMPTION PROVISIONS AND PAYING AGENT

The Bonds will mature, have interest payment dates, be subject to redemption, have a Paying Agent and Registrar, be subject to the issuance of additional bonds and have other conditions and restrictions as set forth in the Preliminary Official Statement describing the Bonds. Reference is made to the Preliminary Official Statement for such information and for information regarding the District and the Corporation.

## BIDDING CONDITIONS AND RESTRICTIONS

(A) Bids must be made on Official Bid Form, contained in the Official Statement available from the undersigned or RSA Advisors, LLC 325 West Main Street, Suite 300, Lexington, Kentucky 40507, enclosed in sealed envelopes marked "Bid for School Building Revenue Bonds." Bids may alternatively be submitted electronically via BiDCOMP<sup>TM</sup>/PARITY<sup>TM</sup> system. Electronic bids for the Bonds must be submitted through the BiDCOMP<sup>TM</sup>/PARITY<sup>TM</sup> system and no other provider of electronic bidding services will be accepted. Subscription to the BiDCOMP<sup>TM</sup>/PARITY<sup>TM</sup> system is required in order to submit an electronic bid. The

Corporation will neither confirm any subscription nor be responsible for the failure of any prospective bidders to subscribe. For the purposes of the bidding process, the time as maintained by the BiDCOMP<sup>TM</sup>/PARITY<sup>TM</sup> system shall constitute the official time with respect to all bids whether in electronic or written form. To the extent any instructions or directions set forth in the BiDCOMP<sup>TM</sup>/PARITY<sup>TM</sup> system conflict with the terms of the Official Terms and Conditions of Sale of Bonds shall prevail. Electronic bids made through the facilities of the BiDCOMP<sup>TM</sup>/PARITY<sup>TM</sup> system shall be deemed an offer to purchase in response to the Notice of Bond Sale and shall be binding upon the bidders as if made by signed, sealed written bids delivered to the Corporation. The Corporation shall not be responsible for any malfunction or mistake made by or as a result of the use of the electronic bidding facilities provided and maintained by the BiDCOMP<sup>TM</sup>/PARITY<sup>TM</sup> system. The use of the BiDCOMP<sup>TM</sup>/PARITY<sup>TM</sup> system facilities are at the sole risk of the prospective bidders. For further information regarding the BiDCOMP<sup>TM</sup>/PARITY<sup>TM</sup> system, potential bidders may contact BiDCOMP<sup>TM</sup>/PARITY<sup>TM</sup>, 1359 Broadway - 2nd Floor, New York, NY 10018, Telephone: (800) 850-7422. Notwithstanding the foregoing non-electronic bids may be submitted via facsimile or by hand delivery utilizing the Official Bid Form.

- (B) Bidders are required to bid for the entire issue of Bonds at a minimum price of not less than \$49,700,700 (98% of par), PAYABLE IN IMMEDIATELY AVAILABLE FUNDS.
- (C) Interest rates for the Bonds must be in multiples of one eighth of one percent (0.125%) and/or one one-hundredth of one percent (0.010%), or both. Only one interest rate shall be permitted per Bond and all Bonds of the same maturity shall bear the same rate. Interest rates may be on a non-ascending scale. There is no limit on the number of different interest rates.
- (D) The maximum permissible net interest cost for each of the Bonds shall not exceed "The Bond Buyer's" Index of 20 Municipal Bonds as established on the Thursday immediately preceding the sale of the bonds plus 1.50%.
- (E) The determination of the best purchase bid for the Bonds shall be made on the basis of all bids submitted for exactly \$50,715,000 principal amount of Bonds offered for sale under the terms and conditions herein specified; but the Corporation may adjust the principal amount of Bonds which may be awarded to such best bidder upward by up to \$5,070,000 or downward in an amount determined to be in the best interest of the Corporation. The corporation will accept or reject such best bid, provided, however, a Permitted Adjustment is reserved hereunder and the Corporation reserves the right to increase the total amount of Bonds by 10% or decrease the total amount of Bonds by an amount determined by the Corporation to be in its best interest. In the event of any such Permitted Adjustment, no rebidding or recalculation of a submitted bid will be required or permitted.

The Corporation also has the right to adjust individual principal maturity amounts, even if the total amount of the Bonds does not change, in order to promote desired annual debt service levels. If the principal amount of any maturity of the Bonds is revised after the award, the interest rate and reoffering price for each maturity and the Underwriter's Discount on the Bonds as submitted by the successful bidder shall be held constant.

(F) If three or more bids for the Bonds are received as a result of this competitive sale, the successful purchaser will be required to certify on or before the issue date the reasonably expected initial offering price to the public for each Maturity of the Bonds which prices are the prices for each Maturity of the Bonds used by the successful purchaser in formulating its bid to purchase the Bonds.

If less than three bids for the Bonds are received as a result of this competitive sale, the successful purchaser, by submitting a bid pursuant to a published Notice of Sale, has agreed in writing that they will be required to certify on or before the issue date (and provide reasonable supporting documentation for such Certification, such as a copy of the Pricing Wire or equivalent communication) for each Maturity of the Bonds (i) the first price at which at least 10% of each Maturity of the Bonds was sold to the Public, (ii) the initial offering price to the public as of the Sale Date of any Maturity of the Bonds, and (iii) that they neither offered nor sold any of the Bonds of any Maturity to any person at a price that is higher than the initial offering price for such Maturity during the Holding Period for such Maturity.

Bids will not be subject to cancellation or withdrawal by the bidder in the event that three bids are not received and the winning bidder shall advise the Corporation on the Sale Date if any maturity of the Bonds satisfies the 10% test set forth in (i) above as of the date and time of the award of the Bonds.

For purposes of the above the following terms are defined as follows:

- (i) Holding Period means, with respect to a Maturity, the period starting on the Sale Date and ending on the earlier of (i) the close of the fifth business day after the Sale Date, or (ii) the date on which the successful purchaser has sold at least 10% of such Maturity to the Public at prices that are no higher than the Initial Offering Price for such Maturity.
- (ii) *Maturity* means Bonds with the same credit and payment terms. Bonds with different maturity dates, or Bonds with the same maturity date but different stated interest rates, are treated as separate maturities.
- (iii) *Public* means any person (including an individual, trust, estate, partnership, association, company, or corporation) other than an Underwriter or a related party to an Underwriter. The term "related party" for purposes of this certificate generally means any two or more persons who have greater than 50% common ownership, directly or indirectly.
- (iv) *Sale Date* means the first day on which there is a binding contract in writing for the sale of a Maturity of the Bonds. The Sale Date of the Bonds is January 12, 2022.
- (v) Underwriter means (i) any person that agrees pursuant to a written contract with the Issuer (or with the lead underwriter to form an underwriting syndicate) to participate in the initial sale of the Bonds to the Public, and (ii) any person that agrees pursuant to a written contract directly or indirectly with a person described in clause (i) of this paragraph to participate in the initial sale of the Bonds to the Public (including a member of a selling group or a party to a retail distribution agreement participating in the initial sale of the Bonds to the Public).
- (G) CUSIP identification numbers will be printed on the Bonds at the expense of the purchaser. The purchaser shall pay the CUSIP Service Bureau Charge and the cost of printing the Final Official Statement. Improper imprintation or the failure to imprint CUSIP numbers shall not constitute cause for a failure or refusal by the purchaser to accept delivery of and pay for the Bonds in accordance with the terms of any accepted proposal for the purchase of the Bonds.
- (H) The Corporation shall provide to the successful purchaser a Final Official Statement in accordance with SEC Rule 15c2-12, as amended. Arrangements have been made with the printer of the Preliminary Official Statement, upon submission of completion text, to print a reasonable quantity of Final Official Statements in sufficient time to meet the delivery requirements of the successful bidder under SEC or Municipal Securities Rulemaking Board Delivery Requirements. The successful bidder shall be required to pay for the printing of the Final Official Statement.
- (I) Bids need not be accompanied by a certified or bank cashier's good faith check, but the successful bidder will be required to wire transfer to the order of the Corporation an amount equal to 2% of the amount of the principal amount of Bonds awarded by the close of business on the day following the award. The good faith amount will be forfeited as liquidated damages in the event of a failure of the successful bidder to take delivery of such Bonds when ready. The good faith amount (without interest) will be applied to the purchase price upon delivery of the Bonds. The successful bidder shall not be required to take up and pay for the Bonds unless delivery is made within 45 days from the date the bid is accepted.
- (J) The Depository Trust Company ("DTC"), New York, New York, will act as securities depository for the Bonds. They will be issued as fully-registered securities registered in the name of Cede & Co. (DTC's partnership nominee). One fully-registered Bond certificate will be issued for each maturity of the Bonds of each series, each in the aggregate principal amount of such maturity, and will be deposited with DTC. Purchases of the Bonds under the DTC system must be made by or through securities brokers and dealers, banks, trust companies, clearing corporations, and certain other organizations (the "Direct Participants"), which will receive a credit for the Bonds on DTC's records. The ownership interest of each actual purchaser of each Bond (a "Beneficial Owner")

is in turn to be recorded on the records of Direct Participants or securities brokers and dealers, banks, and trust companies that clear through or maintain a custodial relationship with a Direct Participant (the "Indirect Participants"). Beneficial Owners will not receive written confirmation from DTC of their purchase, but Beneficial Owners are expected to receive written confirmations providing details of the transaction, as well as periodic statements of their holdings, from the Direct or Indirect Participant through which the Beneficial Owner entered into the transaction. Transfers of ownership interests in the Bonds are to be accomplished by entries made on the books of Participants acting on behalf of Beneficial Owners. Beneficial Owners will not receive certificates representing their ownership interests in the Bonds, except in the event that use of the book-entry system for the Bonds is discontinued.

- (K) The purchaser shall be required to supply the Bond Registrar with the name, address, social security number, or taxpayer identification number, principal amount and principal maturities for each person or entity in whose name Bonds are to be registered. Failure of a purchaser to fully designate the Registered Owners of Bonds shall result in the issuance of Bond Certificates by the Registrar in the purchaser's "street name" (to the extent a purchaser fails to designate).
- (L) The Corporation reserves the right to reject any and all bids or to waive any informality in any bid. The Bonds are offered for sale subject to the principal and interest not being subject to Federal or Kentucky income taxation or Kentucky ad valorem taxation on the date of their delivery to the successful bidder, in accordance with the Final Approving Legal Opinion of Dinsmore & Shohl LLP, Covington, Kentucky, which Opinion will be qualified in accordance with the section hereof on TAX TREATMENT.
- (M) The successful purchaser may require that a portion of the Bonds be term bonds maturing on one or more dates (the "Term Bonds"); provided, however, that the Term Bonds shall be subject to mandatory sinking fund redemption by lot at a redemption price of 100% of the principal amount thereof plus accrued interest to the date of redemption on February 1st of the years and in the principal amounts set forth in the final adjusted maturity schedule as seen on page 2 of the successful bid.
- (N) Prospective bidders are advised that RSA Advisors, LLC has been employed as Financial Advisor in connection with the issuance of the Bonds. RSA Advisors, LLC's fee for services rendered with respect to the sale of the Bonds is contingent upon the issuance and delivery thereof. Bidders may submit a bid for the purchase of the Bonds at the time of the advertised public sale, either individually or as a member of a syndicate organized to submit a bid for the purchase of the Bonds.
- (O) As required by the Code, the purchaser of the Bonds will be required to certify to the Corporation as to certain of their activities regarding any reoffering to the public of the Bonds, including any reoffering prices.

### **CONTINUING DISCLOSURE**

In accordance with Securities and Exchange Commission Rule 15c2-12, as amended (the "Rule") the Board and the Corporation (the "Obligated Persons") will agree pursuant to a Continuing Disclosure Certificate to be dated as of the date of initial issuance and delivery (the "Disclosure Certificate"), to be delivered on the date of delivery of the Bonds, to cause the following information to be provided:

- (i) to the Municipal Securities Rulemaking Board ("MSRB") or any successor thereto for purposes of the Rule, through the continuing disclosure service portal provided by the MSRB's Electronic Municipal Market Access ("EMMA") system as described in 1934 Act Release No. 59062, or any similar system that is acceptable to the Securities and Exchange Commission, certain annual financial information and operating data, including audited financial statements, generally consistent with the information contained under the headings "Bond Debt Service", "Local Support"-Local Tax Rates, -Property Assessments and Revenue Collections, -District's Largest Taxpayers, -Overlapping Bond Indebtedness", "SEEK Allotment" and in Appendix B of this Official Statement (the "Annual Financial Information"); such information shall include, at a minimum, that financial information and operating data which is customarily prepared by the Obligated Persons and is publicly available. The annual financial information shall be provided on or before the 270th day following the fiscal year ending on the preceding June 30th;
- (ii) to the MSRB, in a timely manner, not in excess of ten business days after the occurrence of the event, notice of the occurrence of the following events with respect to the Bonds:

- (a) Principal and interest payment delinquencies;
- (b) Non-payment related defaults, if material;
- (c) Unscheduled draws on debt service reserves reflecting financial difficulties;
- (d) Unscheduled draws on credit enhancements reflecting financial difficulties;
- (e) Substitution of credit or liquidity providers, or their failure to perform;
- (f) Adverse tax opinions, the issuance by the Internal Revenue Service of proposed or final determinations of taxability, Notices of Proposed Issue (IRS Form 5701-TEB) or other material notices or determinations with respect to the tax status of the security, or other material events affecting the tax-exempt status of the security;
- (g) Modifications to rights of security holders, if material;
- (h) Bond calls, if material, and tender offers (except for mandatory scheduled redemptions not otherwise contingent upon the occurrence of an event);
- (i) Defeasances;
- (j) Release, substitution or sale of property securing repayment of the securities, if material;
- (k) Rating changes;
- (1) Bankruptcy, insolvency, receivership or similar event of the obligated person (Note: For the purposes of this event, the event is considered to occur when any of the following occur: The appointment of a receiver, fiscal agent or similar officer for an obligated person in a proceeding under the U.S. Bank National Association Bankruptcy Code or in any other proceeding under state or federal law in which a court or governmental authority has assumed jurisdiction over substantially all of the assets or business of the obligated person, or if such jurisdiction has been assumed by leaving the existing governing body and officials or officers in possession but subject to the supervision and orders of a court or governmental authority, or the entry of an order confirming a plan of reorganization, arrangement or liquidation by a court or governmental authority having supervision or jurisdiction over substantially all of the assets or business of the obligated person);
- (m) The consummation of a merger, consolidation, or acquisition involving an obligated person or the sale of all or substantially all of the assets of the obligated person, other than in the ordinary course of business, the entry into a definitive agreement to undertake such an action or the termination of a definitive agreement relating to any such actions, other than pursuant to its terms, if material;
- (n) Appointment of a successor or additional trustee or the change of name of a trustee, if material;
- (o) Incurrence of a financial obligation of the Corporation or Obligated Person, if material, or agreement to covenants, events of default, remedies, priority rights, or other similar terms of a financial obligation of the issuer or Obligated Person, any of which affect security holders, if material;
- (p) Default, event of acceleration, termination event, modification of terms, or other similar events under the terms of a financial obligation of the issuer or Obligated Person, any of which reflect financial difficulties; and

- (q) The cure, in the manner provided under the Bond Resolution, of any payment or nonpayment related default under the Bond Resolution.
- (iii) to the MSRB, notice of a failure (of which the Obligated Persons or Disclosure Agent has knowledge) of an Obligated Person to provide the required Annual Financial Information on or before the date specified in the Disclosure Certificate.

The Disclosure Certificate provides bondholders, including beneficial owners of the respective series of Bonds, with certain enforcement rights in the event of a failure by the Obligated Persons to comply with the terms thereof; however, a default under the Disclosure Certificate does not constitute an event of default under the Bond Resolution. The Disclosure Certificate may also be amended or terminated under certain circumstances in accordance with the Rule as more fully described therein. Bondholders are advised that the Disclosure Certificate, the form of which is attached to the Official Statement as Appendix C, should be read in its entirety for more complete information regarding its contents.

For purposes of this transaction:

- (a) there are no debt service reserve funds applicable to the Bonds;
- (b) there are no credit enhancements applicable to the Bonds; and
- (c) there are no liquidity providers applicable to the Bonds.

The Board and Corporation have been timely in making required filings under the terms of the Continuing Disclosure Certificate for the past five years.

The Board has adopted procedures to assure timely and complete filings in the future with regard to the Rule in order to provide required financial reports and operating data or notices of material events.

#### TAX TREATMENT

Bond Counsel is of the opinion that:

- (A) The Bonds and the interest payable thereon are exempt from income and ad valorem taxation by the Commonwealth of Kentucky and all of its political subdivisions
- (B) Interest payable on the Bonds is excludable from gross income under the Internal Revenue Code of 1986, as amended (the "Code"). Furthermore, interest on the Bonds will not be treated as a specific item of tax preference, under Section 57(a)(5) of the Code, in computing the alternative minimum tax. The Corporation has covenanted to comply with the applicable provisions of the Code, and such compliance by the corporation is necessary to maintain the federal income tax status described above. No opinion is expressed regarding other federal tax consequences arising with respect to the Bonds.
- (C) The Corporation has not designated the Bonds as "qualified tax-exempt obligations" pursuant to Section 265 of the Code.

KENTON COUNTY SCHOOL
DISTRICT FINANCE CORPORATION

By:	_/s/
•	Secretary

# **APPENDIX E**

# Kenton County School District Finance Corporation School Building Revenue Bonds Series 2022

**Official Bid Form** 

#### OFFICIAL BID FORM

Subject to the terms and conditions set forth in the Official Terms and Conditions of Bond Sale for \$50,715,000\* of School Building Revenue Bonds, Series 2022, dated the date of initial issuance and delivery (the "Bonds") offered for sale by the Kenton County School District Finance Corporation (the "Corporation"), an agency and instrumentality acting on behalf of the Board of Education of the Kenton County School District and in accordance with the Notice of Bond Sale, as advertised in conformity with Chapter 424 of the Kentucky Revised Statutes, to all of which the undersigned agrees, the undersigned hereby submits the following offer to purchase the Bonds.

We hereby bid for the \$50,715,000\* principal amount of the Bonds, the total sum of \$\_\_\_\_\_ (not less than \$49,700,700) plus accrued interest from February 2, 2022, at the following annual rate(s), payable semiannually (rates may be on a non-ascending scale, number of interest rates unlimited):

MATURITY	AMOUNT*	INTEREST RATE	<u>MATURITY</u>	AMOUNT*	INTEREST RATE
February 1, 2023	\$ 135,000	%	February 1, 2033	\$2,855,000	%
February 1, 2024	135,000	%	February 1, 2034	2,930,000	%
February 1, 2025	145,000	%	February 1, 2035	3,005,000	%
February 1, 2026	2,415,000	%	February 1, 2036	3,085,000	%
February 1, 2027	2,465,000	%	February 1, 2037	3,165,000	%
February 1, 2028	2,520,000	%	February 1, 2038	3,250,000	%
February 1, 2029	2,580,000	%	February 1, 2039	3,335,000	%
February 1, 2030	2,645,000	%	February 1, 2040	3,420,000	%
February 1, 2031	2,715,000	%	February 1, 2041	3,515,000	%
February 1, 2032	2,785,000	%	February 1, 2042	3,615,000	%

<sup>\*</sup>Subject to Permitted Adjustment.

We understand this bid may be accepted for as much as \$55,785,000 of the Bonds or as little as is deemed by the Issuer to be in the Issuer's best interest, at the same price per \$1,000 Bond, with the variation in such amount occurring in any maturity of all maturities, which will be determined by the Corporation at the time of acceptance of the best bid.

It is understood that the Corporation will furnish the final, approving Legal Opinion of Dinsmore & Shohl LLP, Bond Counsel, of Covington, Kentucky.

No certified or bank cashier's check will be required to accompany the bid, but the successful bidder shall be required to wire transfer an amount equal to 2% of the principal amount of Bonds awarded by the close of business on the day following the award. Said good faith amount will be applied (without interest) to the purchase price when said Bonds are tendered for delivery.

Electronic bids for the Bonds must be submitted through BiDCOMP<sup>TM</sup>/PARITY<sup>TM</sup> and no other provider of electronic bidding services will be accepted. Subscription to the BiDCOMP<sup>TM</sup>/PARITY<sup>TM</sup> Competitive Bidding System is required in order to submit an electronic bid. The Corporation will neither confirm any subscription nor be responsible for the failure of any prospective bidders to subscribe. For the purposes of the bidding process, the time as maintained by BiDCOMP<sup>TM</sup>/PARITY<sup>TM</sup> shall constitute the official time with respect to all bids whether in electronic or written form. To the extent any instructions or directions set forth in BiDCOMP<sup>TM</sup>/PARITY<sup>TM</sup> conflict with the terms of the Official Terms and Conditions of Sale of Bonds, the Official Terms and Conditions of Sale of Bonds shall prevail. Electronic bids made through the facilities of BiDCOMP<sup>TM</sup>/PARITY<sup>TM</sup> shall be deemed an offer to purchase in response to the Notice of Bond Sale and shall be binding upon the bidders as if made by signed, sealed written bids delivered to the Corporation. The Corporation shall not be responsible for any malfunction or mistake made by or as a result of the use of the electronic bidding facilities provided and maintained by BiDCOMP<sup>TM</sup>/PARITY<sup>TM</sup>. The use of BiDCOMP<sup>TM</sup>/PARITY<sup>TM</sup> facilities are at the sole risk of the prospective bidders. For further information regarding BiDCOMP<sup>TM</sup>/PARITY<sup>TM</sup>, potential bidders may contact BiDCOMP<sup>TM</sup>/PARITY<sup>TM</sup>, 1359 Broadway - 2nd Floor, New York, NY 10018, Telephone: (800) 850-7422. Notwithstanding the foregoing non-electronic bids may be submitted via facsimile or by hand delivery utilizing the Official Bid Form.

We further understand that by submitting a bid we agree as follows:

If three or more bids for the Bonds are received as a result of this competitive sale, the successful purchaser will be required to certify on or before the issue date the reasonably expected initial offering price to the public for each Maturity of the Bonds which prices are the prices for each Maturity of the Bonds used by the successful purchaser in formulating its bid to purchase the Bonds.

If less than three bids for the Bonds are received as a result of this competitive sale, the successful purchaser, by submitting a bid pursuant to a published Notice of Sale, has agreed in writing that they will be required to certify on or before the issue date (and provide reasonable supporting documentation for such Certification, such as a copy of the Pricing Wire or equivalent communication) for each Maturity of the Bonds (i) the first price at which at least 10% of each Maturity of the Bonds was sold to the Public, or (ii) that they neither offered nor sold any of the Bonds of any Maturity to any person at a price that is higher than the initial offering price for such Maturity during the Holding Period for such Maturity.

Bids will not be subject to cancellation or withdrawal by the bidder in the event that three bids are not received and the Issuer determines to apply the hold-the-offering-price rule. For purposes of the above the following terms are defined as follows:

- (a) *Holding Period* means, with respect to a Maturity, the period starting on the Sale Date and ending on the earlier of (i) the close of the fifth business day after the Sale Date, or (ii) the date on which the successful purchaser has sold at least 10% of such Maturity to the Public at prices that are no higher than the Initial Offering Price for such Maturity.
- (b) *Maturity* means Bonds with the same credit and payment terms. Bonds with different maturity dates, or Bonds with the same maturity date but different stated interest rates, are treated as separate maturities.
- (c) *Public* means any person (including an individual, trust, estate, partnership, association, company, or corporation) other than an Underwriter or a related party to an Underwriter. The term "related party" for purposes of this certificate generally means any two or more persons who have greater than 50% common ownership, directly or indirectly.
- (d) *Sale Date* means the first day on which there is a binding contract in writing for the sale of a Maturity of the Bonds. The Sale Date of the Bonds is January 12, 2022.
- (e) *Underwriter* means (i) any person that agrees pursuant to a written contract with the Issuer (or with the lead underwriter to form an underwriting syndicate) to participate in the initial sale of the Bonds to the Public, and (ii) any person that agrees pursuant to a written contract directly or indirectly with a person described in clause (i) of this paragraph to participate in the initial sale of the Bonds to the Public (including a member of a selling group or a party to a retail distribution agreement participating in the initial sale of the Bonds to the Public).

If we are the successful bidder, we agree to accept and make payment for the Bonds in Federal Funds within forty-five days from the date of sale in accordance with the terms of the sale.

Respectfully sub	omitted,
	Bidder
	Address
	Signature

to final n	cost from February 2, naturity	, 2022		\$	
Plus discount				\$	
Net interest c plus disc	ost (Total interest cost ount)	i		\$	
Average inter	rest rate or cost				%
is not a part of this  Accepted by	mputation of net interes Bid.  the Secretary of the K of Bonds at the price of	enton County Schoo	l District Finance C		·
MATURING FEB 1	<u>AMOUNT</u>	INTEREST <u>RATE</u>	MATURING FEB 1	<u>AMOUNT</u>	INTEREST RATE
2023 2024 2025 2026 2027 2028 2029 2030 2031 2032	\$	% 	2033 2034 2035 2036 2037 2038 2039 2040 2041 2042	\$	% 
Dated: January 12	2, 2022			ry County School Dist	rict