DATED APRIL 3, 2024

NEW ISSUE Electronic Bidding via Parity® Bank Interest Deduction Eligible BOOK-ENTRY-ONLY SYSTEM RATING Moody's: " "

Due: as shown below

In the opinion of Bond Counsel, under existing law (i) interest on the Bonds will be excludable from gross income of the holders thereof for purposes of federal taxation and (ii) interest on the Bonds will not be a specific item of tax preference for purposes of the federal alternative minimum tax; however, with respect to certain corporations, interest on the Bonds is taken into account in determining the annual adjusted financial statement income for the purpose of computing the alternative minimum tax imposed on corporations for tax years beginning after December 31, 2022. All subject to the qualifications described herein under the heading "Tax Exemption." The Bonds and interest thereon are exempt from income taxation and ad valories that the bonds and interest thereon are exempt from income taxation by the Commonwealth of Kentucky and political subdivisions thereof (see "Tax Exemption" herein)

\$2,720,000* CASEY COUNTY SCHOOL DISTRICT FINANCE CORPORATION SCHOOL BUILDING REVENUE BONDS, SERIES OF 2024

Dated with Delivery: MAY 2, 2024

Interest on the Bonds is payable each May 1 and November 1, beginning November 1, 2024. The Bonds will mature as to principal on May 1, 2025, and thereafter as shown below. The Bonds are being issued in Book-Entry-Only Form and will be available for purchase in principal amounts of \$5,000 and integral multiples thereof.

Maturing		Interest	Reoffering		Maturing		Interest	Reof	fering
1-May	Amount*	Rate	Yield	CUSIP	1-May	Amount*	Rate	Yield	CUSIP
2025	\$90,000	%	%		2035	\$115,000	%	%	
2026	\$90,000	%	%		2036	\$115,000	%	%	
2027	\$90,000	%	%		2037	\$115,000	%	%	
2028	\$95,000	%	%		2038	\$130,000	%	%	
2029	\$95,000	%	%		2039	\$140,000	%	%	
2030	\$95,000	%	%		2040	\$145,000	%	%	
2031	\$115,000	%	%		2041	\$200,000	%	%	
2032	\$115,000	%	%		2042	\$210,000	%	%	
2033	\$115,000	%	%		2043	\$215,000	%	%	
2034	\$115,000	%	%		2044	\$320,000	%	%	

The Bonds are subject to redemption prior to their stated maturity as described herein.

Notwithstanding the foregoing, the Corporation reserves the right to call, upon thirty (30) days notice, the Bonds in whole or in part on any date for redemption upon the total destruction by fire, lightning, windstorm or other hazard of any of the building(s) constituting the Project(s) and apply casualty insurance proceeds to such purpose.

The Bonds constitute a limited indebtedness of the Casey County School District Finance Corporation and are payable from and secured by a pledge of the gross income and revenues derived by leasing the Project (as hereinafter defined) on an annual renewable basis to the Casey County Board of Education.

The Casey County (Kentucky) School District Finance Corporation will until April 11, 2024, at 11:00 A.M., E.D.S.T., receive competitive bids for the Bonds at the office of the Executive Director of the Kentucky School Facilities Construction Commission, Carriage House, 700 Louisville Rd., Frankfort, Kentucky 40601.

*As set forth in the "Official Terms and Conditions of Bond Sale," the principal amount of Bonds sold to the successful bidder is subject to a Permitted Adjustment by increasing or decreasing the amount not to exceed \$270,000.

PURCHASER'S OPTION: The Purchaser of the Bonds, within 24 hours of the sale, may specify to the Municipal Advisor that any Bonds may be combined immediately succeeding sequential maturities into a Term Bond(s), bearing a single rate of interest, with the maturities set forth above (or as may be adjusted as provided herein) being subject to mandatory redemption in such maturities for such Term Bond(s).

The Bonds will be delivered utilizing the BOOK-ENTRY-ONLY-SYSTEM administered by The Depository Trust Company.

The Corporation deems this preliminary Official Statement to be final for purposes of the Securities and Exchange Commission Rule 15c2-12(b)(1), except for certain information on the cover page hereof which has been omitted in accordance with such Rule and which will be supplied with the final Official Statement.



CASEY COUNTY BOARD OF EDUCATION

Darrell Barlow, Chairperson Charles Durham, Member Neil Duggins, Member Terry Price, Member Tim Childers, Member

Barry Lee, Superintendent/Secretary

CASEY COUNTY (KENTUCKY) SCHOOL DISTRICT FINANCE CORPORATION

Darrell Barlow, President Charles Durham, Member Neil Duggins, Member Terry Price, Member Tim Childers, Member

Barry Lee, Secretary Hagen Williams, Treasurer

BOND COUNSEL

Steptoe & Johnson PLLC Louisville, Kentucky

MUNICIPAL ADVISOR

RSA Advisors, LLC Lexington, Kentucky

PAYING AGENT AND REGISTRAR

U.S. Bank Trust Company, National Association Louisville, Kentucky

BOOK-ENTRY-ONLY-SYSTEM

REGARDING USE OF THIS OFFICIAL STATEMENT

This Official Statement does not constitute an offering of any security other than the original offering of the Casey County School District Finance Corporation School Building Revenue Bonds, Series of 2024, identified on the cover page hereof. No person has been authorized by the Corporation or the Board to give any information or to make any representation other than that contained in the Official Statement, and if given or made such other information or representation must not be relied upon as having been given or authorized. This Official Statement does not constitute an offer to sell or the solicitation of an offer to buy, and there shall not be any sale of the Bonds by any person in any jurisdiction in which it is unlawful to make such offer, solicitation or sale.

The information and expressions of opinion herein are subject to change without notice, and neither the delivery of this Official Statement nor any sale made hereunder shall, under any circumstances, create any implication that there has been no change in the affairs of the Corporation or the Board since the date hereof.

Neither the Securities and Exchange Commission nor any other federal, state or other governmental entity or agency, except the Corporation will pass upon the accuracy or adequacy of this Official Statement or approve the Bonds for sale.

The Official Statement includes the front cover page immediately preceding this page and all Appendices hereto.

TABLE OF CONTENTS

	Page
Introduction	
Book-Entry-Only System	
The Corporation	3
Kentucky School Facilities Construction Commission;	
No Participation in this Issue	3
Biennial Budget for Period Ending June 30, 2024	
Outstanding Bonds	
Authority	4
The Bonds	5
General	
Registration, Payment and Transfer	
Redemption	
Security	
General	
The Lease; Pledge of Rental Revenues	
State Intercept	
The Project	
Additional Parity Bonds	
Kentucky Department of Education Supervision	6
Estimated Bond Debt Service	7
Estimated Use of Bond Proceeds	
District Student Population	
State Support of Education	
Support Education Excellence in Kentucky (SEEK)	
Capital Outlay Allotment	8
Facilities Support Program of Kentucky	9
Local Support	9
Homestead Exemption	9
Limitation on Taxation	
Local Thirty Cents Minimum	10
Additional 15% Not Subject to Recall	10
Assessment Valuation	10
Special Voted and Other Local Taxes	10
Local Tax Rates, Property Assessments	
and Revenue Collections	11
Overlapping Bond Indebtedness	11
SEEK Allotment	12
State Budgeting Process	12
Potential Legislation	13
Continuing Disclosure	13
Tax Exemption; Bank Qualified	13
Original Issue Premium	14
Original Issue Discount	14
Absence of Material Litigation	15
Approval of Legality	15
No Legal Opinion Expressed as to Certain Matters	
Bond Rating	
Municipal Advisor	15
Approval of Official Statement	
Demographic and Economic Data APPEN	
Financial Data APPEN	
Continuing Disclosure Agreement APPEN	
Official Terms & Conditions of Bond Sale APPEN	
Official Bid Form	

OFFICIAL STATEMENT Relating to the Issuance of

\$2,720,000*

CASEY COUNTY SCHOOL DISTRICT FINANCE CORPORATION SCHOOL BUILDING REVENUE BONDS, SERIES OF 2024

*Subject to Permitted Adjustment

INTRODUCTION

The purpose of this Official Statement, which includes the cover page and Appendices hereto, is to set forth certain information pertaining to the Casey County School District Finance Corporation (the "Corporation") School Building Revenue Bonds, Series of 2024 (the "Bonds").

The Bonds are being issued to finance Casey County High School athletic improvements (the "Project").

The Bonds are revenue bonds and constitute a limited indebtedness of the Corporation. The Bonds will be secured by a statutory mortgage lien and a pledge of the rental income derived by the Corporation from leasing the school building Projects (as hereinafter defined) to the Casey County Board of Education (the "Board") on a year to year basis (see "Security" herein).

All financial and other information presented in this Official Statement has been provided by the Casey County Board of Education from its records, except for information expressly attributed to other sources. The presentation of financial and other information is not intended, unless specifically stated, to indicate future or continuing trends in the financial position or other affairs of the Board. No representation is made that past experience, as is shown by financial and other information, will necessarily continue or be repeated in the future.

This Official Statement should be considered in its entirety, and no one subject discussed should be considered more or less important than any other by reason of its location in the text. Reference should be made to laws, reports or other documents referred to in this Official Statement for more complete information regarding their contents.

Copies of the Bond Resolution authorizing the issuance of the Bonds and the Lease Agreement, dated May 2, 2024, may be obtained at the office of Steptoe & Johnson PLLC, Bond Counsel, 700 N. Hurstbourne Parkway, Suite 115, Louisville, Kentucky 40222.

BOOK-ENTRY-ONLY-SYSTEM

The Bonds shall utilize the Book-Entry-Only-System administered by The Depository Trust Company ("DTC").

The following information about the Book-Entry only system applicable to the Bonds has been supplied by DTC. Neither the Corporation nor the Paying Agent and Registrar makes any representations, warranties or guarantees with respect to its accuracy or completeness.

DTC will act as securities depository for the Bonds. The Securities will be issued as fully-registered securities registered in the name of Cede & Co. (DTC's partnership nominee) or such other name as may be requested by an authorized representative of DTC.

DTC, the world's largest depository, is a limited-purpose trust company organized under the New York Banking Law, a "banking organization" within the meaning of the New York Banking Law, a member of the Federal Reserve System, a "clearing corporation" within the meaning of the New York Uniform Commercial Code, and a "clearing agency" registered pursuant to the provisions of Section 17A of the Securities Exchange Act of 1934. DTC holds and provides asset servicing for over 3.5 million issues of U.S. and non-U.S. equity issues, corporate and municipal debt issues, and money market instruments from over 85 countries that DTC's participants ("Direct Participants") deposit with DTC. DTC also facilitates the post-trade settlement among Direct Participants of sales and other securities transactions in deposited securities, through electronic computerized book-entry

transfers and pledges between Direct Participants' accounts. This eliminates the need for physical movement of securities certificates. Direct Participants include both U.S. and non-U.S. securities brokers and dealers, banks, trust companies, clearing corporations, and certain other organizations. DTC is a wholly-owned subsidiary of The Depository Trust & Clearing Corporation ("DTCC"). DTCC, in turn, is owned by a number of Direct Participants of DTC and Members of the National Securities Clearing Corporation, Government Securities Clearing Corporation, MBS Clearing Corporation, and Emerging Markets Clearing Corporation, (NSCC, GSCC, MBSCC, and EMCC, also subsidiaries of DTCC), as well as by the New York Stock Exchange, Inc., the American Stock Exchange LLC, and the National Association of Securities Dealers, Inc. Access to the DTC system is also available to others such as both U.S. and non-U.S. securities brokers and dealers, banks, trust companies, and clearing corporations that clear through or maintain a custodial relationship with a Direct Participant, either directly or indirectly ("Indirect Participants"). DTC has a Standard & Poor's rating of AA+. The DTC Rules applicable to its Participants are on file with the Securities and Exchange Commission. More information about DTC can be found at www.dtcc.com.

Purchases of Bonds under the DTC system must be made by or through Direct Participants, which will receive a credit for the Bonds on DTC's records. The ownership interest of each actual purchaser of each Bond ("Beneficial Owner") is in turn to be recorded on the Direct and Indirect Participants' records. Beneficial Owners will not receive written confirmation from DTC of their purchase. Beneficial Owners are, however, expected to receive written confirmations providing details of the transaction, as well as periodic statements of their holdings, from the Direct or Indirect Participant through which the Beneficial Owner entered into the transaction. Transfers of ownership interests in the Bonds are to be accomplished by entries made on the books of Direct and Indirect Participants acting on behalf of Beneficial Owners.

To facilitate subsequent transfers, all Bonds deposited by Direct Participants with DTC are registered in the name of DTC's partnership nominee, Cede & Co., or such other name as may be requested by an authorized representative of DTC. The deposit of Bonds with DTC and their registration in the name of Cede & Co. or such other DTC nominee do not effect any change in beneficial ownership. DTC has no knowledge of the actual Beneficial Owners of the Bonds; DTC's records reflect only the identity of the Direct Participants to whose accounts such Bonds are credited, which may or may not be the Beneficial Owners. The Direct and Indirect Participants will remain responsible for keeping account of their holdings on behalf of their customers.

Conveyance of notices and other communications by DTC to Direct Participants, by Direct Participants to Indirect Participants, and by Direct Participants and Indirect Participants to Beneficial Owners will be governed by arrangements among them, subject to any statutory or regulatory requirements as may be in effect from time to time. Beneficial Owners of Bonds may wish to take certain steps to augment the transmission to them of notices of significant events with respect to the Bonds, such as redemptions, tenders, defaults, and proposed amendments to the Bond documents. For example, Beneficial Owners of Bonds may wish to ascertain that the nominee holding the Bonds for their benefit has agreed to obtain and transmit notices to Beneficial Owners. In the alternative, Beneficial Owners may wish to provide their names and addresses to the Paying Agent and Registrar and request that copies of notices be provided directly to them.

Redemption notices shall be sent to DTC. If less than all of the Bonds are being redeemed, DTC's practice is to determine by lot the amount of the interest of each Direct Participant in such issue to be redeemed.

Neither DTC nor Cede & Co. (nor any other DTC nominee) will consent or vote with respect to the Bonds unless authorized by a Direct Participant in accordance with DTC's Procedures. Under its usual procedures, DTC mails an Omnibus Proxy to the Corporation as soon as possible after the record date. The Omnibus Proxy assigns Cede & Co.'s consenting or voting rights to those Direct Participants to whose accounts Bonds are credited on the record date (identified in a listing attached to the Omnibus Proxy).

Redemption proceeds, distributions, and interest payments on the Bonds will be made to Cede & Co., or such other nominee as may be requested by an authorized representative of DTC. DTC's practice is to credit Direct Participants' accounts upon DTC's receipt of funds and corresponding detail information from the Corporation or the Paying Agent and Registrar, on payable date in accordance with their respective holdings shown on DTC's records. Payments by Participants to Beneficial Owners will be governed by standing instructions and customary practices, as is the case with Bonds held for the accounts of customers in bearer form or registered in "street name" and will be the responsibility of such Participant and not of DTC or its nominee, the Paying Agent and Registrar or the Corporation, subject to any statutory or regulatory requirements as may be in effect from time to time. Payment of redemption proceeds, distributions, and interest payments to Cede & Co. (or such other nominee as may be requested by an authorized representative of DTC) is the responsibility of the Corporation or the Paying Agent and Registrar, disbursement of such payments to Direct Participants will be the responsibility of DTC, and disbursement of such payments to the Beneficial Owners will be the responsibility of Direct and Indirect Participants.

DTC may discontinue providing its services as depository with respect to the Bonds at any time by giving reasonable notice the Corporation or the Paying Agent and Registrar. Under such circumstances, in the event that a successor depository is not obtained, Bond certificates are required to be printed and delivered. The Corporation may decide to discontinue use of the system of book-entry transfers through DTC (or a successor securities depository). In that event, Bond certificates will be printed and delivered.

The information in this section concerning DTC and DTC's Book-Entry system has been obtained from sources that the Corporation believes to be reliable but the Corporation takes no responsibility for the accuracy thereof.

THE CORPORATION

The Corporation has been formed in accordance with the provisions of Sections 162.120 through 162.300 and Section 162.385 of the Kentucky Revised Statutes ("KRS"), and KRS Chapter 273 and KRS 58.180, as a non-profit, non-stock corporation for the purpose of financing necessary school building facilities for and on behalf of the Board. Under the provisions of existing Kentucky law, the Corporation is permitted to act as an agency and instrumentality of the Board for financing purposes and the legality of the financing plan to be implemented by the Board herein referred to has been upheld by the Kentucky Court of Appeals (Supreme Court) in the case of White v. City of Middlesboro, Ky. 414 S.W.2d 569.

Any bonds, notes or other indebtedness issued or contracted by the Corporation shall, prior to the issuance or incurrence thereon, be specifically approved by the Board. The members of the Board of Directors of the Corporation are the members of the Board. Their terms expire when they cease to hold the office and any successor members of the Board are automatically members of the Corporation upon assuming their public offices.

KENTUCKY SCHOOL FACILITIES CONSTRUCTION COMMISSION; NO PARTICIPATION IN THIS ISSUE

The Kentucky School Facilities Construction Commission (the "Commission") is an independent corporate agency and instrumentality of the Commonwealth of Kentucky established pursuant to the provisions of KRS Sections 157.611 through 157.640, as amended, repealed and reenacted (the "Act") for the purpose of assisting local school districts in meeting the school construction needs of the Commonwealth in a manner which will ensure an equitable distribution of funds based upon unmet need.

The General Assembly of the Commonwealth adopted the State's Budget for the fiscal year ending June 30, 2024. Inter alia, the Budget provides \$125,216,700 in FY 2022-23 and \$126,719,600 in FY 2023-2024 to pay debt service on existing and future bond issues; \$58,000,000 of the Commission's previous Offers of Assistance made during the last biennium. It authorizes \$85,000,000 in additional Offers of Assistance for the current biennium to be funded in the Budget for the biennium ending June 30, 2026.

The 2000, 2003, 2005, 2006, 2008, 2010, 2012, 2014, 2016, 2018, 2020 and 2022 regular sessions of the Kentucky General Assembly appropriated funds to be used for debt service of participating school districts. The appropriations for each biennium are shown in the following table:

<u>Biennium</u>	Appropriation
2000-02 2002-04 2004-06 2006-08 2008-10 2010-12 2012-14 2014-16 2016-18 2018-20	8,100,000 9,500,000 14,000,000 9,000,000 10,968,000 12,656,200 8,469,200 8,764,000 23,019,400 7,608,000
2020-22 2022-24	2,946,900 5,305,300
Total	\$120,337,000

In addition to the appropriations for new financings as shown, appropriations subsequent to that for 1986 included additional funds to continue to meet the annual debt requirements for all bond issues involving Commission participation issued in prior years.

BIENNIAL BUDGET FOR PERIOD ENDING JUNE 30, 2024

The Kentucky General Assembly is required by the Kentucky Constitution to adopt measures providing for the state's revenues and appropriations for each fiscal year. The Governor is required by law to submit a biennial State Budget (the "State Budget") to the General Assembly during the legislative session held in each even numbered year. State Budgets have generally been adopted by the General Assembly during those legislative sessions, which end in mid-April, to be effective upon the Governor's signature for appropriations commencing for a two-year period beginning the following July 1.

In the absence of a legislatively enacted budget, the Supreme Court has ruled the Governor has no authority to spend money from the state treasury except where there is a statutory, constitutional or federal mandate and the Commonwealth may be prevented from expending funds for certain state governmental functions, including the ability to pay principal of, premium, if any, and interest, when due, on obligations that are subject to appropriation.

The General Assembly adopted a budget for the biennial period ending June 30, 2024 which was approved and signed recently by the Governor. Such budget became effective July 1, 2022.

The Office of the State Budget Director makes available on its website monthly updates to the General Fund receipts and other Funds of the commonwealth. When published, the updates can be found at www.osbd.ky.gov.

OUTSTANDING BONDS

The following table shows the outstanding Bonds of the Board by the original principal amount of each issue, the current principal outstanding, the amount of the original principal scheduled to be paid with the corresponding interest thereon by the Board or the School Facilities Construction Commission, the approximate interest range; and, the final maturity date of the Bonds:

Bond Series	Original Principal	Current Principal Outstanding	Principal Assigned to Board	Principal Assigned to Commission	Approximate Interest Rate Range	Final Maturity
2012	\$2,010,000	\$1,000,000	\$0	\$2,010,000	2.000% - 3.000%	2032
2012-REF	\$7,265,000	\$765,000	\$3,843,206	\$3,421,794	2.250%	2024
2014	\$370,000	\$235,000	\$0	\$370,000	3.450%	2035
2015-REF	\$6,205,000	\$1,825,000	\$144,748	\$6,060,252	2.000% - 2.350%	2026
2016	\$6,065,000	\$5,315,000	\$4,801,035	\$1,263,965	2.000% - 3.000%	2036
2020	\$3,450,000	\$3,280,000	\$3,323,952	\$126,048	2.000% - 2.600%	2040
2023	\$2,660,000	\$2,610,000	\$2,660,000	\$0	4.000%	2043
TOTALS:	\$28,025,000	\$15,030,000	\$14,772,941	\$13,252,059		

AUTHORITY

The Board of Directors of the Corporation has adopted a Bond Resolution which authorized among other things:

- i) the issuance of approximately \$2,720,000 of Bonds subject to a permitted adjustment of \$270,000;
- ii) the advertisement for the public sale of the Bonds;
- iii) the Official Terms and Conditions for the sale of the Bonds to the successful bidder; and,
- iv) the President and Secretary of the Corporation to execute certain documents relative to the sale and delivery of the Bonds.

THE BONDS

General

The Bonds will be dated May 2, 2024, will bear interest from that date as described herein, payable semi-annually on May 1 and November 1 of each year, commencing November 1, 2024, and will mature as to principal on May 1, 2025, and thereafter in the years and in the principal amounts as set forth on the cover page of this Official Statement.

Registration, Payment and Transfer

The Bonds are to be issued in fully-registered form (both principal and interest). U.S. Bank Trust Company, National Association, Louisville, Kentucky, the Bond Registrar and Paying Agent, shall remit interest on each semiannual due date to Cede & Co., as the nominee of The Depository Trust Company. Please see Book-Entry-Only-System. Interest on the Bonds will be paid at rates to be established upon the basis of competitive bidding as hereinafter set forth, such interest to be payable on May 1 and November 1 of each year, beginning November 1, 2024 (Record Date is 15th day of month preceding interest due date).

Redemption

The Bonds maturing on or after May 1, 2033, are subject to redemption at the option of the Corporation prior to their stated maturity on any date falling on or after May 1, 2032, in any order of maturities (less than all of a single maturity to be selected by lot), in whole or in part, upon notice of such prior redemption being given by the Paying Agent in accordance with DTC requirements not less than thirty (30) days prior to the date of redemption, upon terms of the face amount, plus accrued interest, but without redemption premium.

Redemption Date	Redemption Price
May 1, 2032, and thereafter	100%

Notwithstanding the foregoing, the Corporation reserves the right, upon thirty (30) days notice, to call the Bonds in whole or in part on any date at par for redemption upon the total destruction by fire, lightning, windstorm or other hazard of any building constituting the Project and apply casualty insurance proceeds to such purpose.

SECURITY

General

The Bonds are revenue bonds and constitute a limited indebtedness of the Corporation. The Bonds are payable as to both principal and interest solely from the income and revenues derived from the leasing of the school building Project financed from the Bond proceeds from the Corporation to the Board. The Bonds are secured by a statutory mortgage lien on and pledge of revenue from the school building Project. Should the Board default in its obligations under the Lease or fail to renew the Lease, the Registered Owners of Bonds have the right to have a receiver appointed to administer the school building Project but foreclosure and sale are not available as remedies.

The Lease; Pledge of Rental Revenues

The Board has leased the school building Project securing the Bonds for an initial period from May 2, 2024, through June 30, 2024 with the option in the Board to renew said Lease from year to year for one year at a time, at annual rentals, sufficient in each year to enable the Corporation to pay, solely from the rental due under the Lease, the principal and interest on all of the Bonds as same become due. The Lease provides further that so long as the Board exercises its annual renewal options, its rentals will be payable according to the terms and provisions of the Lease until May 1, 2044, the final maturity date of the Bonds. Under the lease, the Corporation has pledged the rental revenue to the payment of the Bonds.

STATE INTERCEPT

Under the terms of the Lease and any renewal thereof, so long as the Bonds remain outstanding and in conformance with the intent and purpose of KRS 160.160(5), in the event of a failure by the Board to pay the rentals due under the Lease, and unless sufficient funds have been transmitted to the Paying Agent, or will be so transmitted, for paying said rentals when due, the Board has granted under the terms of the Lease and Participation Agreement to the Corporation the right to notify and request the Kentucky Department of Education to withhold from the Board a sufficient portion of any undisbursed funds then held, set aside, or allocated to the Board and to request said Department or Commissioner of Education to transfer the required amount thereof to the Paying Agent for the payment of such rentals.

THE PROJECT

After payment of the Bond issuance costs, the Board plans to deposit the net Bond proceeds to finance Casey County High School athletic improvements (the "Project").

The Board has reported construction bids have been let for the Project and award of the construction contract is expected prior to the sale and delivery of the Bonds.

Contractors for the Project are required to furnish to the Board a one hundred percent completion bond to assure their performance of the construction contract.

ADDITIONAL PARITY BONDS

The Corporation has reserved the right and privilege of issuing additional bonds from time to time payable from the income and revenues of said lands and school building Project and secured by a statutory mortgage lien and pledge of revenues, but only if and to the extent the issuance of such additional parity bonds are in accordance with plans and specifications approved by the Board, Commissioner of Education, and filed in the office of the Secretary of the Corporation and a Lease shall be entered into whereunder the annual rental payments during the life of such additional bonds shall be increased by the amount of the annual principal and interest requirements of such additional bonds.

KENTUCKY DEPARTMENT OF EDUCATION SUPERVISION

Kentucky statutes, and the regulations of the Kentucky Department of Education ("KDE") issued thereunder, generally require that a local school district submit to KDE for its prior approval the district's plans for the funding, financing, design, construction, renovation, and modification of school facilities. House Bill 678 of the 2022 Regular Session of the Kentucky General Assembly (2022 Ky. Acts, Ch. 185, hereinafter referred to as "HB 678"), enacted and effective April 8, 2022, eliminates until June 30, 2024 this requirement of prior approval for local school districts which elect by resolution to proceed without such prior approval and which so notify the Department. The District has adopted such a resolution and has so notified KDE.

Notwithstanding HB 679, KDE's supervision of local school districts continues to apply other areas of local school finance, including supervision of general operations such as the examination of business methods and accounts of a school district, requirements of prompt, detailed reports of receipts and expenditures and the annual approval of the district's operating budget. All local school boards which have entered into contracts for the issuance of bonds must maintain insurance protection in an amount equal to the full insurable value of the buildings financed by the bonds. This State Department of Education supervision and control is believed to be a major contribution toward the maintenance of Kentucky's perfect record of no defaults in payment of its revenue bonds for school purposes.

ESTIMATED BOND DEBT SERVICE

The following table shows by fiscal year the current bond payments of the Board. The plan of financing provides for the Board to meet 100% of the debt service of the Bonds.

Fiscal	Current	Series 2024	School Building Re	evenue Bonds	Total
Year	Local		(100% Local)		Restricted Fund
Ending	Bond	Principal	Interest	Total	Bond
June 30	Payments	Portion	Portion	Payment	Payments
	00-0-0-1				* 0=0=0
2024	\$870,704				\$870,704
2025	\$810,717	\$90,000	\$93,051	\$183,051	\$993,768
2026	\$815,387	\$90,000	\$90,430	\$180,430	\$995,817
2027	\$815,350	\$90,000	\$87,685	\$177,685	\$993,035
2028	\$812,029	\$95,000	\$84,985	\$179,985	\$992,014
2029	\$813,377	\$95,000	\$82,135	\$177,135	\$990,512
2030	\$814,879	\$95,000	\$79,285	\$174,285	\$989,164
2031	\$810,859	\$115,000	\$76,435	\$191,435	\$1,002,294
2032	\$810,783	\$115,000	\$72,962	\$187,962	\$998,745
2033	\$811,837	\$115,000	\$69,466	\$184,466	\$996,303
2034	\$815,553	\$115,000	\$65,947	\$180,947	\$996,500
2035	\$815,457	\$115,000	\$62,405	\$177,405	\$992,862
2036	\$810,498	\$115,000	\$58,783	\$173,783	\$984,280
2037	\$813,686	\$115,000	\$55,045	\$170,045	\$983,731
2038	\$530,265	\$130,000	\$51,193	\$181,193	\$711,458
2039	\$525,738	\$140,000	\$46,643	\$186,643	\$712,381
2040	\$525,640	\$145,000	\$41,603	\$186,603	\$712,242
2041	\$343,000	\$200,000	\$36,238	\$236,238	\$579,238
2042	\$340,800	\$210,000	\$28,738	\$238,738	\$579,538
2043	\$343,200	\$215,000	\$20,758	\$235,758	\$578,958
2044	•	\$320,000	\$12,480	\$332,480	\$332,480
TOTALS:	\$14,049,758	\$2,720,000	\$1,216,263	\$3,936,263	\$17,986,021

Note: Numbers are rounded to the nearest \$1.00.

ESTIMATED USE OF BOND PROCEEDS

The table below shows the estimated sources of funds and uses of proceeds of the Bonds, other than any portions thereof representing accrued interest:

Sources:	
Par Amount of Bonds	\$2,720,000.00
Total Sources	\$2,720,000.00
Uses:	
Deposit to Construction Fund Underwriter's Discount (2%) Cost of Issuance	\$2,630,170.00 54,400.00 35,430.00
Total Uses	\$2.720,000.00

DISTRICT STUDENT POPULATION

Selected school census and average daily attendance for the Casey County School District is as follows:

Year	Average Daily Attendance	Year	Average Daily Attendance
2000-01	2,208.2	2012-13	2,107.9
2001-02	2,151.3	2013-14	2,044.1
2002-03	2,154.1	2014-15	2,039.7
2003-04	2,133.8	2015-16	2,087.4
2004-05	2,129.3	2016-17	2,095.1
2005-06	2,200.3	2017-18	2,085.5
2006-07	2,246.0	2018-19	2,072.4
2007-08	2,221.9	2019-20	2,076.7
2008-09	2,182.4	2020-21	2,056.8
2009-10	2,151.9	2021-22	2,146.8
2010-11	2,106.8	2022-23	2,146.8
2011-12	2,101.5	2023-24	2,094.2

Source: Kentucky Department of Education.

STATE SUPPORT

Support Education Excellence in Kentucky (SEEK). In determining the cost of the program to Support Education Excellence in Kentucky (SEEK), the statewide guaranteed base funding level is computed by dividing the amount appropriated by the prior year's statewide average daily attendance. The SEEK fund is a guaranteed amount of money per pupil in each school district of Kentucky. The current SEEK allotment is \$4,000 per pupil. The \$100 capital outlay allotment per each average daily attendance is included within the guaranteed amounts. Each district's base funding from the SEEK program is adjusted for the number of at-risk students, the number and types of exceptional children in the district, and cost of transporting students from and to school in the district.

Capital Outlay Allotment. The per pupil capital outlay allotment for each district from the public school fund and from local sources shall be kept in a separate account and may be used by the district only for capital outlay projects approved by the State Department of Education. These funds shall be used for the following capital outlay purposes:

- a. For direct payment of construction costs.
- b. For debt service on voted and funding bonds.
- c. For payment or lease-rental agreements under which the board will eventually acquire ownership of the school plant.
- d. For retirement of any deficit resulting from over-expenditure for capital construction, if such deficit resulted from certain declared emergencies.
- e. As a reserve fund for the above named purposes, to be carried forward in ensuing budgets.

The allotment for each school board of education in the Commonwealth for fiscal year 1978-79 was \$1,800 per classroom unit. The 1979 Session of the Kentucky General Assembly approved increases in this allotment in 1979-80 to \$1,900 per classroom unit. This rate remained unchanged in 1980-81. The 1981 Session of the Kentucky General Assembly decreased the allotment per classroom to \$1,800 and this allotment rate did not change from the 1981-82 rate, until the 1990-91 school year. Beginning with 1990-91, the Capital Outlay allotment for each district is based on \$100 per average daily attendance.

The following table shows the computation of the capital outlay allotment for the Casey County School District for certain preceding school years.

Year	Capital Outlay Allotment	Year	Capital Outlay Allotment
2000-01	220,820.0	2012-13	210,785.0
2001-02	215,130.0	2013-14	204,414.0
2002-03	215,410.0	2014-15	203,973.0
2003-04	213,380.0	2015-16	208,740.0
2004-05	212,930.0	2016-17	209,510.0
2005-06	220,030.0	2017-18	208,550.0
2006-07	224,600.0	2018-19	207,240.0
2007-08	222,190.0	2019-20	207,670.0
2008-09	218,239.0	2020-21	205,679.8
2009-10	215,193.0	2021-22	214,682.0
2010-11	210,677.0	2022-23	214,682.0
2011-12	210,147.0	2023-24	209,415.0

Source: Kentucky Department of Education.

If the school district has no capital outlay needs, upon approval from the State, the funds can be used for school plant maintenance, repair, insurance on buildings, replacement of equipment, purchase of school buses and purchase of modern technological equipment for educational purposes. If any district has a special levy for capital outlay or debt service that is equal to the capital outlay allotment or a proportionate fraction thereof, and spends the proceeds of the levy for eligible purposes, the State may authorize the district to use all or a proportionate fraction of its capital outlay allotment for current expenses (school districts which use capital outlay allotments to meet current expenses are not eligible to participate in the School Facilities Construction Commission funds).

Facilities Support Program of Kentucky. School districts may be eligible to participate in the Facilities Support Program of Kentucky (FSPK), subject to the following requirements:

- 1) The district must have unmet needs as set forth and approved by the State Department of Education in a School Facilities Plan;
- 2) The district must commit to establish an equivalent tax rate of at least 5 cents, in addition to the 30 cents minimum current equivalent tax rate; and,
- 3) The new revenues generated by the 5 cent addition, must be placed in a restricted account for school building construction bonding.

LOCAL SUPPORT

Homestead Exemption. Section 170 of the Kentucky Constitution was amended at the General Election held November 2, 1971, to exempt from property taxes \$6,500 of value of single unit residential property of taxpayers 65 years of age or older. The 1972 General Assembly amended KRS Chapter 132 to permit counties and school districts to adjust their local tax revenues lost through the application of this Homestead Exemption. The "Single Unit" qualification has been enlarged to subsequent sessions of the General Assembly to provide that such exemption shall apply to such property maintained as the permanent resident of the owner and the dollar amount has been construed to mean \$6,500 in terms of the purchasing power of the dollar in 1972. Every two years thereafter, if the cost of living index of the U.S. Department of Labor has changed as much as 1%, the maximum exemption shall be adjusted accordingly. Under the cost of living formula, the maximum was increased to \$46,350 effective January 1, 2023.

Limitation on Taxation. The 1979 Special Session of the Kentucky General Assembly enacted House Bill 44 which provides that no school district may levy a general tax rate, voted general tax rate, or voted building tax rate which would generate revenues that exceeds the previous years revenues by four percent (4%).

The 1990 Regular Session of the Kentucky General Assembly in enacting the "School Reform" legislative package amended the provisions of KRS 160.470 which prohibited school districts from levying ad valorem property taxes which would generate revenues in excess of 4% of the previous year's revenues without said levy subject to recall to permit exceptions to the referendum under (1) KRS 160.470(12) [a new section of the statute] and (2) an amended KRS 157.440.

Under KRS 160.470(12)(a) for fiscal years beginning July 1, 1990 school districts are required to levy a "minimum equivalent tax rate" of thirty cents (\$.30) for general school purposes. The equivalent tax rate is defined as the rate which results when the income collected during the prior year from all taxes (including occupational or utilities) levied by the district for school purposes divided by the total assessed value of property plus the assessment for motor vehicles certified by the State Revenue Cabinet. Failure to levy the minimum equivalent rate subjects the board of the district to removal.

The exception provided by KRS 157.440(1)(a) permits school districts to levy an equivalent tax rate as defined in KRS 160.470(12)(a) which will produce up to 15% of those revenues guaranteed by the program to support education excellence in Kentucky. Levies permitted by this section of the statute are not subject to public hearing or recall provisions as set forth in KRS 160.470.

Local Thirty Cents Minimum. Effective for school years beginning after June 30, 1990, the board of education of each school district shall levy a minimum equivalent tax rate of thirty cents (\$0.30) for general school purposes. If a board fails to comply, its members shall be subject to removal from office for willful neglect of duty.

Additional 15% Not Subject to Recall. Effective with the school year beginning July 1, 1990, each school district may levy an equivalent tax rate which will produce up to 15% of those revenues guaranteed by the SEEK program. Effective with the 1990-91 school year, the State will equalize the revenue generated by this levy at one hundred fifty percent (150%) of the statewide average per pupil equalized assessment. For 1993-94 and thereafter, this level is set at \$225,000. The additional 15% rate levy is not subject to the public hearing or recall provisions.

Assessment Valuation. No later than July 1, 1994, all real property located in the state and subject to local taxation shall be assessed at one hundred percent (100%) of fair cash value.

Special Voted and Other Local Taxes. Any district may, in addition to other taxes for school purposes, levy not less than four cents nor more than twenty cents on each one hundred dollars (\$100) valuation of property subject to local taxation, to provide a special fund for the purchase of sites for school buildings and the erection, major alteration, enlargement, and complete equipping of school buildings. In addition, districts may levy taxes on tangible and intangible property and on utilities, except generally any amounts of revenues generated above that provided for by House Bill 44 is subject to voter recall.

Local Tax Rates, Property Assessments and Revenue Collections

	Combined	Total	Property
Tax	Equivalent	Property	Revenue
<u>Year</u>	Rate	Assessment	Collections
2000 01	40.2	200 597 227	1 025 506
2000-01	49.3	390,587,327	1,925,596
2001-02	50.2	412,002,755	2,068,254
2002-03	49.5	428,478,286	2,120,968
2003-04	49.5	440,258,661	2,179,280
2004-05	50.8	476,234,258	2,419,270
2005-06	50.9	499,927,519	2,544,631
2006-07	50.2	505,139,358	2,535,800
2007-08	50.9	523,368,884	2,663,948
2008-09	54.8	562,754,510	3,083,895
2009-10	54.8	564,877,469	3,095,529
2010-11	53.9	579,303,376	3,122,445
2011-12	54	583,772,840	3,152,373
2012-13	55.8	599,895,748	3,347,418
2013-14	57.2	601,948,028	3,443,143
2014-15	57.2	610,157,798	3,490,103
2015-16	59.6	634,113,880	3,779,319
2016-17	58.5	650,889,521	3,807,704
2017-18	59.5	673,652,139	4,008,230
2018-19	60.6	687,267,766	4,164,843
2019-20	64.7	693,573,941	4,487,423
2020-21	60.6	701,104,368	4,248,692
2021-22	63.7	745,419,430	4,748,322
2022-23	61.7	800,334,583	4,938,064
2023-24	61.3	839,976,116	5,149,054
		, ,	, ,

Source: Kentucky Department of Education.

OVERLAPPING BOND INDEBTEDNESS

The following table shows any other overlapping bond indebtedness of the Casey County School District or other issuing agency within Whitley County as reported by the State Local Debt Officer for the period ending June 30, 2023.

	Original	Amount	Current	
	Principal	of Bonds	Principal	
Issuer	Amount	Redeemed	Outstanding	
County of Casey				
General Obligation	3,639,523	3,277,416	362,107	
City of Liberty				
General Obligation	5,475,000	1,912,085	3,562,915	
Special Districts				
Casey County Hospital	6,429,000	990,000	5,439,000	
East Casey Water District	3,261,000	1,488,417	1,772,583	
Casey County Public Properties Corporation	4,280,000	3,780,000	500,000	
Totals:	23,084,523	11,447,918	11,636,605	

Source: 2023 Kentucky Local Debt Report.

SEEK ALLOTMENT

The Board has reported the following information as to the SEEK allotment to the District, and as provided by the State Department of Education.

	Base	Local	Total State &
SEEK	Funding	Tax Effort	Local Funding
2000-01	8,914,280	1,925,596	10,839,876
2001-02	8,713,208	2,068,254	10,781,462
2002-03	8,914,459	2,120,968	11,035,427
2003-04	9,238,941	2,179,280	11,418,221
2004-05	9,329,653	2,419,270	11,748,923
2005-06	10,218,642	2,544,631	12,763,273
2006-07	10,836,753	2,535,800	13,372,553
2007-08	11,896,954	2,663,948	14,560,902
2008-09	11,903,275	3,083,895	14,987,170
2009-10	10,590,513	3,095,529	13,686,042
2010-11	10,242,116	3,122,445	13,364,561
2011-12	10,989,058	3,152,373	14,141,431
2012-13	10,781,808	3,347,418	14,129,226
2013-14	10,271,975	3,443,143	13,715,118
2014-15	10,472,711	3,490,103	13,962,814
2015-16	10,800,949	3,779,319	14,580,268
2016-17	10,936,342	3,807,704	14,744,046
2017-18	10,826,242	4,008,230	14,834,472
2018-19	10,824,686	4,164,843	14,989,529
2019-20	10,862,972	4,487,423	15,350,395
2020-21	10,316,801	4,248,692	14,565,493
2021-22	11,067,179	4,748,322	15,815,501
2022-23	11,448,837	4,938,064	16,386,901
2023-24	11,350,082	5,149,054	16,499,136

- (1) Support Education Excellence in Kentucky (SEEK) replaces the minimum foundation program and power equalization funding. Capital Outlay is now computed at \$100 per average daily attendance (ADA). Capital Outlay is included in the SEEK base funding.
- (2) The Board established a current equivalent tax rate (CETR) of \$0.6130 for FY 2023-24. The equivalent tax rate" is defined as the rate which results when the income from all taxes levied by the district for school purposes is divided by the total assessed value of property plus the assessment for motor vehicles certified by the Commonwealth of Kentucky Revenue Cabinet.

State Budgeting Process

- i) Each district board of education is required to prepare a general school budget on forms prescribed and furnished by the Kentucky Board of Education, showing the amount of money needed for current expenses, debt service, capital outlay, and other necessary expenses of the school during the succeeding fiscal year and the estimated amount that will be received from all sources.
- ii) By September 15 of each year, after the district receives its tax assessment data from the Department of Revenue and the State Department of Education, 3 copies of the budget are forwarded to the State Department for approval or disapproval.
- iii) The State Department of Education has adopted a policy of disapproving a school budget if it is financially unsound or fails to provide for:

- a) payment of maturing principal and interest on any outstanding voted school improvement bonds
 of the district or payment of rental in connection with any outstanding school building revenue
 bonds issued for the benefit of the school district; or
- b) fails to comply with the law.

POTENTIAL LEGISLATION

No assurance can be given that any future legislation, including amendments to the Code, if enacted into law, or changes in interpretation of the Code, will not cause interest on the Bonds to be subject, directly or indirectly, to federal income taxation, or otherwise prevent owners of the Bonds from realizing the full current benefit of the tax exemption of such interest. In addition, current and future legislative proposals, if enacted into law, may cause interest on state or local government bonds (whether issued before, on the date of, or after enactment of such legislation) to be subject, directly or indirectly, to federal income taxation by, for example, changing the current exclusion or deduction rules to limit the amount of interest on such bonds that may currently be treated as tax exempt by certain individuals. For example, on August 16, 2022, President Biden signed the Inflation Reduction Act of 2022 (the "Inflation Reduction Act"). The Inflation Reduction Act imposes a minimum tax of 15 percent of the adjusted financial statement income on certain corporations whose income exceeds stated thresholds for tax years beginning after December 31, 2022. Under the Inflation Reduction Act, interest on debt obligations otherwise exempt from federal income tax would be included in the calculation of adjusted financial statement income for corporations subject to the minimum tax. Prospective purchasers of the Bonds should consult their own tax advisers regarding any pending or proposed federal tax legislation.

Further, no assurance can be given that the introduction or enactment of any such future legislation, or any action of the IRS, including but not limited to regulation, ruling, or selection of the Bonds for audit examination, or the course or result of any IRS examination of the Bonds or obligations which present similar tax issues, will not affect the market price for the Bonds.

CONTINUING DISCLOSURE

As a result of the Board and issuing agencies acting on behalf of the Board offering for public sale municipal securities in excess of \$1,000,000, the Corporation and the Board will enter into a written agreement for the benefit of all parties who may become Registered or Beneficial Owners of the Bonds whereunder said Corporation and Board will agree to comply with the provisions of the Municipal Securities Disclosure Rules set forth in Securities and Exchange Commission Rule 15c2-12 by filing annual financial statements and material events notices with the Electronic Municipal Market Access (EMMA) System maintained by the Municipal Securities Rule Making Board.

As of the date of this Official Statement, the Corporation and the Board are in compliance "in all material respects" with the reporting requirements of the Rule for the past five years.

Financial information regarding the Board may be obtained from Superintendent, Casey County Board of Education, 1922 N. U.S. 127, Liberty, Kentucky 42539, Telephone 606-787-6941.

TAX EXEMPTION; BANK QUALIFIED

Bond Counsel advises as follows with respect to the Bonds:

- (A) The Bonds and the interest thereon are exempt from income and ad valorem taxation by the Commonwealth of Kentucky and all of its political subdivisions.
- (B) The interest income from the Bonds is excludable from the gross income of the recipient thereof for Federal income tax purposes under existing law and will not be a specific item of tax preference for purposes of Federal income taxation. However, with respect to certain corporations, interest on the Bonds is taken into account in determining the annual adjusted financial statement income for the purpose of computing the alternative minimum tax imposed on corporations for tax years beginning after December 31, 2022.

(C) As a result of designations and certifications by the Board and the Corporation, indicating the issuance of less than \$10,000,000 of tax-exempt obligations during the calendar year ending December 31, 2024, the Bonds are "qualified tax-exempt obligations" within the meaning of the Internal Revenue Code of 1986, as amended.

The Corporation will provide the purchaser the customary no-litigation certificate, and the final approving Legal Opinions of Steptoe & Johnson PLLC, Bond Counsel, Louisville, Kentucky approving the legality of the Bonds. These opinions will accompany the Bonds when delivered, without expense to the purchaser.

Original Issue Premium

Certain of the Bonds may be initially offered and sold to the public at a premium ("Acquisition Premium" from the amounts payable at maturity thereon. "Acquisition Premium" is the excess of the cost of a bond over the stated redemption price of such bond at maturity or, for bonds that have one or more earlier call dates, the amount payable at the next earliest call date. The Bonds that bear an interest rate that is higher than the yield (as shown on the cover page hereof), are being initially offered and sold to the public at an Acquisition Premium (the "Premium Bonds"). For federal income tax purposes, the amount of Acquisition Premium on each bond the interest on which is excludable from gross income for federal income tax purposes ("tax-exempt bonds") must be amortized and will reduce the bondholder's adjusted basis in that bond. However, no amount of amortized Acquisition Premium on tax-exempt bonds may be deducted in determining bondholder's taxable income for federal income tax purposes. The amount of any Acquisition Premium paid on the Premium Bonds, or on any of the Bonds, that must be amortized during any period will be based on the "constant yield" method, using the original bondholder's basis in such bonds and compounding semiannually. This amount is amortized ratably over that semiannual period on a daily basis.

Holders of any Bonds, including any Premium Bonds, purchased at an Acquisition Premium should consult their own tax advisors as to the actual effect of such Acquisition Premium with respect to their own tax situation and as to the treatment of Acquisition Premium for state tax purposes.

Original Issue Discount

Certain of the Bonds (the "Discount Bonds") may be initially offered and sold to the public at a discount ("OID") from the amounts payable at maturity thereon. OID is the excess of the stated redemption price of a bond at maturity (the face amount) over the "issue price" of such bond. The issue price is the initial offering price to the public (other than to bond houses, brokers or similar persons acting in the capacity of underwriters or wholesalers) at which a substantial amount of bonds of the same maturity are sold pursuant to that initial offering. For federal income tax purposes, OID on each bond will accrue over the term of the bond. The amount accrued will be based on a single rate of interest, compounded semiannually (the "yield to maturity") and, during each semi-annual period, the amount will accrue ratably on a daily basis. The OID accrued during the period that an initial purchaser of a Discount Bond at its issue price owns it is added to the purchaser's tax basis for purposes of determining gain or loss at the maturity, redemption, sale or other disposition of that Discount Bond. In practical effect, accrued OID is treated as stated interest, that is, as excludible from gross income for federal income tax purposes.

In addition, original issue discount that accrues in each year to an owner of a Discount Bond is included in the calculation of the distribution requirements of certain regulated investment companies and may result in some of the collateral federal income tax consequences discussed above. Consequently, owners of any Discount Bond should be aware that the accrual of original issue discount in each year may result in an alternative minimum tax liability, additional distribution requirements or other collateral federal income tax consequences although the owner of such Discount Bond has not received cash attributable to such original issue discount in such year.

Holders of Discount Bonds should consult their own tax advisors as to the treatment of OID and the tax consequences of the purchase of such Discount Bonds other than at the issue price during the initial public offering and as to the treatment of OID for state tax purposes.

ABSENCE OF MATERIAL LITIGATION

There is no controversy or litigation of any nature now pending or threatened (i) restraining or enjoining the issuance, sale, execution or delivery of the Bonds, or in any way contesting or affecting the validity of the Bonds or any proceedings of the Board or Corporation taken with respect to the issuance or sale thereof or (ii) which if successful would have a material adverse effect on the financial condition of the Board.

APPROVAL OF LEGALITY

Legal matters incident to the authorization and issuance of the Bonds are subject to the approving legal opinion of Steptoe & Johnson PLLC, Bond Counsel. The form of the approving legal opinion of Bond Counsel will appear on each printed Bond.

NO LEGAL OPINION EXPRESSED AS TO CERTAIN MATTERS

Bond Counsel has reviewed the information contained in the Official Statement describing the Bonds and the provisions of the Bond Resolution and related proceedings authorizing the Bonds, but Bond Counsel has not reviewed any of the financial data, computations, tabulations, balance sheets, financial projections, and general information concerning the Corporation or District, and expresses no opinion thereon, assumes no responsibility for same and has not undertaken independently to verify any information contained herein.

BOND RATING

As noted on the cover page of this Official Statement, Moody's Investors Service has given the Bonds the indicated rating. Such rating reflects only the respective views of such organization. Explanations of the significance of the rating may be obtained from the rating agency. There can be no assurance that such rating will be maintained for any given period of time or will not be revised or withdrawn entirely by the rating agency, if in their judgement circumstances so warrant. Any such downward revision or withdrawal of such rating may have an adverse effect on the market price of the Bonds.

MUNICIPAL ADVISOR

Prospective bidders are advised that RSA Advisors, LLC ("RSA") has been employed as Municipal Advisor in connection with the issuance of the Bonds. RSA's fee for services rendered with respect to the sale of the Bonds is contingent upon the issuance and delivery thereof. Bidders may submit a bid for the purchase of the Bonds at the time of the advertised public sale, either individually or as a member of a syndicate organized to submit a bid for the purchase of the Bonds.

APPROVAL OF OFFICIAL STATEMENT

The Corporation has approved and caused this "Official Statement" to be executed and delivered by its President. In making this "Official Statement" the Corporation relied upon information furnished to it by the Board of Education of the Casey County School District and does not assume any responsibility as to the accuracy or completeness of any of the information in this Official Statement except as to copies of documents denominated "Official Terms and Conditions" and "Bid Form." The financial information supplied by the Board of Education is represented by the Board of Education to be correct. The Corporation deems this preliminary Official Statement to be final for purposes of Securities Exchange Commission Rule 15c2-12(b)(1) as qualified by the cover hereof.

No dealer, broker, salesman, or other person has been authorized by the Corporation, the Casey County Board of Education or the Municipal Advisor to give any information or representations, other than those contained in this Official Statement, and if given or made, such information or representations must not be relied upon as having been authorized by any of the foregoing. This Official Statement does not constitute an offer to sell or the solicitation of any person in any jurisdiction in which it is unlawful for such person to make such offer, solicitation or sale. Except when otherwise indicated, the information set forth herein has been obtained from the Kentucky Department of Education and the Casey County School District and is believed to be reliable; however, such information is not guaranteed as to accuracy or completeness by, and is not to be construed as a representation by the Municipal Advisor or by Counsel. The delivery of this Official Statement at any time does not imply that information herein is correct as of any time subsequent to the date hereof.

This Official Statement does not, as of its date, contain any untrue statement of a material fact or omit to state a material fact which should be included herein for the purpose for which the Official Statement is to be used or which is necessary in order to make the statements contained herein, in the light of the circumstances under which they were made, not misleading in any material respect.

By_/s/		
-	President	
By /s/		
•	Secretary	

APPENDIX A

Casey County School District Finance Corporation School Building Revenue Bonds, Series of 2024

Demographic and Economic Data

CASEY COUNTY, KENTUCKY

Liberty, the county seat of Casey County, is located 62 miles south of Lexington, Kentucky; 162 miles northeast of Nashville, Tennessee; and 97 miles southeast of Louisville, Kentucky. Liberty had an estimated population of 1,877 during 2023.

Casey County is located in the Mississippi Plateaus area of south-central Kentucky. It is a well-dissected upland area with rather broad valleys and numerous long, flat-topped ridges. Casey County, which covers a land area of 445 square miles, had a 2023 estimated population of 16,005.

The Economic Framework

In 2023, Casey County had a labor force of 5,685 people, with an unemployment rate of 4.4%. The top 5 jobs by occupation were as follows: office and administrative support - 430 (13.93%); architecture and engineering - 299 (9.69%); executive, managers, and administrators - 298 (9.65%); sales - 276 (8.94%); and education, training/library - 236 (7.64%).

Transportation

Liberty is served be U.S. Highway 127, a "AAA"-rated trucking highway, and "AA"-rated Kentucky Routes 70 and 49. Access to the Cumberland Parkway, a limited access multi-lane toll road, is 24 miles south of Liberty via U.S. 127. The Cumberland Parkway then provides access to Interstate 65 to the west; the Parkway, and Kentucky 80 provide access to Interstate 75 to the east. Fourteen trucking companies provide interstate and/or intrastate service to Liberty. The nearest rail service is provided by the Norfolk Southern Corporation and Moreland, 16 miles north of Liberty. The Liberty-Casey County Airport, located six miles west of the city, maintains a 3,000-foot paved runway. The Danville-Boyle County airport, located 24 miles north of Liberty, has a 5,000- foot and a 2,400-foot paved runway. Scheduled commercial airline service is available at Bluegrass Airport in Lexington, Kentucky (62 miles north of Liberty).

Power and Fuel

Electric power is provided to Liberty and parts of Casey County by Kentucky Utilities Company. The remainder of Casey County is served by Rural Electric Cooperative Corporations supplied by East Kentucky Power. Natural gas service is provided to Liberty by the Liberty Gas Company, which is supplied by the Texas Eastern Transmission Company.

Education

Primary and secondary education is provided to Liberty and Casey County by the Casey County School System. Thirteen institutions of higher learning are located within 60 miles of Liberty. Vocational training is available locally at the Casey County Area.

LOCAL GOVERNMENT

Structure

The city of Liberty is served by a mayor and six council members. The mayor is elected to a four-year term and the council members serve two-year terms. Casey County is served by a county judge/executive and four magistrates. The judge/executive and magistrates are elected to four-year terms.

Planning and Zoning

City agency - Liberty Planning Commission

Zoning enforced - Within city limits only

Subdivision regulations enforced - within city only

Local codes enforced - Building and housing codes

Mandatory state codes enforced - Kentucky Plumbing Code, National Electric Code, Kentucky Boiler Regulations and Standards, Kentucky Building Code (modeled after BOCA code)

Local Fees and Licenses

The City of Liberty requires a \$10 vehicle sticker for each vehicle owned by persons living or working within the city limits.

Property Taxes

The Kentucky Constitution requires the state to tax all classes of taxable property, and state statues allow local jurisdictions to tax only a few classes. All locally taxed property is subject to county taxes and school district taxes (either a county school district or an independent school district). Property located inside of city limits may also be subject to city property taxes.

Special local taxing jurisdictions (fire protection districts, watershed districts, and sanitation districts) levy taxes within their operating areas (usually a small portion of community or county).

Property assessments in Kentucky are at 100% fair cash value. A 15% reduction is automatically granted for accounts receivable.

LABOR MARKET STATISTICS

The Liberty-Casey County Labor Market Area includes Casey County and the adjoining Kentucky counties of Adair, Boyle, Lincoln, Marion, Pulaski, Russell, and Taylor.

Population

<u>Area</u>	<u>2021</u>	<u>2022</u>	<u>2023</u>
Casey County	15,858	16,240	16,005
Liberty	2,143	2,043	1,877

Source: Kentucky Cabinet for Economic Development.

Population Projections

<u>Area</u>	<u>2025</u>	<u>2030</u>	<u>2035</u>
Casey County	15,764	15,544	15,261

Source: Kentucky Data Center, University of Louisville and Kentucky Cabinet for Economic Development.

EDUCATION

Public Schools

	<u>Casey County</u>
Total Enrollment (2022-23)	2,107
Pupil-Teacher Ratio (2022-23)	14 - 1

Vocational Training

Vocational training is available at both the state vocational-technical schools and the area vocational education centers. The state vocational-technical schools are post-secondary institutions. The area vocational education centers are designed to supplement the curriculum of high school students. Both the state vocational-technical schools and the area vocational education centers offer evening courses to enable working adults to upgrade current job skills.

Arrangements can be made to provide training in the specific production skills required by an industrial plant. Instruction may be conducted either in the vocational school or in the industrial plant, depending upon the desired arrangement and the availability of special equipment.

Bluegrass State Skills Corporation

The Bluegrass State Skills Corporation, an independent public corporation created and funded by the Kentucky General Assembly, provides programs of skills training to meet the needs of business and industry from entry level to advanced training, and from upgrading present employees to retraining experienced workers.

The Bluegrass State Skills corporation is the primary source for skills training assistance for a new or existing company. The Corporation work in partnership with other employment and job training resources and programs, as well as Kentucky's economic development activities, to package a program customized to meet the specific needs of a company.

Vocational Schools:

		Enrollment
Vocational School	Location	2022-23
Barren County ATC	Glasgow, KY	858
Casey County ATC	Liberty, KY	513
Corbin Independent ATC	Corbin, KY	526
Garrard County ATC	Lancaster, KY	375
Green County ATC	Greensburg, KY	337
Jackson County ATC	McKee, KY	337
Lake Cumberland ATC	Russell Springs, KY	748
Lincoln County ATC	Stanford, KY	309
Madison County ATC	Richmond, KY	723
Marion County ATC	Lebanon, KY	748
Meade County College & Career Center	Brandenburg, KY	489
Monroe County ATC	Tompkinsville, KY	517
Nelson County ATC	Bardstown, KY	754
Pulaski County ATC	Somerset, KY	296
Rockcastle County ATC	Mt. Vernon, KY	402
Shelby County ATC	Shelbyville, KY	430
Wayne County ATC	Monticello, KY	593
Source: Kentucky Department of Education		

Source: Kentucky Department of Education

Colleges and Universities

		Undergraduate
School Name	Location	Enrollment Fall 2022
Asbury University	Wilmore, KY	1,404
Berea College	Berea, KY	1,433
Campbellsville University	Campbellsville, KY	4,666
Centre College	Danville, KY	1,357
Eastern KY University	Richmond, KY	12,072
Georgetown College	Georgetown, KY	1,233
Kentucky State University	Frankfort, KY	1,610
Lindsey Wilson College	Columbia, KY	1,753
Midway University	Midway, KY	1,663
Spalding University	Louisville, KY	767
Sullivan University	Louisville, KY	2,085
Transylvania University	Lexington, KY	981
University of the Cumberlands	Williamsburg, KY	5,174
University of Kentucky	Lexington, KY	22,735
University of Louisville	Louisville, KY	15,921
Source: U.S. News & World Report		

EXISTING INDUSTRY

<u>Firm</u>	<pre>Product(s)/Service(s)</pre>	Employment
Bethelridge:		
Casey Stone Co.	Crushed agricultural limestone & asphalt	15
Liberty:		
Calhoun Creek Trading Co., Inc.	Machine shop	6
Central Kentucky Custom Meats	Custom slaughter cattle and hogs, deer processing	6
Goose Creek Inc.	Wholesale candle and clock manufacturer	N/A
White's Woodworking	Wooden kitchen cabinets, counter tops	18
Wolford & Wethington Co. Inc.	Rough lumber, KD lumber, fencing and posts	30

Source: Kentucky Directory of Business & Industry (1/7/2020).

APPENDIX B

Casey County School District Finance Corporation School Building Revenue Bonds Series of 2024

Audited Financial Statement ending June 30, 2023

CASEY COUNTY SCHOOL DISTRICT

BASIC FINANCIAL STATEMENTS
AND SUPPLEMENTARY INFORMATION
YEAR ENDED JUNE 30, 2023
with
REPORT OF INDEPENDENT AUDITORS

TABLE OF CONTENTS

Independent Auditor's Report	
Management's Discussion and Analysis	4
Basic Financial Statements	
Government-wide Financial Statements:	
Statement of Net Position	9
Statement of Activities	10
Fund Financial Statements	
Balance Sheet – Governmental Funds	11
Reconciliation of the Balance Sheet – Governmental Funds to the Statement of Net Position	12
Statement of Revenues, Expenditures, and Changes in Fund Balances – Governmental Funds	13
Reconciliation of the Statement of Revenues, Expenditures, and Changes in Fund Balances – Governmental Funds to the Statement of Activities	14
Statement of Net Position – Proprietary Funds	15
Statement of Revenues, Expenses, and Changes in Net Position – Proprietary Funds	16
Statement of Cash Flows – Proprietary Funds	17
Statement of Fiduciary Net Position	19
Statement of Changes – Fiduciary Net Position	20
Notes to the Basic Financial Statements	21
Required Supplementary Information	
Statement of Revenues, Expenditures, and Changes in Fund Balance – Budget and Actual – General Fund	50
Statement of Revenues, Expenditures, and Changes in Fund Balance – Budget and Actual – Special Revenue Fund	51

Notes to Required Supplementary Information – Budget and Actual – General Fund and Special Revenue Fund	52
Schedule of the District's Proportionate Share of the Net Pension Liability – County Employees Retirement System	
Schedule of District Contributions – County Employees Retirement System	54
Notes to Required Supplementary Information – County Employees Retirement System – Pension Fund	55
Schedule of District's Proportionate Share of Net OPEB Liability – County Employees Retirement System – Medical Insurance Plan	56
Schedule of District Contributions – County Employees Retirement System- Medical Insurance Plan	57
Note to Required Supplementary Information – County Employees Retirement System- Medical Insurance Plan	58
Schedule of the State's Proportionate Share of the Net Pension Liability – Kentucky Teachers' Retirement System	59
Schedule of State Contributions – Kentucky Teacher's Retirement System	60
Notes to Required Supplementary Information – Kentucky Teacher's Retirement System	61
Schedule of the State's Proportionate Share of Net OPEB Liability – Kentucky Teachers' Retirement System Medical Insurance Plan	62
Schedule of State Contributions – Kentucky Teachers' Retirement System – Medical Insurance Plan	63
Notes to Required Supplementary Information – Kentucky Teachers' System – Medical Insurance Plan	64
Schedule of the States' Proportionate Share of Net OPEB Liability – Kentucky Teachers' Retirement System– Life Insurance P	an65
Schedule of State Contributions – Kentucky Teachers' Retirement System – Life Insurance Plan	66
Note to Required Supplementary Information – Kentucky Teachers' Retirement System – Life Insurance Fund	
Other Supplementary Information	
Combining Balance Sheet - Non-major Governmental Funds	68
Combining Statement of Revenues, Expenditures, and Changes in Fund Balances – Non-major Governmental Funds	
Combined Statement of Revenues, Expenditures, and Changes in Fund Balances – Elementary and Middle School Activity Funds	70

Statement of Revenues, Expenditures, and Changes in Fund Balances – Casey County High School Activity Fund	71
Schedule of Expenditures of Federal Awards	73
Notes to the Schedule of Expenditures of Federal Awards	76
Report on Internal Control over Financial Reporting and on Compliance and	
Other Matters Based on an Audit of Basic Financial Statements	
Performed in Accordance with Government Auditing Standards	11
Report on Compliance for Each Major Federal Program and Report on	
Internal control Over Compliance Required by Uniform Guidance	79
Schedule of Findings and Questioned Costs – Major Programs	83
Schedule of Prior Year Audit Findings	85
Independent Auditors' Transmittal Letter for	
Independent Auditors' Transmittal Letter for Management Letter Comments	87
Management Letter Comments	88



Certified Public Accountants and Business Advisors

INDEPENDENT AUDITOR'S REPORT

Kentucky State Committee for School District Audits Members of the Board of Education Casey County Board of Education Liberty, Kentucky

Report on the Audit of the Financial Statements

Opinions

We have audited the accompanying financial statements of the governmental activities, the business-type activities, each major fund, and the aggregate remaining fund information of Casey County Board of Education (District), as of and for the year ended June 30, 2023, and the related notes to the financial statements, which collectively comprise the District's basic financial statements as listed in the table of contents.

In our opinion, the financial statements referred to above present fairly, in all material respects, the respective financial position of the governmental activities, the business-type activities, each major fund, and the aggregate remaining fund information of the Casey County Board of Education, as of June 30, 2023, and the respective changes in financial position and, where applicable, cash flows thereof for the year then ended in accordance with accounting principles generally accepted in the United States of America.

Basis for Opinions

We conducted our audit in accordance with auditing standards generally accepted in the United States of America, the standards applicable to financial audits contained in Government Auditing Standards, issued by the Comptroller General of the United States, and the audit requirements of Title 2 U.S. Code of Federal Regulations Part 200, Uniform Administrative Requirements, Cost Principles, and Audit Requirements for Federal Awards (Uniform Guidance); and the audit requirements prescribed by the Kentucky State Committee for School District Audits in the Independent Auditor's Contract. Our responsibilities under those standards are further described in the Auditor's Responsibilities for the Audit of the Financial Statements section of our report. We are required to be independent of the Casey County Board of Education, and to meet our other ethical responsibilities, in accordance with the relevant ethical requirements related to our audit. We believe that the audit evidence we have obtained is sufficient and appropriate to provide a basis for our audit opinions.

Responsibilities of Management for the Financial Statements

Management is responsible for the preparation and fair presentation of these financial statements in accordance with accounting principles generally accepted in the United States of America; this includes the design, implementation, and maintenance of internal control relevant to the preparation and fair presentation of financial statements that are free from material misstatement, whether due to fraud or error.

In preparing the financial statements, management is required to evaluate whether there are conditions or events, considered in the aggregate, that raise substantial doubt about the Casey County Board of Education's ability to continue as a going concern for twelve months beyond the financial statement date, including any currently known information that may raise substantial doubt shortly thereafter.



Auditors' Responsibilities for the Audit of the Financial Statement

Our objectives are to obtain reasonable assurance about whether the financial statements as a whole are free from material misstatement, whether due to fraud or error, and to issue an auditor's report that includes our opinions. Reasonable assurance is a high level of assurance but is not absolute assurance and therefore is not a guarantee that an audit conducted in accordance with generally accepted auditing standards will always detect a material misstatement when it exists. The risk of not detecting a material misstatement resulting from fraud is higher than for one resulting from error, as fraud may involve collusion, forgery, intentional omissions, misrepresentations, or the override of internal control. Misstatements are considered material if there is a substantial likelihood that, individually or in the aggregate, they would influence the judgment made by a reasonable user based on the financial statements.

In performing an audit in accordance with generally accepted auditing standards and Government Auditing Standards, we:

- Exercise professional judgment and maintain professional skepticism throughout the audit.
- Identify and assess the risks of material misstatement of the financial statements, whether due to fraud or
 error, and design and perform audit procedures responsive to those risks. Such procedures include
 examining, on a test basis, evidence regarding the amounts and disclosures in the financial statements.
- Obtain an understanding of internal control relevant to the audit in order to design audit procedures that are appropriate in the circumstances, but not for the purpose of expressing an opinion on the effectiveness of the District's internal control. Accordingly, no such opinion is expressed.
- Evaluate the appropriateness of accounting policies used and the reasonableness of significant accounting
 estimates made by management, as well as evaluate the overall presentation of the financial statements.
- Conclude whether, in our judgment, there are conditions or events, considered in the aggregate, that raise substantial doubt about the District's ability to continue as a going concern for a reasonable period of time.

We are required to communicate with those charged with governance regarding, among other matters, the planned scope and timing of the audit, significant audit findings, and certain internal control related matters that we identified during the audit.

Required Supplementary Information

Accounting principles generally accepted in the United States of America require that the management's discussion and analysis and budgetary comparison information and the pension and other postemployment benefits liability and contributions information per the table of contents be presented to supplement the basic financial statements. Such information is the responsibility of management and, although not a part of the basic financial statements, is required by the Governmental Accounting Standards Board, who considers it to be an essential part of financial reporting for placing the basic financial statements in an appropriate operational, economic, or historical context. We have applied certain limited procedures to the required supplementary information in accordance with auditing standards generally accepted in the United States of America, which consisted of inquiries of management about the methods of preparing the information and comparing the information for consistency with management's responses to our inquiries, the basic financial statements, and other knowledge we obtained during our audit of the basic financial statements. We do not express an opinion or provide any assurance on the information because the limited procedures do not provide us with sufficient evidence to express an opinion or provide any assurance.

Supplementary Information

Our audit was conducted for the purpose of forming opinions on the financial statements that collectively comprise the Casey County Board of Education's basic financial statements. The accompanying combining and individual nonmajor fund financial statements and schedule of expenditures of federal awards, as required by Title 2 U.S. Code of Federal Regulations Part 200, Uniform Administrative Requirements, Cost Principles, and Audit Requirements for Federal Awards, are presented for purposes of additional analysis and are not a required part of the basic financial statements. Such information is the responsibility of management and was derived from and relates directly to the underlying accounting and other records used to prepare the basic financial statements.

The information has been subjected to the auditing procedures applied in the audit of the basic financial statements and certain additional procedures, including comparing and reconciling such information directly to the underlying accounting and other records used to prepare the basic financial statements or to the basic financial statements themselves, and other additional procedures in accordance with auditing standards generally accepted in the United States of America.

In our opinion, the combining and individual nonmajor fund financial statements and the schedule of expenditures of federal awards are fairly stated, in all material respects, in relation to the basic financial statements as a whole.

Other Reporting Required by Governmental Auditing Standards

In accordance with Government Auditing Standards, we have also issued our report, dated December 20, 2023, on our consideration of Casey County Board of Education's internal control over financial reporting and on our tests of its compliance with certain provisions of laws, regulations, contracts, and grant agreements and other matters. The purpose of that report is solely to describe the scope of our testing of internal control over financial reporting and compliance and the results of that testing, and not to provide an opinion on the effectiveness of the District's internal control over financial reporting or on compliance. The report is an integral part of an audit performed in accordance with Government Auditing Standards in considering Casey County Board of Education's internal control over financial reporting and compliance.

Cloyd & Associates, PSC London, Kentucky December 20, 2023

CASEY COUNTY SCHOOL DISTRICT MANAGEMENT'S DISCUSSION AND ANALYSIS (MD&A) Year ended June 30, 2023

The management of Casey County School District offers readers this narrative overview and analysis of the financial activities and educational programs of the District for the fiscal year ended June 30, 2023. We encourage readers to review the information presented here in conjunction with additional information found within the body of this audit.

This Management Discussion and Analysis (MD&A) is an element of the reporting model adopted by the Governmental Accounting Standards Board (GASB) in their Statement No. 34, Basic Financial Statements - and Management's Discussion and Analysis - for State and Local Governments, issued June 1999; GASB Statement No. 37, Basic Financial Statement - and Management Discussion and Analysis - for State and Local Governments: Omnibus, an amendment to GASB Statements No. 21 and No. 34, issued in June 2001; and in GASB Statement No. 38, Certain Financial Statement Note Disclosures, issued in 2001. Certain comparative information between the current year and the prior year is required to be presented in the MD&A.

FINANCIAL HIGHLIGHTS

- The ending balance of cash and cash equivalents for the district for the year ended June 30, 2023 (FY23) was \$12.2 million.
- The District's property tax is derived from residential growth and assessments. The District levied FY23
 property tax rates of 48.7 cents per \$100 for real estate, 48.8 cents per \$100 for business personal
 property tax and 56.3 cents per \$100 for motor vehicles. The District levied a 3% utility tax rated in a
 prior year and it is still active.
- The District ended FY23 with an unassigned fund balance in the general fund of approximately \$7.3 million reflecting a \$979,000 increase from the prior year.
- Bonds are issued as the District constructs and/or renovates facilities consistent with long-range facilities plan that was established with community input and in keeping with the Kentucky Department of Education's stringent compliance requirements. The District's total bonded debt increased by \$1.02 million in FY23.
- At the end of FY23, the District reported a net pension liability of \$9,811,362 related to the County Employees Retirement System.
- At the end of FY23, the District reported a net post-employment benefit obligation of liability of \$2.68 million related to the County Employees Retirement System and \$4.77 million related to Kentucky Teachers Retirement.

Year ended June 30, 2023

OVERVIEW OF FINANCIAL STATEMENTS

This discussion and analysis are intended to serve as an introduction to the District's basic financial statements. The District's basic financial statements comprise three components: 1) government-wide financial statements, 2) fund financial statements, and 3) notes to the financial statements. This report also contains other supplementary information to the basic financial statements themselves.

Government-wide financial statements. The government-wide financial statements are designed to provide readers with a broad overview of the District's finances, in a manner similar to a private-sector business.

The statement of net position presents information on all of the District's assets and liabilities, with the difference between the two reported as net position. Over time, increases or decreases in net position may serve as a useful indicator of whether the financial position of the District is improving or deteriorating.

The statement of activities presents information showing how the District's net position changed during the most recent fiscal year. All changes in net position are reported as soon as the underlying event giving rise to the change occurs, regardless of the timing of related cash flows. Thus, revenues and expenses are reported in this statement for some items that will only result in cash flows in future fiscal periods.

The government-wide financial statements outline functions of the District that are primarily supported by property taxes and intergovernmental revenues (governmental activities). The governmental activities of the District include instruction, support services, operation and maintenance of plant, student transportation, and operation of non-instructional services. Fixed asset acquisitions and related debt are also supported by taxes and intergovernmental revenues.

The government-wide financial statements can be found on the table of contents of this report.

Fund financial statement. A fund is a grouping of related accounts that is used to maintain control over resources that have been segregated for specific activities and objectives. There is a state mandated uniform system and chart of accounts for all Kentucky public school districts utilizing the MUNIS administrative software. The District uses fund accounting to ensure and demonstrate compliance with finance-related legal requirements. All of the funds of the District can be divided into three categories: governmental, proprietary, and fiduciary funds. Fiduciary funds are trust funds established by benefactors to aid in student education, welfare and teacher support. The proprietary funds are our food service and day care operations. All other activities of the District are included in the governmental funds. The basic governmental fund financial statements can be found on the table of contents of this report.

Notes to the financial statements. The notes provide additional information that is essential to a full understanding of the data provided in the government-wide and fund financial statements. The financial statements can be found on the table of contents of this report.

GOVERNMENT-WIDE FINANCIAL ANALYSIS

The largest portion of the District's net position reflects its investment in capital assets (e.g., land and improvements, buildings and improvements, vehicles, furniture and equipment and construction in progress), less any related debt used to acquire those assets that are still outstanding. The District used these capital assets to provide services to its students; consequently, these assets are not available for future spending.

Although the District's investment in its capital assets is reported net of related debt, it should be noted that the resources needed to repay this debt must be provided from other sources, since the capital assets themselves cannot be used to liquidate these liabilities. The District's financial position is the product of several financial transactions including the net results of activities, the acquisition and payment of debt, the acquisition and disposal of capital assets, and the depreciation of capital assets.

Net Position for the period ending June 30, 2023

Fiscal year 2023 government-wide net position compared to 2022 is as follows:

	2023	2022
Current and other assets	\$ 14,931,072	\$ 11,086,258
Capital assets	35,196,803	34,419,098
Total assets	50,127,875	\$ 45,505,356
Deferred outflow of resources	6,788,633	\$ 4,359,861
Current liabilities	3,050,664	\$ 2,337,987
Noncurrent liabilities	31,573,462	27,740,041
Total Liabilities	34,624,126	\$ 30,078,028
Deferred inflows of resources	4,928,844	\$ 5,628,359
Net investment in capital assets,	19,429,502	\$ 19,158,254
Permanent non-spendable	79,243	5,807
Restricted net position	2,709,998	888,634
Committed net position	2,275,500	2,275,500
Assigned net position	176,660	117,048
Unrestricted net position	(7,307,365)	(8,286,413)
Total net position	\$ 17,363,538	\$ 14,158,830

Net Position may serve over time as a useful indicator of a government's financial position. In the case of the District, governmental assets exceeded liabilities by approximately \$17,825,239, proprietary liabilities exceed assets by \$461,701 and total assets exceeded liabilities by \$17,363,538 at June 30, 2023.

The District had an overall increase in unrestricted net position of \$979,048.

The following table presents a fund accounting comparison and summary of revenue and expense for Government Funds only for the fiscal years 2023 and 2022:

See table on next page

		2023		2022
Total Revenue	\$	35,353,898	\$	30,913,053
Expenditures and other financing uses				
Instruction		19,931,391		17,949,806
Student support services		1,546,072		1,365,859
Instructional Support		1,028,511		997,965
District Administration		617,996		755,961
School Administrations		1,295,055		1,210,562
Business Operations		760,962		996,576
Plant Operation and Maintenance		3,271,835		2,848,470
Student Transportation		2,075,668		2,074,345
Facilities Acquisition and Construction		1,698,237		167,110
Community Service		351,329		292,108
Other		219,892		137,874
Debt Service:	-	1,998,629	-	1,996,312
Total Expenditures	_	34,795,577	_	30,792,948
Excess revenues (expendiatures)		558,321		120,105
Other Financing Sources (uses)				
Proceeds from sale or fixed assets		144,467		
Bond proceeds		2,660,000		
Transfers In		2,298,977		1,343,516
Transfers Out		(2,298,977)	_	(1,343,516
Total Other Financing sources (uses)	_	2,804,467		- 2
Net Changes in Fund Balance	\$	3,362,788	\$	120,105

On-behalf payments are included in the above amounts. On-behalf, as defined by the KDE, are payments the state makes on behalf of employees to the various agencies for health and life insurance, retirement, and administration fees. The on-behalf payments are allocated to expense as mandated by the KDE and are credited to revenues; therefore, have no effect on the District's level fund balance.

BUDGETARY IMPLICATION

In Kentucky the public-school fiscal year is July 1 through June 30; other programs, such as, some federal programs operate on a different fiscal calendar, but are reflected in the District's overall budget. By law, the budget must have a minimum 2% contingency. The District adopted a working budget with a contingency that exceeded the 2% minimum. Significant variations in the actual results of operations and the final budget are primarily due to on-behalf payments that are included in the financial statements but are not budgeted by the District.

CASEY COUNTY SCHOOL DISTRICT MANAGEMENT'S DISCUSSION AND ANALYSIS (MD&A) - CONTINUED Year ended June 30, 2023

Comments on Budget Comparisons

- The District's total general fund revenues for the fiscal year ended June 30, 2023 were \$23,265,472 excluding transfers, proceeds from the sale of assets and capital lease proceeds.
- General fund budgeted revenue compared to actual revenue varied from line item to line item with the ending actual balance being \$3,884,572 more than budget or 20.04% more than the budget.
- The total cost of all general fund programs and services for the fiscal year ended June 30, 2023 was \$22,398,093.
- General fund budgeted expenditures compared to actual expenditures varied from line item to line item with the ending actual balance being \$3,153,806 less than budget or 12.34% less than budget.

Contacting the District's Financial Management

This financial report is designed to provide our citizens, taxpayers, customers, investors and creditors with a general overview of the District's finances and to demonstrate the District's accountability for the money it receives.

Questions regarding this report should be directed to the Superintendent (606) 787-6941, or to the Finance Officer (606) 787-6941 or by mail at 1922 US-127, Liberty, KY 42539.

	(Governmental Activities		Business- Type Activities		Total
ASSETS						2200
Cash and cash equivalents	\$	11,267,026	\$	938,338	\$	12,205,364
Accounts receivable:						
Other		2,516,331	*	22,653		2,538,984
Inventories for consumption				107,481		107,481
Prepaid expense		79,243		-		79,243
Capital Assets, net						
Nondepreciable		2,787,780				2,787,780
Depreciable	-	32,225,254	-	183,769	-	32,409,023
Total assets	_	48,875,634	_	1,252,241	_	50,127,875
DEFERRED OUTFLOW OF RESOURCES						
Deferred outflows from refunding bonds		189,533				189,533
Deferred outflows - OPEB KTRS		2,940,521		- 8		2,940,521
Deferred outflows - OPEB CERS		1,045,677		182,986		1,228,663
Deferred outflows - PENSION	_	2,068,008	_	361,908	_	2,429,916
	-	6,243,739	_	544,894	_	6,788,633
LIABILITIES		010-240				400.000
Accounts payable		593,243				593,243
Accrued expenses		98,837		+		98,837
Advances from grantors		472,600		*		472,600
Current maturities of bond obligations		1,720,000				1,720,000
Current portion of accumulated sick leave		72,184				72,184
Interest payable		93,799				93,799
Net OPEB liability - KTRS		4,767,000				4,767,000
Net OPEB liability -CERS		2,279,163		398,856		2,678,019
Net PENSION liability		8,350,036		1,461,326		9,811,362
Noncurrent maturities of bond obligations, net of						
bond discount		14,236,834		120		14,236,834
Noncurrent portion of accumulated sick leave	-	80,248	_		_	80,248
Total liabilities		32,763,944		1,860,182		34,624,126
DEFERRED INFLOW OF RESOURCES						
Deferred inflows - OPEB KTRS		2,252,000				2,252,000
Deferred inflows - OPEB CERS		1,241,706		217,287		1,458,993
Deferred inflows - PENSION		1,036,484		181,367		1,217,851
4 4 4 4 4 4 4 4 4 4 4 4 4 4 4 4 4 4 4 4		4,530,190		398,654		4,928,844
NET POSITION			1			
Net investment in capital assets		19,245,733		183,769		19,429,502
Permanent non-spendable		79,243				79,243
Restricted		2,570,463		139,535		2,709,998
Committed		2,275,500				2,275,500
Assigned		176,660		200		176,660
Unrestricted	-	(6,522,360)	_	(785,005)	_	(7,307,365
Total net position	\$	17,825,239	\$	(461,701)	\$	17,363,538

			Program Revenu	ies		xpense) Revenu	
	Expenses	Charges for Services	Operating Grants and Contributions	Capital Grants and Contributions	Governmental Activities	Business- Type Activities	Total
FUNCTIONS/PROGRAMS	Expenses	Services	CONTRIBUTIONS	Contributions	Activities	Activities	Total
Governmental activities Instruction	\$ 20,229,019	s -	\$ 10.813.961	\$ -	\$ (9,415,058)	s -	\$ (9,415,058)
Student	1,553,576	-	830,505		(723,071)		(723,071)
Instructional support	1,028,511	-	549,818	2	(478,693)		(478,693)
District administration	635,760		339,862		(295,898)		(295,898)
School administration	1,304,107		697,145		(606,962)		(606,962)
Business support	760,962		406,792		(354,170)	-	(354,170)
Plant operations and maintenance	3,568,957		1,907,881		(1,661,076)	- 2	(1,661,076)
Student transportation	2,075,668		1,109,604		(966,064)		(966,064)
Non-instructional	678,454		362,686		(315,768)		(315,768)
Interest on long-term debt	356,792	-		2,178,425	1,821,633	-	1,821,633
Total governmental activities	32,191,806		17,018,254	2,178,425	(12,995,127)	4	(12,995,127)
Business-type activities							
Food Service	2,575,177	133,168	2,196,630			(245,379)	(245,379)
Childcare Fund	39,062	81,747	68,782	-		111,467	111,467
Total business-type activities	2,614,239	214,915	2,265,412			(133,912)	(133,912)
Total primary government	\$ 34,806,045	\$ 214,915	\$ 19,283,666	\$ 2,178,425	(12,995,127)	(133,912)	(13,129,039)
			General reven	ues			
			Taxes: Property		3,312,297		3,312,297
			Motor vehi	cle	743,633	- 2	743,633
			Utility	010	873,619		873,619
			Student activ	ition	393,970		393,970
			Earnings on		538,144	37,051	575,195
				nvesunents		37,031	
			State grants	ar a share.	10,160,850		10,160,850
			Other local a		134,706	· ·	134,706
			Amortization Gain/(loss) o	21.272.222.271	(5,000)		(5,000)
			of assets		144,467	- 12	144,467
			Total ge	neral revenues	16,296,686	37,051	16,333,737
			Change in net	position	3,301,559	(96,861)	3,204,698
			Net position Jul	y 1, 2022	14,523,680	(364,840)	14,158,840
			Net position as	s of June 30, 2023	\$ 17,825,239	\$ (461,701)	\$ 17,363,538

BALANCE SHEET -GOVERNMENTAL FUNDS June 30, 2023

	_	General Fund	_	Special Revenue Fund	_	Contruction Fund	Go	Other vernmental Funds	G	Total overnmental Funds
ASSETS								2000000		
Cash and cash equivalents Accounts receivable:	\$	8,469,488	\$		\$	2,345,627	\$	451,911	\$	11,267,026
Other		238,377		2,276,804		-		1,150		2,516,331
Prepaid expense		79,243		-				-		79,243
Interfund receivable	=	1,639,766	-	-	_		-		_	1,639,766
Total assets	\$	10,426,874	\$	2,276,804	\$	2,345,627	\$	453,061	\$	15,502,366
LIABILITIES AND FUND BALANCES										
Liabilities										
Interfund payable	\$		\$	1,639,766	\$		\$		\$	1,639,766
Accounts payable		128,395		1,130		463,300		418		593,243
Accrued expenses		98,837		-		-		-		98,837
Advances from grantors	-	-	_	472,600	-	-	-		-	472,600
Total liabilities		227,232	_	2,113,496	_	463,300	_	418	_	2,804,446
Fund balances										
Non-spendable		79,243		-		-				79,243
Restricted		72,185		163,308		1,882,327		452,643		2,570,463
Committed		2,275,500		W. M. G.		-		-		2,275,500
Assigned		176,660		-		-		-		176,660
Unassigned		7,596,054	_		-		=		_	7,596,054
Total fund balances	_	10,199,642	_	163,308	_	1,882,327	_	452,643	_	12,697,920
Total liabilities and fund balances	\$	10,426,874	\$	2,276,804	\$	2,345,627	\$	453,061	\$	15,502,366

RECONCILIATION OF THE BALANCE SHEET - GOVERNMENTAL FUNDS TO THE STATEMENT OF NET POSITION June 30, 2023

Total fund balances - governmental funds	\$	12,697,920
Amounts reported for governmental activities in the statement of net position are different because:		
Capital assets used in governmental activities are not current financial resources and, therefore, are not reported as assets in governmental funds.		35,013,034
Deferred outflows of resources are not recorded in the government fund financials because they do not affect current resources but are recorded in the statement of net position.		6,243,739
Bonds payable are not reported in the governmental fund balance sheet because they are not due and payable in the current period, but they are presented in the statement of net position.		(15,956,834)
The accumulated sick leave is not reported in the governmental fund balance sheet because it is not due and payable in the current period, but it is presented in the statement of net position.		(152,432)
Net OPEB obligation is not reported in the governmental fund balance sheet because it is not due and payable in the current period, but it is presented in the statement of net position.		(7,046,163)
Net pension obligation is not reported in the governmental fund balance sheet because it is not due and payable in the current period, but it is presented in the statement of net position.		(8,350,036)
Deferred inflows of resources are not recorded in the government fund financials because they do not affect current resources but are recorded in the statement of net position.		(4,530,190)
Interest payable is not reported in the governmental fund balance sheet because it is not due and payable in the current period, but it is presented		
in the statement of net position.	_	(93,799)
Total net position - governmental activities	\$	17,825,239

STATEMENT OF REVENUES, EXPENDITURES, AND CHANGES IN FUND BALANCES - GOVERNMENTAL FUNDS

Year ended June 30, 2023

		General Fund	į	Special Revenue Fund	C	Construction Fund	Other Governmental Funds	G	Total overnmental Funds
Revenues									
From local sources									
Taxes									
Property	S	2,912,130	\$	2	S	-	400,167	\$	3.312.297
Motor vehicle	-	743,633			-	-			743,633
Utility		873,619		-					873,619
Food service student activity		5.0,0.0					49,635		49,635
Student activities							344,335		344,335
Earnings on investments		479,535		6,858		40,965	10,786		538,144
Other local		44,112		73,301		40,303	17,293		134,706
		44,112		13,301		-	17,293		134,700
Intergovernmental - State		44 004 455							44 004 455
SEEK		11,234,155							11,234,155
Other		6,804,490		1,177,933		~	2,178,425		10,160,848
Intergovernmental - Federal	_	173,798	_	7,788,728	_			_	7,962,526
Total revenues	_	23,265,472		9,046,820	_	40,965	3,000,641	_	35,353,898
Expenditures									
Current:									
Instruction		12,293,823		7,294,706		-	342,862		19,931,391
Student		1,455,776		90,296			X 130 X X X		1,546,072
Instructional support		633,369		389,236			5,906		1,028,511
District administration		617,996		000,200			0,000		617,996
School administration		1,295,055		4					1,295,055
Business support		757,307		3,655					760,962
				21,618					
Plant operations and maintenance		3,250,217					2 542		3,271,835
Student transportation		2,070,856		1,300		-	3,512		2,075,668
Non-instructional		*****		179,120		-	40,772		219,892
Community services		23,694		327,635		7 323 255			351,329
Site improvement		-		-		1,698,237			1,698,237
Debt service	_		-		_		1,998,629	=	1,998,629
Total expenditures	_	22,398,093	_	8,307,566		1,698,237	2,391,681	_	34,795,577
Excess (deficit) of revenues									
over (under) expenditures		867,379		739,254		(1,657,272)	608,960		558,321
Other financing sources (uses)									
Gain on sale of assets		144,467					-		144,467
Bond proceeds		-				2,660,000			2,660,000
Transfers in		725,742		65,498		767,885	739,852		2,298,977
Transfers out	_	(60,000)	_	(767,886)	_	, ,	(1,471,091)	_	(2,298,977)
Total other financing sources (uses)		810,209		(702,388)		3,427,885	(731,239)		2,804,467
Net change in fund balance		1,677,588		36,866		1,770,613	(122,279)		3,362,788
						222-0	22,122		0.000 100
Fund balance as of June 30, 2022	-	8,522,054	-	126,442	-	111,714	574,922	-	9,335,132
Fund balance as of June 30, 2023	S	10,199,642	\$	163,308	\$	1,882,327	\$ 452,643	\$	12,697,920

RECONCILIATION OF THE STATEMENT OF REVENUES, EXPENDITURES, AND CHANGES IN FUND BALANCES - GOVERNMENTAL FUNDS TO THE STATEMENT OF ACTIVITIES Year ended June 30, 2023

Net change in total fund balances - governmental funds	\$	3,362,788
Amounts reported for governmental activities in the Statement of Activities are different because:		
Capital outlays are reported as expenditures in the governmental fund financial statements because they use current financial resources, but they are treated as assets in the statement of net position and depreciated over their estimated economic lives. The difference is the amount by which depreciation exceeds		
capital outlay for the year.		805,190
Amortization of deferred outflows or resources is not recognized in the governmental		
fund financial statements, but is a component of interest in the Statement of Activities.		(63,145)
Bond and capital lease payments are recognized as expenditures of current		
financial resources in the governmental fund financial statements, but are reductions of liabilities in the Statement of Net Position.		(1.010.000)
reductions of liabilities in the Statement of Net Position.		(1,010,000)
Decrease in bond discount is recognized on the Statement of Activities but is not recognized on the fund financial staments.		(5,000)
Calculated pension and OPEB expense is not recognized on the governmental fund		
financial statements, but is recognized as an expense on the Statement of Activities.		004.040
while pension contributions are deferred on the Statement of Net Position		221,210
Accumulated sick leave is recognized by the amount earned in the statement of		
activities, but the governmental fund financial statements only recognize the		// 0041
obligations anticipated to be retired from existing financial resources.		(1,321)
Interest payments are recognized as expenditures of financial resources in the		
governmental fund financial statements, but are expensed as incurred in the		12.00
Statement of Activities.	-	(8,163)
Change in net position - governmental activities	\$	3,301,559

STATEMENT OF NET POSITION -PROPRIETARY FUNDS June 30, 2023

Accounts Receivable 22,653 - - Inventories for consumption 107,481 - - Total current assets 751,266 304,646 12,560 1, Noncurrent assets 751,266 304,646 12,560 1, Noncurrent assets 751,266 304,646 12,560 1, Noncurrent assets 183,769 - - Total noncurrent assets 183,769 - - Total assets 935,035 304,646 12,560 1, Deferred outflow of resources 164,027 18,922 37 Deferred outflows OPEB 164,027 18,922 37 Deferred outflows Pension 324,394 37,421 93 Total deferred outflows 488,421 56,343 130 LIABILITIES 200,000 200,000 200,000 Total current liabilities - Total current liabilities - Net OPEB liability 357,516 41,241 99 Net pension liability 1,309,817 151,095 414 1, Total noncurrent liabilities 1,667,333 192,336 513 1, Total liabilities 1,667,333 192,336 513 1, Deferred inflow of resources Deferred inflows - OPEB 194,776 22,468 43 Deferred inflows - Penson 162,583 18,755 29 Total deferred inflows - Penson 162,583 18,755 29 NET POSITION Net investment in capital assets 183,769 - -	Total Enterprise Funds		
Cash and cash equivalents \$ 621,132 \$ 304,646 \$ 12,560 \$ Accounts Receivable 22,653 - - - Inventories for consumption 107,481 - - - Total current assets 751,266 304,646 12,560 1 Noncurrent assets 751,266 304,646 12,560 1 Noncurrent assets 183,769 - - - Total noncurrent assets 183,769 - - - Total assets 935,035 304,646 12,560 1 Deferred outflow of resources 164,027 18,922 37 Deferred outflows OPEB 164,027 18,922 37 Deferred outflows pension 324,394 37,421 93 Total deferred outflows 488,421 56,343 130 LIABILITIES Current liabilities Accounts payable \$ - \$ - \$ Total current liabilities - \$ -			
Accounts Receivable 22,653			
Inventories for consumption	938,338		
Total current assets	22,653		
Noncurrent assets Capital assets, net of accumulated depreciation 183,769 - - Total noncurrent assets 183,769 - - Total assets 935,035 304,646 12,560 1, Deferred outflow of resources Deferred outflows OPEB 164,027 18,922 37 Deferred outflows pension 324,394 37,421 93 Total deferred outflows 488,421 56,343 130 LIABILITIES	107,481		
Capital assets, net of accumulated depreciation 183,769 - -	068,472		
Total noncurrent assets 183,769 - -			
Total noncurrent assets 183,769			
Total assets 935,035 304,646 12,560 1,	183,769		
Deferred outflow of resources Deferred outflows OPEB 164,027 18,922 37 93 170 18	183,769		
Deferred outflows OPEB	252,241		
Deferred outflows pension 324,394 37,421 93			
Total deferred outflows 488,421 56,343 130 LIABILITIES Current liabilities Accounts payable \$ - \$ - \$ - \$ - Total current liabilities - Net OPEB liability 357,516 41,241 99 Net opes liability 1,309,817 151,095 414 1, Total noncurrent liabilities 1,667,333 192,336 513 1, Total liabilities 1,667,333 192,336 513 1, Deferred inflow of resources 0 0 513 1, Deferred inflows - OPEB offerred inflows - Penson 162,583 18,755 29 0 Total deferred inflows 357,359 41,223 72 0 NET POSITION Net investment in capital assets 183,769 - - - Restricted for: - - - - -	182,986		
LIABILITIES Current liabilities \$ - \$ - \$ \$ - \$ \$ - \$ \$ - \$ \$ - \$ \$ - \$ \$ - \$ \$ - \$ \$ \$ - \$ \$ - \$ \$ - \$ \$ \$ - \$ \$ \$ - \$ \$ \$ - \$ \$ \$ \$ - \$ \$ \$ \$ - \$ \$ \$ \$ \$ - \$	361,908		
Current liabilities \$ - \$ - \$ \$ Accounts payable \$ - \$ - \$ - \$ Total current liabilities	544,894		
Accounts payable			
Total current liabilities			
Noncurrent liabilities Net OPEB liability 357,516 41,241 99 Net pension liability 1,309,817 151,095 414 1, Total noncurrent liabilities 1,667,333 192,336 513 1, Total liabilities 1,667,333 192,336 513 1, Deferred inflow of resources 2 43 43 43 44	- 2		
Net OPEB liability 357,516 41,241 99 Net pension liability 1,309,817 151,095 414 1, Total noncurrent liabilities 1,667,333 192,336 513 1, Total liabilities 1,667,333 192,336 513 1, Deferred inflow of resources 22,468 43 43 43 44	- 0		
Net OPEB liability 357,516 41,241 99 Net pension liability 1,309,817 151,095 414 1, Total noncurrent liabilities 1,667,333 192,336 513 1, Total liabilities 1,667,333 192,336 513 1, Deferred inflow of resources 20 22,468 43 43 43 44			
Net pension liability 1,309,817 151,095 414 1, Total noncurrent liabilities 1,667,333 192,336 513 1, Total liabilities 1,667,333 192,336 513 1, Deferred inflow of resources 22,468 43 43 43 43 43 43 43 43 44 <	398,856		
Total liabilities 1,667,333 192,336 513 1, Deferred inflow of resources Deferred inflows - OPEB 194,776 22,468 43 Deferred inflows - Penson 162,583 18,755 29 Total deferred inflows 357,359 41,223 72 NET POSITION Net investment in capital assets Restricted for: 183,769 - -	461,326		
Deferred inflow of resources Deferred inflows - OPEB 194,776 22,468 43 Deferred inflows - Penson 162,583 18,755 29	860,182		
Deferred inflows - OPEB	860,182		
Deferred inflows - OPEB			
Deferred inflows - Penson 162,583 18,755 29 Total deferred inflows 357,359 41,223 72 NET POSITION Net investment in capital assets Restricted for: 183,769 - -	217,287		
Total deferred inflows 357,359 41,223 72 NET POSITION Net investment in capital assets 183,769 Restricted for:	181,367		
Net investment in capital assets 183,769 Restricted for:	398,654		
Restricted for:			
	183,769		
Other - 127,430 12,105	139,535		
Unrestricted (785,005)	785,005		
Total net position \$ (601,236) \$ 127,430 \$ 12,105 \$	461,701		

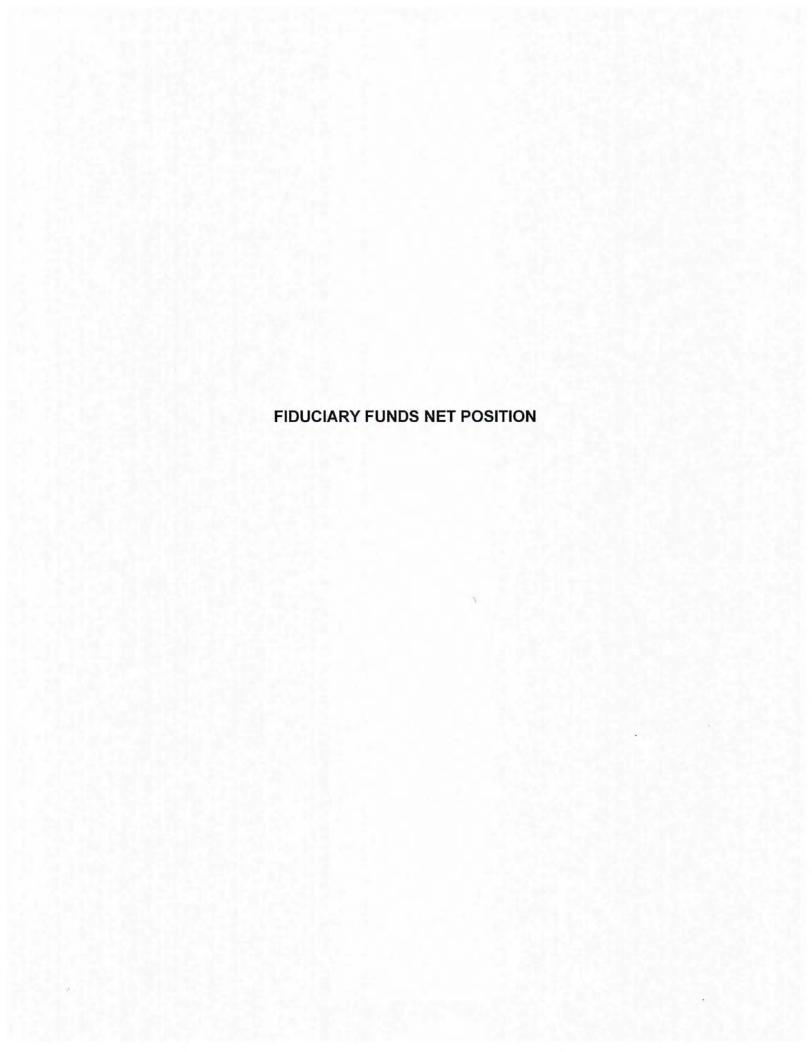
STATEMENT OF REVENUES, EXPENSES, AND CHANGES IN NET POSITION - PROPRIETARY FUNDS

Year ended June 30, 2023

		Food Service Fund	1	Childcare Fund	E Fund	lonmajor nterprise -Community ducation	_	Total Enterprise Funds
Operating revenues							-	te dec
Lunchroom sales	\$	40,762	\$	-	\$		\$	40,762
Other		92,406		94 747		-		92,406
Revenues from local sources	-		-	81,747	-		-	81,747
Total operating revenues	-	133,168	_	81,747	_		-	214,915
Operating expenses								
Salaries and wages		554,605		13,752		-		568,357
Employee benefits		344,006		6,968				350,974
Materials and supplies		1,649,071		18,342		-		1,667,413
Depreciation	-	27,495	_		_		-	27,495
Total operating expenses	_	2,575,177	_	39,062	_		_	2,614,239
Operating income/(loss)	-	(2,442,009)	-	42,685	,	-	-	(2,399,324
Nonoperating revenues								
Federal grants		1,891,955		19,634		-		1,911,589
State grants		170,337		49,148		-		219,485
Donated commodities		134,338		-				134,338
Interest income	_	37,051	_	-	-		_	2,242
Total nonoperating revenues/(expenses)	-	2,233,681	_	68,782	_	-	_	2,267,654
Change in net position		(208,328)		111,467		-		(96,861
Net position as of June 30, 2022	_	(392,908)	_	15,963	-	12,105	_	(364,840
Net position as of June 30, 2023	\$	(601,236)	\$	127,430	\$	12,105	\$	(461,701

STATEMENT OF CASH FLOWS -PROPRIETARY FUNDS Year ended June 30, 2023

	Food Service Fund	Childcare Fund	Nonmajor Enterprise Fund-Community Education	Total
Cash flows from operating activities				
Cash received from:				
Lunchroom sales	\$ 40,762	\$ -	\$ -	\$ 40,762
Other activities	251,486	- 1		251,486
Revenues from local sources	-	87,104	-61	87,104
Cash paid to/for:				
Employees	(908,416)	(21,852)		(930,268)
Supplies	(1,599,211)	(18,785)		(1,617,996)
Net cash used in operating activities	(2,215,379)	46,467		(2,168,912)
Cash flows from non-capital financing activities				
Grants received	2,062,292	68,782	-	2,131,074
Net cash used in non-capital financing activities	2,062,292	68,782		2,131,074
Cash flows from capital and related financing activities				
Purchase of capital assets				
Net cash used in capital and related financing activities		-		
Cash flows from investing activities				
Interest income	37,051			37,051
Net cash provided from investing activities	37,051		-	37,051
Net increase in cash and cash equivalents	(116,036)	115,249		(787)
Cash and cash equivalents as of June 30, 2022	737,168	189,397	12,560	939,125
Cash and cash equivalents as of June 30, 2023	\$ 621,132	\$ 304,646	\$ 12,560	\$ 938,338
Reconciliation of operating income (loss) to net cash provided by (used in) operating activities:				
Operating income/ (loss) Adjustments to reconcile change in net position to net cash used in operating activities:	\$(2,442,009)	\$ 42,685	\$ -	\$(2,399,324)
(Increase) decrease in accounts receivable	159,080	5,357		164,437
Increase (decrease) in accounts payable	(905)	(443)		(1,348)
Increase in inventory	(83,573)			(83,573)
Net change in pension and OPEB expense	(9,805)	(1,132)		(10,937)
Donated commodities	134,338			134,338
Depreciation	27,495	-		27,495
Net cash used in operating activities	\$(2,215,379)	\$ 46,467	\$ -	\$(2,168,912)
Schedule of non-cash transactions:				
Depreciation	\$ 27,495	\$ -	\$ -	\$ 27,495
Donated commodities	134,338	-		134,338
Total non-cash transactions	\$ 161,833	S -	\$ -	\$ 161,833



STATEMENT OF FIDUCIARY NET POSITION June 30, 2023

	Custodial Fund- Scholarship
ASSETS	
Cash and cash equivalents	\$ 2,914
Total assets	\$ 2,914
NET POSITION	
Restricted for Scholarships	\$ 2,914
Total net position	\$ 2,914

STATEMENT OF CHANGES IN FIDUCIARY NET POSITION - FIDUCIARY FUNDS For the Year Ended June 30, 2023

	Custodial Fund- Scholarship
Additions	
Net interest and invest gains	\$ 513
Total additions	513
Deductions	
Scholarships paid	900
Total deductions	900
Change in net position	(387)
Net position June 30, 2022	3,301
Net position June 30, 2023	\$ 2,914

NOTE 1 - REPORTING ENTITY

The Casey County Board of Education ("Board"), a five-member group, is the level of government which has oversight responsibilities over all activities related to public elementary and secondary school education within the jurisdiction of Casey County School District ("District"). The District receives funding from Local, State and Federal government sources and must comply with the commitment requirements of these funding source entities. However, the District is not included in any other governmental "reporting entity" as defined in Section 2100, Codification of Governmental Accounting and Financial Reporting Standards. Board members are elected by the public and have decision making authority, the power to designate management, the responsibility to develop policies which may influence operations and primary accountability for fiscal matters.

The District, for financial purposes, includes all of the funds and activities relevant to the operation of the Casey County Board of Education. The basic financial statements presented herein do not include funds of groups and organizations, which, although associated with the school system, have not originated within the Board itself such as Band Boosters, Parent-Teacher Associations, etc. Such funds or groups have been considered as prospective component units under GASB Statement Number 39, Determining Whether Certain Organizations Are Component Units, and have been determined to have insignificant assets, liabilities, equity, revenue and expenditures to be considered component units. In addition, the Board has the ability to exert little control over the fiscal activities of the funds or groups.

The basic financial statements of the District include those of separately administered organizations that are controlled by or dependent on the Board. Control or dependence is determined on the basis of budget adoption, funding, and appointment of the respective governing board.

Based on the foregoing criteria, the financial statements of the following organization are included in the accompanying financial statements:

<u>Casey County School District Finance Corporation</u> - In 1989, the Casey County Board of Education resolved to authorize the establishment of the Casey County School District Finance Corporation (a non-profit, non-stock, public and charitable corporation organized under the School Bond Act and KRS 273 and KRS Section 58.180) (the "Corporation") as an agency for the District for financing the costs of school building facilities. The members of the Board comprise the Corporation's Board of Directors.

2. BASIS OF PRESENTATION AND SUMMARY OF SIGNIFICANT ACCOUNTING POLICIES

The financial statements of the District have been prepared in conformity with generally accepted accounting principles (GAAP) as applied to governmental units. The Governmental Accounting Standards Board (GASB) is the accepted standard setting body for establishing governmental accounting and financial reporting principles.

The District has elected to apply all applicable GASB pronouncements as well as Financial Accounting Standards Board (FASB) pronouncements and Accounting Principles Board (APB) opinions issued on or before November 30, 1989 to its proprietary funds, unless those pronouncements conflict or contradict GASB pronouncements.

The following is a summary of the significant accounting policies:

Government-wide Financial Statements - The statement of net position and the statement of activities display information about the District as a whole. These statements include the financial activities of the primary government, except for fiduciary funds. The statements distinguish between those activities of the District that are governmental, which normally are supported by tax revenues, and those that are considered business-type activities, which rely significantly on fees and charges for support.

The government-wide statements are prepared using the economic resources measurement focus and the accrual basis of accounting. This is the same approach used in the preparation of the proprietary fund financial statements but differs from the manner in which governmental fund financial statements are prepared. Governmental fund financial statements therefore include reconciliations with brief explanations to better identify the relationship between the government-wide statements and the statements for governmental funds.

The government-wide statement of activities presents a comparison between direct expenses and program revenues for each segment of the business-type activities of the District and for each function or program of the District's governmental activities. Direct expenses are those that are specifically associated with a service, program or department and are therefore clearly identifiable to a particular function. Program revenues include charges paid by the recipient of the goods or services offered by the program and grants and contributions that are restricted to meeting the operational or capital requirements of a particular program. Revenues that are not classified as program revenues are presented as general revenues of the District. The comparison of direct expenses with program revenues identifies the extent to which each business segment or governmental function is self-financing or draws from the general revenues of the District.

Fund Financial Statements - Fund financial statements report detailed information about the District. The focus of governmental and enterprise fund financial statements is on major funds rather than reporting funds by type. Each major fund is presented in a separate column. Nonmajor funds are aggregated and presented in a single column. Fiduciary funds are reported by fund type.

The accounting and reporting treatment applied to a fund is determined by its measurement focus. All governmental fund types are accounted for using a flow of current financial resources measurement focus. The financial statements for governmental funds are a balance sheet, which generally includes only current assets and current liabilities; and a statement of revenues, expenditures and changes in fund balances, which reports on the changes in total fund balances. Proprietary funds and fiduciary funds are reported using the economic resources measurement focus. The statement of cash flows provides information about how the District finances and meets the cash flow needs of its proprietary activities.

Accounting principles generally accepted in the United States of America require that the General Fund be reported as a major fund. All other governmental and proprietary funds whose assets, liabilities, revenues, or expenditures comprise at least 10% of the total for the relevant fund category and at least 5% of the corresponding total for all governmental and proprietary funds combined must also be reported as major funds.

The District has the following funds:

Government Fund Types

The General Fund is the main operating fund of the District. It accounts for all revenues and expenditures of the District not encompassed within other funds. All general tax revenues and other receipts that are not allocated by law or contractual agreement to some other funds are accounted for in this fund. General operating expenditures and the capital improvement costs that are not paid through other funds are paid from the General Fund. This is a budgeted fund, and any fund balances are considered as resources available for use. This is a major fund of the District.

The Special Revenue (Grant) Funds account for proceeds of specific revenue sources (other than expendable trusts or major capital projects) that are legally restricted to disbursements for specified purposes. It includes federal financial programs where unused balances are returned to the grantor at the close of the specified project periods as well as the state grant programs. Project accounting is employed to maintain integrity for the various sources of funds. The separate projects of federally-funded grant programs are identified in the Schedule of Expenditures of Federal Awards included in this report. This is a major fund of the District.

Government Fund Types - continued

Capital Projects Funds are used to account for financial resources to be used for the acquisition or construction of major capital facilities and equipment (other than those financed by Proprietary Funds). The Capital Projects Funds account for revenue and expenditures from three sources:

- The Support Education Excellence in Kentucky (SEEK) Capital Outlay Fund receives those funds designated by the state as Capital Outlay Funds and is restricted for use in financing projects identified in the District's facility plan.
- The Facility Support Program of Kentucky (FSPK) accounts for funds generated by the building tax levy required to participate in the School Facilities Construction Commission's construction funding and state matching funds, where applicable. Funds may be used for projects identified in the District's facility plan.
- The Construction Fund accounts for proceeds from sales of bonds and other revenues to be used for authorized construction. This is a major fund of the District.
- The Student Activity Fund is used to account for activities of student groups.
- The Debt Service Fund is used to account for the accumulation of resources for, and the payment of, general long-term debt principal and interest and related cost; and for the payment of interest on general obligation notes payable, as required by Kentucky law.

II. Proprietary Fund Types (Enterprise Fund)

- The Food Service Fund is used to account for school food service activities, including the National School Lunch Program and the National School Breakfast Program, which are conducted in cooperation with the U.S. Department of Agriculture (USDA). Amounts have been recorded for in-kind contribution of commodities from the USDA. The Food Service Fund is a major fund.
- The Childcare Fund is used to account for childcare activities and is a major fund of the District.
- The Community Education Fund is used to account for miscellaneous classes and activities.

III. Fiduciary Funds

 The Agency Fund – Scholarship is used to report trust arrangements under which principal and income benefit individuals, private organizations or other governments for which the District is an agent.

Basis of Accounting

Basis of accounting determines when transactions are recorded in the financial records and reported on the financial statements. Government-wide financial statements are prepared using the accrual basis of accounting. Governmental funds use the modified accrual basis of accounting. Proprietary and fiduciary funds also use the accrual basis of accounting.

Revenues, Exchange and Non-exchange Transactions - Revenues resulting from exchange transactions, in which each party receives essentially equal value, is recorded on the accrual basis when the exchange takes place. On a modified accrual basis, revenues are recorded in the fiscal year in which the resources are measurable and available. Available means that the resources will be collected within the current fiscal year or are expected to be collected soon enough thereafter to be used to pay liabilities of the current fiscal year. For the District, available means expected to be received within sixty days of the fiscal year-end.

Nonexchange transactions, in which the District receives value without directly giving equal value in return, include property taxes, grants, entitlements and donations. On an accrual basis, revenue from property taxes is recognized in the fiscal year for which the taxes are levied. Revenue from grants, entitlements and donations is recognized in the fiscal year in which all eligibility requirements have been satisfied. Eligibility requirements include timing requirements, which specify the year when the resources are required to be used or the fiscal year when use is first permitted; matching requirements, in which the District must provide local resources to be used for a specified purpose; and expenditure requirements, in which the resources are provided to the District on a reimbursement basis. On a modified accrual basis, revenues from nonexchange transactions must also be available before they can be recognized.

Unearned Revenue/Advances from Grantors- Unearned revenue arises when assets are recognized before revenue recognition criteria have been satisfied. Grants and entitlements received before the eligibility requirements are met are recorded as unearned revenue. The District reports unearned revenue on its statement of net position and governmental funds balance sheet. In both the government-wide and governmental fund statements, grants that are intended to finance future periods are reported as unearned revenue. In subsequent periods, the liability for unearned revenue is removed from the statement of net position and governmental funds balance sheet and revenue is recognized.

Expenses/Expenditures - On the accrual basis of accounting, expenses are recognized at the time they are incurred. The measurement focus of governmental fund accounting is on flow of current financial resources. Expenditures are generally recognized in the accounting period in which the related fund liability is incurred except for (1) principal and interest on general long-term debt, which is recorded when due, and (2) the costs of accumulated unpaid vacation and sick leave, which are reported as fund liabilities in the period in which they will be liquidated with available financial resources rather than in the period earned by employees.

The fair value of donated commodities used during the year is reported in the statement of revenues, expenses, and changes in net position as an expense with a like amount reported as donated commodities revenue.

The measurement focus of governmental fund accounting is on decreases in net financial resources (expenditures) rather than expenses. Expenditures are generally recognized in the accounting period in which the related fund liability is incurred, if measurable. Allocations of cost, such as depreciation, are not recognized in governmental funds.

Property Taxes

Property taxes are levied by September 30 on the assessed value listed as of the prior January 1, for all real and personal property in the county. The billings are considered due upon receipt by the taxpayer; however, the actual date is based on a period ending 30 days after the tax bill mailing. Property taxes collected are recorded as revenues in the fiscal year for which they were levied. All taxes collected are initially deposited into the General Fund and then transferred to the appropriate fund.

The property tax rates assessed for the year ended June 30, 2023, to finance the General Fund operations were \$.487 per \$100 valuation for real property, \$.488 per \$100 valuation for business personal property and \$. 563 per \$100 valuation for motor vehicles.

The District levies a utility gross receipts license tax in the amount of 3% of the gross receipts derived from the furnishings, within the county, of telephonic and telegraphic communications services, cablevision services, electric power, water, and natural, artificial and mixed gas.

Prepaid Assets

Payments made that will benefit periods beyond the end of the fiscal year are recorded as prepaid items using the consumption method. A current asset for the prepaid amount is recorded at the time of the purchase and an expenditure/expense is reported in the year in which services are consumed.

Capital Assets

General capital assets are those assets not specifically related to activities reported in the proprietary funds. These assets generally result from expenditures in the governmental funds. These assets are reported in the governmental activity's column of the government-wide statement of net position but are not reported in the fund financial statements. Capital assets utilized by the proprietary funds are reported both in the business-type activities column of the government-wide statement of net position and in the respective funds.

All capital assets are capitalized at cost (or estimated historical cost) and updated for additions and retirements during the year. Donated fixed assets are recorded at their fair market values as of the date received. The District maintains a capitalization threshold of \$5,000. Improvements are capitalized; the cost of normal maintenance and repairs that do not add to the value of the asset or materially extend an asset's life are not capitalized.

All reported capital assets, except land and construction-in-progress, are depreciated. Improvements are depreciated over the remaining useful lives of the related capital assets. Depreciation is computed using the straight-line method over the following useful lives for both general capital assets and proprietary fund assets:

Description	Estimated Lives
Buildings and improvements	25-50 years
Land improvements	20 years
Technology equipment	5 years
School buses	10 years
Other vehicles	5 years
Audio-visual equipment	15 years
Food service equipment	12 years
Furniture and fixtures	20 years
Rolling stock	15 years
Other general equipment	10 years

Right-of-Use Assets

The District has recorded right of use lease assets as a result of implementing GASB 87, Leases, which established standards for leases that were previously classified as operating leases. The right of use assets are initially measured at an amount equal to the initial measurement of the related lease liability plus any lease payments made prior to the lease term, less lease incentives, and plus ancillary charges necessary to place the lease into service. The right of use assets are amortized on a straight-line basis over the life of the related lease.

Interfund Receivables and Payables

The fund financial statements present interfund receivables and payables resulting from short-term interfund loans that are classified as "interfund receivables/payables." These amounts are eliminated in the government-wide and business-type activities columns of the statements of net position, except for the net residual amounts due between governmental and business-type activities, which are presented as internal balances.

Accumulated Unpaid Sick Leave Benefits

Upon retirement from the school system, an employee will receive from the District an amount equal to 30% of the value of accumulated sick leave. Sick leave benefits are accrued as a liability using the vesting method, in which leave amounts for both employees who are currently eligible to receive termination payments and other employees who are expected to become eligible in the future to receive such payments upon termination are included.

The entire compensated absence liability includes the remaining 70% plus any accrued sick leave for people not eligible and is reported on the government-wide financial statements. For governmental fund financial statements, the amount of accumulated vacation and sick leave of employees has been recorded as an assigned portion of fund balance. The balance of the liability is not recorded.

For governmental fund financial statements the current portion, if any, of unpaid accrued sick leave is the amount expected to be paid using expendable available resources. These amounts are recorded in the account "accumulated sick leave payable" in the General Fund. The noncurrent portion of the liability is not reported.

Bonds and Related Premiums, Discounts, and Issuance Costs

In the government-wide financial statements, bond premiums and discounts are deferred and amortized over the life of the bonds using the straight-line method. Bonds payable are reported net of the applicable bond premiums or discounts. Bond issuance costs are expensed when bonds are issued.

In governmental fund financial statements, bond premiums and discounts, as well as debt issuance are recognized in the current period. The face amount of the debt is reported as other financing sources. Discounts related to debt issuance are reported as other financing uses. Issuance costs are reported as debt service expenditures.

Budgetary Process

Budgetary Basis of Accounting: The District's budgetary process accounts for certain transactions on a basis other than Generally Accepted Accounting Principles (GAAP). The major differences between the budgetary basis and the GAAP basis are:

- Revenues are recorded on the modified accrual basis of accounting (budgetary) as opposed to when susceptible to accrual (GAAP).
- Expenditures are recorded on the modified accrual basis of accounting (budgetary) as opposed to when susceptible to accrual (GAAP).

Once the budget is approved by the Board, it can be amended. Amendments are presented to the Board at their regular meetings. Such amendments are made before the fact, are reflected in the official minutes of the Board, and are not made after fiscal year-end as dictated by law. Budgetary receipts represent original estimates modified for adjustments, if any, during the fiscal year. Budgetary disbursements represent original appropriations adjusted for budget transfers and additional appropriations, if any, approved during the fiscal year.

Each budget is prepared and controlled at the revenue and expenditure function/object level. All budget appropriations lapse at year-end.

Cash and Cash Equivalents

The District considers demand deposits, money market funds, and other investments with an original maturity of 90 days or less, to be cash equivalents.

CASEY COUNTY SCHOOL DISTRICT NOTES TO THE BASIC FINANCIAL STATEMENTS-CONTINUED Year ended June 30, 2023

2. BASIS OF PRESENTATION AND SUMMARY OF SIGNIFICANT ACCOUNTING POLICIES-CONTINUED

Receivables

The District recognizes revenues as receivables when they are measurable, and receipt is probable. Concentration of credit risk with respect to the receivables from federal and state governments is limited due to the historical stability of those institutions. Federal and state grants to be used or expended as specified by the grantor are recognized as revenue and recorded as receivables as qualifying expenditures are made.

Inventories

On government-wide and governmental fund financial statements inventories of supplies and materials are stated at cost and are expensed when used.

The school Food Service Fund inventory consists of food, supplies and U.S. Government commodities.

The Food Service Fund inventory is stated at cost and uses the specific identification method; the general fund inventory is stated at cost and uses the first-in, first-out method.

Accrued Liabilities and Long-Term Obligations

All payables, accrued liabilities and long-term obligations are reported in the government-wide financial statements; and all payables, accrued liabilities and long-term obligations payable from proprietary funds are reported on the proprietary fund financial statements.

In general, payables and accrued liabilities that will be paid from governmental funds are reported on the governmental fund financial statements regardless of whether they will be liquidated with current resources. However, claims and judgments, accumulated sick leave, contractually required pension contributions and special termination benefits that will be paid from governmental funds are reported as a liability in the fund financial statements only to the extent that they will be paid with current, expendable, available financial resources. Bonds and other long-term obligations that will be paid from governmental funds are not recognized as a liability in the fund financial statements until due.

Fund Balance Reserves

Fund balances are separated into five categories, as required by GASB 54, Fund Balance Reporting and Governmental Fund Type Definitions, as follows:

Nonspendable fund balance is permanently nonspendable by decree of donor. Examples would be an endowment or that which may not be used for another purpose such as amounts used to prepay future expenses or already purchased inventory on hand.

Restricted fund balances arise when constraints placed on the use of resources are either externally imposed by creditors (such as through debt covenants), grantors, contributors, or laws or regulations of other governments or imposed by law through constitutional provisions or enabling legislation.

Committed fund balances are those amounts that can only be used for specific purposes pursuant to constraints imposed by formal action of the government's highest level of decision-making authority, which, for the District is the Board of Education. The Board of Education must approve by majority vote the establishment (and modification or rescinding) of a fund balance commitment.

Assigned fund balances are those amounts that are constrained by the government's *intent* to be used for specific purposes, but are neither restricted nor committed. The Board of Education allows program supervisors to complete purchase orders which result in the encumbrance of funds. Assigned fund balance also includes (a) all remaining amounts (except for negative balances) that are reported in governmental funds, other than the general fund, that are not classified as nonspendable and are neither restricted nor committed and (b) amounts in the general fund that are intended to be used for a specific purpose.

Unassigned fund balance is the residual classification for the general fund. This classification represents fund balance that has not been assigned to other funds and that has not been restricted, committed, or assigned to specific purposes within the general fund.

It is the Board's practice to liquidate funds when conditions have been met releasing these funds from legal, contractual, Board, or managerial obligations, using restricted funds first, followed by committed funds, assigned funds, then unassigned funds.

Encumbrances

Encumbrances are not liabilities and, therefore, are not recorded as expenditures until receipt of material or service. For budgetary purposes, appropriations lapse at fiscal year-end, and outstanding encumbrances at year-end are appropriated in the next year. Encumbrances are considered a managerial assignment of fund balance at June 30, 2023, in the governmental funds balance sheet.

Net Position

Net position represents the difference between assets and liabilities. Net position invested in capital assets, net of related debt consists of capital assets, net of accumulated depreciation, reduced by the outstanding balances of any borrowings used for the acquisition, construction or improvement of those assets. Net position is reported as restricted when there are limitations imposed on their use either through the enabling legislation adopted by the School District or through external restrictions imposed by creditors, grantors or laws or regulations of other governments.

Operating and Non-Operating Revenues and Expenses

Operating revenues are those revenues that are generated directly from the primary activity of the proprietary funds. Non-operating revenues are not generated directly from the primary activity of the proprietary funds. For the School District those revenues come in the form of grants (federal and state), donated commodities, and earnings from investments.

Contributions of Capital

Contributions of capital in proprietary fund financial statements arise from outside contributions of fixed assets, or from grants or outside contributions of resources restricted to capital acquisition and construction.

Interfund Activity

Exchange transactions between funds are reported as revenues in the seller funds and as expenditures/expenses in the purchaser funds. Flows of cash or goods from one fund to another without a requirement for repayment are reported as interfund transfers. Interfund transfers are reported as other financing sources/uses in governmental funds and after nonoperating revenues/expenses in proprietary funds. Repayments from funds responsible for particular expenditures/expenses to the funds that initially paid for them are not presented on the financial statements.

Estimates

The preparation of financial statements in conformity with accounting principles generally accepted in the United States of America requires the District's management to make estimates and assumptions that affect reported amounts of assets, liabilities, fund balances, and disclosure of contingent assets and liabilities at the date of the financial statements, and the reported amounts of revenues and expenditures during the reporting period. Actual results could differ from those estimates.

Deferred Inflows and Deferred Outflows of Resources

Deferred inflows and deferred outflows are recorded on the government-wide and proprietary financial statements. The deferred outflows of resources presented were primarily created by differences in pension expectations, the prior refunding of revenue bonds, and deferral of pension contributions. Deferred inflows were primarily created by actuarial determinations of net pension liability changes.

Pension and Other Postemployment Benefits

For purposes of measuring the net liabilities, the deferred outflows of resources and deferred inflows of resources, and expense related to pensions and other postemployment benefits (OPEB), information about the fiduciary net position of the pension / OPEB plans, and additions to / deductions from the pension / OPEB plans' fiduciary net position have been determined on the same basis as they are reported by the pension / OPEB plans. For this purpose, revenues are recognized when earned. Benefit payments (including refunds of employee contributions) are recognized when due and payable in accordance with the benefit terms. The primary government's proportionate share of pension amounts was further allocated to proprietary funds based on the salaries paid by each proprietary fund. Plan investments are reported at fair value.

Other Postemployment Benefits (OPEB)

For purposes of measuring the liability, deferred outflows of resources and deferred inflows of resources related to OPEB, and OPEB expense, information about the fiduciary net position of the Teachers' Retirement System of the State of Kentucky (TRS) and the County Employees Retirement System Non-Hazardous (CERS) and additions to/deductions from TRS's fiduciary net position have been determined on the same basis as they are reported by the pension plans. For this purpose, benefit payments (including refunds of employee contributions) are recognized when due and payable in accordance with the benefit terms. Investments are reported at fair value, except for money market investments and participating interest-earning investment contracts that have a maturity at the time of purchase of one year or less, which are reported at cost.

3. CUSTODIAL CREDIT RISK - DEPOSITS

Custodial credit risk is the risk that in the event of a bank failure, the District's deposits may not be returned to it. As of June 30, 2023, none of the District's bank balance was exposed to custodial credit risk because of coverage by Federal Depository insurance and by collateral agreements and collateral held by the pledging banks' trust departments in the District's name.

Cash and cash equivalents at June 30, 2023 consisted of the following:

	Ва	nk Balance	Book Balance
Casey County Bank	\$	13,247,375	\$ 12,208,278
	\$	10,213,291	\$ 12,208,278

Breakdown per financial statements is as follows:

 Governmental Funds
 \$ 11,267,026

 Proprietary Funds
 938,338

 Fiduciary funds*
 2,914

 \$ 12,208,278

^{*}Fiduciary funds are not presented on the governmental or government wide statements.

3. CUSTODIAL CREDIT RISK - DEPOSITS - CONTINUED

Cash is commingled in various bank accounts and short-term certificates of deposit. Due to the nature of the accounts and limitations imposed by bond issue requirements, construction projects, and Federal financial assistance programs, each cash account within the following funds is considered to be restricted:

Special Revenue Funds
SEEK Capital Outlay Fund
Facility Support Program (FSPK) Fund
School Construction Fund
School Food Service Fund
District Activity Fund
Student Activity Fund

4. INVESTMENT REPORTING UNDER GASB 72

Funds of the District are public funds and, therefore, their investment is limited by statute to certain obligations of the United States or similar government agencies, cash instruments, and certain pooled investment funds as provided by KRS 66.480. At June 30, 2023, the District holds only demand deposits and certificates of deposit considered to be cash equivalents. Consequently, the District does not have investment related credit risk or interest risk.

Investments reported on the financial statements are nonparticipating interest-earning investment contracts purchased from a bank in the form of a Certificate of Deposit. Therefore, under GASB Statement No 72, Fair Value Measurement & Application these types of investments are exempt from fair value measurements.

5. CAPITAL ASSETS

Capital asset activity for the fiscal year ended June 30, 2023 was as follows:

	J	une 30, 2022 Balance	,	Additions	Re	tirements	June 30, 2023 Balance
Governmental Activities							
Land	\$	914,397	\$		\$		\$ 914,397
Land improvements		1,741,005		-		- 2	1,741,005
Buildings and improvements		49,920,129				-	49,920,129
Technology equipment		147,662				5,221	142,441
Vehicles		3,880,930		483,090		2	4,364,020
General Equipment		887,958		137,129		18,662	1,006,425
Construction work in progress		175,146		1,698,237			1,873,383
Total historical cost Less accumulated		57,667,227		2,318,456		23,883	59,961,800
depreciation		23,459,383		1,511,279		21,896	24,948,766
Governmental capital assets, net	\$	34,207,844	\$	807,177	\$	1,987	\$ 35,013,034
Business-type Activities							
General equipment	\$	913,740	\$		\$	34,734	\$ 879,006
Total historical cost Less accumulated		913,740			Ŧ	34,734	879,006
depreciation		702,486		27,495		34,744	695,237
Business-type capital assets, net	\$	211,254	\$	(27,495)	\$	(10)	\$ 183,769

5. CAPITAL ASSETS

Depreciation expense for business-type activities was entirely incurred in the operation of the School Food Services. Depreciation for governmental activities was charged to governmental functions as follows:

Instruction	\$	1,072,604
Student Support		7,504
District Administrative Suport		17,764
School Administrative Support		9,052
Plant operation and maintenance		297,122
Student transportation	-	107,233
	\$	1,511,279

6. CAPITAL LEASE PAYABLE

There were no non-cancellable leases for the fiscal year 2023. The only lease that the Board maintains is a postage machine, which they are only obligated to maintain for the period they pay in advance for, in this case, annually.

7. LONG-TERM LIABILITIES

A summary of changes in long-term liabilities for the year ended June 30, 2023 is as follows:

Governmental Activities	<u>.</u>	Balance July 1, 2022	Add	ditions	Re	ductions	<u>J</u> (Balance une 30, 2023	Amounts Due Within One Year
Bonds Payable: Revenue Bonds Less: Discount	\$	14,975,000 (33,166)	\$:	2,660,000	\$	1,650,000 5,000	\$	15,985,000 (28,166)	\$ 1,720,000
Total Bonds Payable	\$	14,941,834	\$	2,660,000	\$	1,655,000	\$	15,956,834	\$ 1,720,000
Other Liabilities: Compensated absences	\$	151,112	\$	1,321	\$	- 10	\$	152,433	\$

The debt service fund is primarily responsible for paying the bond obligations through funds from the General, Capital Outlay and FSPK funds. The General fund is primarily responsible for pay compensated absences.

The original amount of each issue, the issue date, and interest rates are summarized below:

Issue Date	Proceeds	Rate
2010 Ref	1,110,000	0.50% - 2.55%
2012	2,010,000	1.00% - 2.25%
2012 Ref 7	1,265,000	.00% - 2.25%
2014	3 370,000	3.45%
2015 Ref	6,205,000	2.00% - 2.35%
2016	6,065,000	1.10% - 3.00%
2020	3,450,000	2.00% - 2.60%
2023	2,660,000	3.10% - 4.120%

7. LONG-TERM LIABILITIES - CONTINUED

The District, through the General Fund, including utility taxes and the Support Education Excellence in Kentucky (SEEK) Capital Outlay Fund, is obligated to make payments in amounts sufficient to satisfy debt service requirements on bonds issued by the Casey County School District Finance Corporation to construct school facilities. The District has an option to purchase the property under lease at any time by retiring the bonds then outstanding.

The District has participation agreements" with the Kentucky School Facility Construction Commission (Commission). The Commission was created by the Kentucky General Assembly for the purpose of assisting local school districts in meeting school construction needs. The participation agreements generally provide for the Commission to assist the District in meeting bond obligations and are renewable, at the Commission's option, bi-annually. In 2008 the District also entered into an agreement with the Urgent Needs Trust Fund. The Urgent Needs Trust Fund was established by the 2003 Kentucky General Assembly for the purpose of assisting school districts that have urgent and critical construction needs. The Urgent Needs Trust Fund is administered by the School Facility Construction Commission. Should the Kentucky General Assembly choose to not fund the Commission in the future, the District would be responsible for meeting the full requirements of the bond issues.

The liability for the total bond amount remains with the District and, as such, the total principal outstanding has been recorded in the financial statements.

The bonds may be called prior to maturity and redemption premiums are specified in each issue. Assuming no bonds are called prior to scheduled maturity, the minimum obligations of the District, including amounts to be paid by the Commission at June 30, 2023 for debt service (principal and interest) are as follows:

Year Ending		Total		Total		SFCC		District's
June 30,		Principal		Interest	P	articipation		Portion
2024		1,720,000		413,322		1,262,618		870,704
2025		1,340,000		380,226		909,509		810,717
2026		1,375,000		349,896		909,509		815,387
2027		1,210,000		319,524		714,174		815,350
2028		755,000		295,924		238,895		812,029
2029-2033		4,085,000		1,173,204		1,196,469		4,061,735
2034-2038		3,605,000		620,574		440,115		3,785,459
2039-2041	_	1,895,000	_	199,360	_	15,983	_	2,078,377
	\$	15,985,000	\$	3,752,030	\$	5,687,272	\$	14,049,758

8. RETIREMENT PLANS

The District's employees are provided with two pension plans, based on each position's college degree requirement as described below. The two pension plans are County Employees Retirement System (CERS) and the Kentucky Teachers Retirement System (KTRS).

General information about the County Employees Retirement System Non-Hazardous (CERS)

Plan description—Employees whose positions do not require a degree beyond a high school diploma are covered by the CERS, a cost-sharing multiple-employer defined benefit pension plan administered by the Kentucky Retirement System, an agency of the Commonwealth of Kentucky. Under the provisions of the Kentucky Revised Statute (KRS) Section 61.645, the Board of Trustees of the Kentucky Retirement System administers CERS and has the authority to establish and amend benefit provisions. The Kentucky Retirement System issues a publicly available financial report that includes financial statements and required supplementary information for CERS. That report may be obtained from http://kyret.ky.gov/.

Benefits provided—CERS provides retirement, health insurance, death and disability benefits to Plan employees and beneficiaries. Employees are vested in the plan after five years' service. For retirement purposes, employees are grouped into three tiers, based on hire date:

Tier 1	Participation date	Before September 1, 2008
	Unreduced retirement	27 years service or 65 years old
	Reduced retirement	At least 5 years service and 55 years old
		At least 25 years service and any age
Tier 2	Participation date	September 1, 2008 - December 31, 2013
	Unreduced retirement	At least 5 years service and 65 years old
		Or age 57+ and sum of service years plus age equal 87
	Reduced retirement	At least 10 years service and 60 years old
Tier 3	Participation date	After December 31, 2013
	Unreduced retirement	At least 5 years service and 65 years old
		Or age 57+ and sum of service years plus age equal 87
	Reduced retirement	Not available

Participating employees become eligible to receive the health insurance benefit after at least 180 months of service. Death benefits are provided for both death after retirement and death prior to retirement.

Contributions—Required contributions by the employee are based on the tier:

	Required contribution
Tier 1	5%
Tier 2	5% + 1% for insurance
Tier 3	5% + 1% for insurance

Funding Policy - Funding for the plan is provided through payroll withholdings and matching District contributions. The District contributes 26.79% of the employee's total compensation subject to contribution. The pension contribution rate was 23.40% and OPEBs contribution rate was 3.39%.

General information about the Teachers' Retirement System of the State of Kentucky (KTRS)

Plan description—Teaching certified employees of the District and other employees whose positions require at least a college degree are provided pensions through the Teachers' Retirement System of the State of Kentucky (KTRS)—a cost-sharing multiple-employer defined benefit pension plan with a special funding situation established to provide retirement annuity plan coverage for local school districts and other public educational agencies in the Commonwealth. KTRS was created by the 1938 General Assembly and is governed by Chapter 161 Section 220 through Chapter 161 Section 990 of the KRS. KTRS is a blended component unit of the Commonwealth of Kentucky and therefore is included in the Commonwealth's financial statements. KTRS issues a publicly available financial report that can be obtained at http://www.ktrs.ky.gov/

Benefits provided—TRS provides retirement, health insurance, death and disability benefits to Plan employees and beneficiaries. Employees become vested when they complete five (5) years of credited service. For retirement purposes, employes are grouped into four tiers, based on hire date:

TRS 1	Participation Date Unreduced retirement Reduced retirement	Before July 1, 2002 27 years service or at least 5 years service and 60 years old At least 5 years service and 55 years old with a reduction in retirement of 5% for each year under age 60 or under 27 years of service,
	Retirement factors	whichever is less (up to 25%) 2.5% per year of service up to 30, 3.0% per year of service for each year over 30
	Final average salary	Average of the 5 highest annual salaries until a member reaches At least 27 years service and age 55, when the highest 3 annual Salaries are used
TRS 2	Participation Date	July 1, 2002 – June 30, 2008
	Unreduced retirement Reduced retirement	27 years service or at least 5 years service and 60 years old At least 5 years service and 55 years old with a reduction in retirement of 5% for each year under age 60 or under 27 years of service, whichever is less (up to 25%)
	Retirement factors	2.0 - 2.5% per year of service up to 30, 3.0% per year of service for each year over 30
TRS 3	Participation Date	July 1, 2008 – December 31, 2022
	Unreduced retirement Reduced retirement	27 years service or at least 5 years service and 60 years old At least 10 years service and 55 years old with a reduction in retirement of 6% for each year under age 60 or under 27 years of service, whichever is less (up to 30%)
	Retirement factors	1.7 - 2.5% per year of service up to 30, 3.0% per year of service for each year over 30
	Final average salary	Average of the 5 highest annual salaries until a member reaches At least 27 years service and age 55, when the highest 3 annual
	Salaries are used	7 k loads 27 years der vice and age de, when the highest o annual
TRS 4	Participation Date Unreduced retirement	On or after January 1, 2022 – December 31, 2022 Age 57 with 30 years service or at least 10 years service and 60 years old or at least 5 years service and 65 years old
	Reduced retirement	At least 10 years service and 57 years old with a reduction in retirement of 6% for each year under age 60 or under 27 years of service, whichever is less (up to 18%)
	Retirement factors	1.7 - 2.5% per year of service up to 30, 2.2 – 2.4% per year of service for each year over 30
	Final average salary	Average of the 5 highest annual salaries

KTRS also provides disability benefits for vested employees at a rate of sixty (60) percent of their final average salary. A life insurance benefit, payable upon the death of a member, is \$2,000 for active contributing employees and \$5,000 for retired or disabled employees.

Contributions—Contribution rates are established by Kentucky Revised Statutes (KRS). Non-university employees in TRS 1, TRS 2, and TRS 3 are required to contribute 12.855% of their salaries to the System. Non-university employees in TRS 4 are required to contribute 14.750% of their salaries to the system.

The Commonwealth of Kentucky, as a non-employer contributing entity, pays matching contributions at the rate of 13.105% of salaries for local school district and regional cooperative employees in TRS 1 and TRS 2, 14.105% of salaries for local school district and regional cooperative employees in TRS 3, and 10.750% of salaries for local school district and regional cooperative employees in TRS 4. For local school district and regional cooperative employees whose salaries are federally funded, the employer contributes 16.105% of salaries for employees in TRS 1 and TRS 2, 17.105% of salaries for employees in TRS 3, and 10.750% of salaries for employees in TRS 4. If an employee leaves covered employment before accumulating five (5) years of credited service, accumulated employee pension contributions plus interest are refunded to the employee upon the member's request.

Pension Liabilities, Pension Expense, and Deferred Outflows of Resources and Deferred Inflows of Resources Related to Pensions

At June 30, 2023, the District reported a liability for its proportionate share of the net pension liability for CERS. The District did not report a liability for the District's proportionate share of the net pension liability for KTRS because the Commonwealth of Kentucky provides the pension support directly to KTRS on behalf of the District. The amount recognized by the District as its proportionate share of the net pension liability, the related Commonwealth support, and the total portion of the net pension liability that was associated with the District were as follows:

District's proportionate share of the CERS net pension liability	\$ 9,811,362
Commonwealth's proportionate share of the KTRS net pension liability associated with the District	44,987,163
	\$ 54,798,525

The net pension liability for each plan was measured as of June 30, 2022, and the total pension liability used to calculate the net pension liability was determined by an actuarial valuation as of that date.

The District's proportion of the net pension liability for CERS was based on the actual liability of the employees and former employees relative to the total liability of the System as determined by the actuary. At June 30, 2022, the District's proportion was 0.135722%.

For the year ended June 30, 2022, the District recognized pension expense of (\$188,277) related to CERS and \$4,194,312 related to KTRS. The District also recognized revenue of \$4,194,312 for KTRS support provided by the Commonwealth. At June 30, 2023, the District reported deferred outflows of resources and deferred inflows of resources related to pensions from the following sources:

See table on next page

		itflows of esources	Inflows of Resources		
Differences between expected and actual experience	\$	10,490	\$	87,374	
Changes of assumptions		-		-	
Net difference between projected and actual earning on plan investments		1,335,032	4	,083,505	
Changes in proportion and differences between contributions and proportionate					
share of contributions		33,487		46,972	
District contribution subsequent to				25050000	
the measurement date		1,050,907		12	
Total	\$:	2,429,916	\$ 1	,217,851	

The \$1,050,907 reported as deferred outflows of resources related to pensions resulting from District contributions subsequent to the measurement date will be recognized as a reduction of the net pension liability in the year ended June 30, 2023. Other amounts reported as deferred outflows of resources and deferred inflows related to pensions will be recognized in pension expense as follows:

Year	ended June 30,
2023	\$ (46,622)
2024	11,510
2025	(82,449)
2026	278,719
2027	
	\$ 161,158

Actuarial assumptions—The total pension liability in the June 30, 2022 actuarial valuation was determined using the following actuarial assumptions, applied to all periods included in the measurement:

CERS	KTRS
2.50%	2.75%
3.30%-10.30%	3.00-7.50%
6.25%	7.10%
	3.37%
	7.10%
	2.50% 3.30%-10.30%

For KTRS, the long-term expected rate of return on pension plan investments was determined using a normal distribution analysis in which best-estimate ranges of expected future real rates of return (expected returns, net of pension plan investment expense and inflation) are developed for each major asset class. These ranges are combined to produce the long-term expected rate of return by weighting the expected future real rates of return by the target asset allocation percentage and by adding expected inflation.

Discount rate—For CERS, the discount rate used to measure the total pension liability was 6.25%. The projection of cash flows used to determine the discount rate assumed that contributions from plan employees and employers will be made at statutory contribution rates. Projected inflows from investment earnings were calculated using the long-term assumed investment return of 6.25%. The long-term investment rate of return was applied to all periods of projected benefit payments to determine the total pension liability.

For KTRS, the discount rate used to measure the total pension liability was 7.10%. The projection of cash flows used to determine the discount rate assumed that plan member contributions will be made at the current contribution rates and the employer contributions will be made at statutorily required rates. Based on those assumptions, the pension plan's fiduciary net position was projected to be available to make all projected future benefit payments of current plan employees until the 2040 plan year. Therefore, the long-term expected rate of return on pension plan investments was applied to all periods of projected benefit payments through 2039 and a municipal bond index rate of 3.37% was applied to all periods of projected benefit payments after 2039. The Single Equivalent Interest Rate (SEIR) that discounts the entire projected benefit stream to the same amount as the sum of the present values of the two separate benefit payments streams was used to determine the total pension liability.

Sensitivity of CERS and KTRS proportionate share of net pension liability to changes in the discount rate—The following table presents the net pension liability of the District, calculated using the discount rates selected by each pension system, as well as what the District's net pension liability would be if it were calculated using a discount rate that is 1-percentage-point lower or 1-percentage-point higher than the current rate:

	1% increase		Currer	nt Discount Rate	1% Increase	
CERS		5.25%		6.25%		7.25%
District's proportionate share of net pension liability	\$ 12,	262,985	\$	9,811,362	\$	7,783,666
KTRS District's proportionate share of		6.10%		7.10%		8.10%
net pension liability	\$	4	\$	-	\$	

Pension plan fiduciary net position—Detailed information about the CERS and the KTRS pension plans fiduciary net position, projected benefits, and projected funding status is available in separately issued financial reports at http://kyret.ky.gov/ and https://gov.state.ky.us, respectively.

9. OTHER POST-EMPLOYMENT BENEFITS PLAN

General Information about the Kentucky Teachers' Retirement System of the State of Kentucky (TRS)

Plan description – Teaching-certified employees of the Kentucky School District are provided OPEBs through the Teachers' Retirement System of the State of Kentucky (TRS) – a cost-sharing multiple-employer defined benefit OPEB plan with a special funding situation established to provide retirement annuity plan coverage for local school districts and other public educational agencies in the state. TRS was created by the 1983 General Assembly and is governed by the Chapter 161 Section 220 through Chapter 161 Section 990 of the Kentucky Revised Statues (KRS). TRS is a blended component unit of the Commonwealth of Kentucky and therefore is included in the Commonwealth's financial statements. TRS issues a publicly available financial report that can be obtained at https://trs.ky.gov/financial-reports-information.

The state reports a liability, deferred outflows of resources and deferred inflows of resources, and expense as a result of its statutory requirement to contribute to the TRS Medical Insurance and Life Insurance Plans. The following information is about the TRS plans:

Medical Insurance Plan

Plan description – In addition to the pension benefits described above, KRS 161.675 requires KTRS to provide post-employment healthcare benefits to eligible employees and dependents. The KTRS Medical Insurance Fund is a cost-sharing multiple employer defined benefit plan. Changes made to the medical plan may be made by the KTRS Board of Trustees, the Kentucky Department of Employee Insurance and the General Assembly.

To be eligible for medical benefits, the member must have retired either for service or disability. The KTRS Medical Insurance Fund offers coverage to members under the age of 65 through the Kentucky Employees Health Plan administered by the Kentucky Department of Employee Insurance.

Funding Policy – In order to fund the post-retirement healthcare benefit, seven and one-half percent (7.50%) of the gross annual payroll of employees before July 1, 2008 is contributed. Three and three quarters percent (3.75%) is paid by member contributions and three quarters percent (.75%) from Commonwealth appropriation and three percent (3.00%) from the employer.

OPEB Liabilities, OPEB Expense, and Deferred Outflows of Resources and Deferred Inflows of Resources Related to OPEBs

At June 30, 2023, the District reported a liability of \$4,767,000 for its proportionate share of the collective net OPEB liability that reflected a reduction for state OPEB support provided to the District. The collective net OPEB liability was measured as of June 30, 2022, and the total OPEB liability used to calculate the collective net OPEB liability was based on a projection of the District's long-term share of contributions to the OPEB plan relative to the projected contributions of all participating employers, actuarially determined. At June 30, 2022, the District's proportion was 0.192002%.

The amount recognized by the district as its proportionate share of the OPEB liability, the related State support, and the total portion of the net OPEB liability that was associated with the district were as follows:

KTRS net OPEB liability	\$	4,767,000
Commonwealth's proportionate share of the KTRS net OPEB liability associated with the District	_	1,566,000
	\$	6,333,000

9. OTHER POST-EMPLOYMENT BENEFITS PLAN - CONTINUED

For the year ended June 30, 2023, the District recognized OPEB expense of \$158,731 and revenue of \$158,731 for support provided by the state. At June 30, 2023, the District reported deferred outflows of resources and deferred inflows on resources related to OPEBs from the following sources:

	Deferred Outflows of Resources	Deferred Inflows of Resources	
Differences between expected and actual experience Changes of assumptions	\$ - 968,000	\$ 2,004,000	
Net difference between projected and actual earning on plan investments	253,000		
Changes in proportion and differences between contributions and proportionate			
share of contributions	1,387,000	248,000	
District contribution subsequent to the measurement date	332,521	4	
Total	\$ 2,940,521	\$ 2,252,000	

Amounts reported as deferred outflows of resources and deferred inflows of resources related to OPEB will be recognized in the District's OPEB expense as follows:

Year end	ded Jun	e 30,
2024	\$	(67,000)
2025		(87,000)
2026		(87,000)
2027		257,000
2028		238,000
Thereafter		102,000
	\$	356,000

Actuarial assumptions - The total OPEB liabilities in the June 30, 2022, actuarial valuation was determined using the following actuarial assumptions, applied to all periods included in the measurement:

Investment rate of return	7.10%, net of OPEB plan investment expense, including inflation
Projected salary increases	3.00-7.50%, including inflation
Inflation rate	2.50%
Real Wage Growth	0.25%
Wage Inflation	2.75%
Healthcare cost trend rates	
Under 65	7.00% for FY 2022 decreasing to an ultimate rate of 4.50% by FY 2032
Ages 65 and Older	5.125% for FY 2022 decreasing to an ultimate rate of 4.50% by FY 2025
Medicare Part B	6.97% for FY 2022 with an ultimate rate of 4.50% by FYE 2034
Municipal Bond Index Rate	3.37%
Discount Rate	7.10%
Single Equivalent Interest Rate	7.10%, net of OPEB plan investment expense, including inflation

9. OTHER POST-EMPLOYMENT BENEFITS PLAN- CONTINUED

The long-term expected rate of return on OPEB plan investments was determined using a normal distribution analysis in which best-estimate ranges of expected future real rates of return (expected returns, net of OPEB plan investment expense and inflation) are developed for each major asset class. These ranges are combined to produce the long-term expected rate of return by weighting the expected future real rates of return by the target asset allocation percentage and by adding expected inflation.

Discount rate -The discount rates used to measure the total OPEB liability was 7.10%. The projection of cash flows used to determine the discount rate assumed that plan member contributions will be made at the current contribution rates and the employer contributions will be made at statutorily required rates. Based on those assumptions, the OPEB plans' fiduciary net position was projected to be available to make all projected future benefit payments of current plan members. Therefore, the long-term expected rate of return on OPEB plan investments was applied to all periods of projected benefit payments to determine the total OPEB liability.

The following table presents the District's proportionate share of the collective net MIP OPEB liability, calculated using the discount rate of 7.10%, as well as what the District's proportionate share of the collective net MIP OPEB liability would be if it were calculated using a discount rate that is 1-percentage-point lower (6.10%) or 1-percentage-point higher (8.10%) than the current rate.

		1% Decrease Current Discount Rate			1%	Increase
		6.10%		7.10%		8.10%
KTRS						
District's proportionate share						
of net OPEB liability	\$	5,980,000	\$	4,767,000	\$	3,762,000

Sensitivity of the District's proportionate share of the collective net MIP OPEB liability to changes in the healthcare cost trend rates - The following presents the District's proportionate share of the collective net OPEB liability, as well as what the District's proportionate share of the collective net OPEB liability would be if it were calculated using healthcare cost trend rates that were 1-percentage-point lower or 1-percentage-point higher than the current healthcare cost trend rates:

		1% Decrease Cu		Current Trend Rate		1% Increase	
KTRS District's proportionate share							
of net OPEB liability	\$	3,573,000	\$	4,767,000	\$	6,251,000	

OPEB plans fiduciary net position - Detailed information about the OPEB plans' fiduciary net position is available in the separately issued TRS financial report.

Life Insurance Plan

Plan description - Life Insurance Plan - TRS administers a life insurance plan as provided by Kentucky Revised Statute 161.655 to eligible active and retired members. The TRS Life Insurance Benefit is a cost-sharing multiple employer defined benefit plan with a special funding situation. Changes made to the life insurance plan may be made by the TRS Board of Trustees and the General Assembly.

Benefits provided- TRS provides a life insurance benefit of five thousand dollars payable for members who retire based on service or disability. TRS provides a life insurance benefit of two thousand dollars payable for its active contributing members. The life insurance benefit is payable upon the death of the member to the member's estate or to a party designated by the member.

9. OTHER POST-EMPLOYMENT BENEFITS - CONTINUED

Contributions - In order to fund the post-retirement life insurance benefit, three hundredths of one percent (.03%) of the gross annual payroll of members is contributed by the State.

OPEB Liabilities, OPEB Expense, Deferred Outflows of Resources and Deferred Inflows of Resources Related to OPEBs

At June 30, 2023, the District did not report a liability for a proportionate share of the collective net OPEB liability for life insurance benefits because the State of Kentucky provides the OPEB support directly to TRS on behalf of the District. The amount recognized by the District as its proportionate share of the OPEB liability of the OPEB liability that was associated with the District were as follows:

District's proportionate share of the KTRS net OPEB	
Life Insurance Plan liability	\$ -
Commonwealth's proportionate share of the KTRS net	
OPEB Life Insurance liability associated with the District	\$ 78,000
Total	\$ 78,000

Actuarial assumptions – The total OPEB liability in the June 30, 2022 actuarial valuation was determined using the following actuarial assumptions, applied to all periods in the measurement:

Investment rate of return	7.10%, net of OPEB plan investment expense, including
	inflation
Projected salary increases	3.00-7.50%, including inflation
Inflation Rate	2.50%
Real Wage Growth	0.25%
Wage Inflation	2.75%
Municipal bond index rate	3.37%
Discount Rate	7.10%
Single equalivant interest rate	7.10%, net of OPEB plan investment expense, including
	inflation

The remaining actuarial assumptions (e.g., initial per capita costs, rate of plan participation, rates of plan election, etc.) used in the June 30, 2022 valuation were based on a review of recent plan experience done concurrently with the June 30, 2022 valuation.

The long-term expected rate of return on OPEB plan investments was determined using a log-normal distribution analysis in which best-estimate ranges of expected future real rates of return (expected returns, net of OPEB plan investment expense and inflation) are developed for each major asset class. These ranges are combined to produce the long-term expected rate of return by weighting the expected future real rates of return by the target asset allocation percentage and by adding expected inflation.

9. OTHER POST-EMPLOYMENT BENEFITS - CONTINUED

Discount rate -The discount rates used to measure the total OPEB liability for life insurance was 7.10%. The projection of cash flows used to determine the discount rate assumed that employer contributions will be made at the statutorily required rates. Based on those assumptions, the OPEB plan's fiduciary net position was projected to be available to make all projected future benefit payments of current plan members. Therefore, the long-term expected rate of return on OPEB plan investments was applied to all periods of projected benefit payments to determine the total OPEB liability.

The following table presents the District's proportionate share of the collective net OPEB liability of the System, calculated using the discount rate of 7.10%. as well as what the District's proportionate share of the collective net OPEB liability would be if it were calculated using a discount rate that is 1-percentage-point lower (6.10%) or 1-percentage-point higher (8.10%) than the current rate.

	1%	decrease	d	iscount rate	1%	increase
KTRS		6.10%		7.10%		8.10%
State's proportionate share						
of net OPEB liability - Life Insurance	\$	118,906	\$	78,000	\$	44,462

OPEB plan fiduciary net position - Detailed information about the OPEB plans' fiduciary net position is available in the separately issued TRS financial report.

General Information about the County Employees Retirement System Non-Hazardous (CERS)

Plan Description- Employees whose positions do not require a degree beyond a high school diploma are provided OPEBs through the County Employees Retirement System Non-Hazardous (CERS), a cost-sharing multiple-employer defined benefit pension plan administered by the Kentucky Retirement System, an agent of the Commonwealth of Kentucky. Under the provisions of the Kentucky Revised Statute (KRS) Section 61.645, the Board of Trustees of the Kentucky Retirement System administers CERS and has the authority to establish an amend benefit provisions. The Kentucky Retirement System issues a publicly available financial report that includes financial statements and required supplementary information for CERS. That report may be obtained from http://kyret.ky.gov/.

Benefits Provided- CERS provides hospital and medical insurance for eligible members receiving benefits from the pension plan. Employees are vested in the plan after five years' service. For plan purposes, employees are grouped into two groups, based on hire date. Members who reach a minimum vesting period of 10 years, and began participating on, or after, July 1, 2003, earn \$10 per month for insurance benefits at retirement for every year of earned service without regard to a maximum dollar amount. For members participating prior to July 1, 2003, are paid up to a maximum of \$13.18 per month for every year of earned service. The percentage of the maximum monthly benefit paid is based on years of service as follows:

Years of Service	Paid by Insurance Fund (%)
20+ years	100.00%
15-19 years	75.00%
10-14 years	50.00%
4-9 years	25.00%
Less than 4 years	0.00%

9. OTHER POST-EMPLOYMENT BENEFITS - CONTINUED

Contributions - Required contributions by the employee are based on the tier:

Tier 1 Participation date Before September 1, 2008

Contribution Percentage 0.00%

Tier 2 Participation date September 1, 2008 - December 31, 2013

Contribution Percentage 19

Tier 3 Participation date After December 31, 2013

Contribution Percentage 1%

OPEB Liabilities, OPEB Expense, Deferred Outflows of Resources and Deferred Inflows of Resources Related to OPEB

At June 30, 2023, the District reported a liability of \$2,678,019 for its proportionate share of the collective net OPEB liability that reflected a reduction for state OPEB support provided to the District. The collective net OPEB liability was measured as of June 30, 2022, and the total OPEB liability used to calculate the collective net OPEB liability was based on projection of the District's long-term share of contributions to the OPEB plan relative to the projected contributions of all participating employers, actuarially determined. At June 30, 2022 the District's proportion was 0.135698%.

The amount recognized by the district as its proportionate share of the OPEB liability, the related state support, and the total portion of the net OPEB liability that was associated with the District were as follows:

District's Proportionate Share of CERS Net

Pension Net OPEB Liability

\$ 2,678,019

Commonwealth's Proportionate Share of the CERS Net OPEB Liability Associated With The

District

Total \$ 2,678,019

For the year ended June 30, 2023, the District recognized OPEB expense of \$114,828. At June 30, 2023, the District reported deferred outflows of resources and deferred inflows of resources related to the CERS OPEB from the following sources:

See table on next page

9. OTHER POST-EMPLOYMENT BENEFITS - CONTINUED

	C	Deferred Outflows of Resources		Deferred of online of the courses
Differences between expected and actual experience Changes of assumptions	\$	269,565 423,547	\$	614,132 349,001
Net difference between projected and actual earnings on pension plan investments		498,675		389,981
Changes in proportion and differences between District contributions and proportionate share of contributions				105,879
District Contributions subsequent to the measurement date		36,876		
Total	\$	1,228,663	\$	1,458,993

Of the total amount reported as deferred outflows of resources related to the OPEB, \$36,876 resulting from District contributions subsequent to the measurement date and before the end of the fiscal year will be included as a reduction of the collective net OPEB liability in the year ended June 30, 2023. Other amounts reported as deferred outflows of resources and deferred inflows of resources related to MIP OPEB will be recognized in the District's MIP OPEB expense as follows:

Year end	ded Jur	ne 30,
2023	\$	(64,949)
2024		(43,215)
2025		(170,965)
2026		11,923
	\$	(267,206)

The long-term expected rate of return on OPEB plan investments was determined using a log-normal distribution analysis in which best-estimate ranges of expected future real rates of return (expected returns, net of OPEB plan investment expense and inflation) are developed for each major asset class. These ranges are combined to produce the long-term expected rate of return by weighting the expected future real rates of return by the target asset allocation percentage and by adding expected inflation.

Discount rate -The discount rates used to measure the total OPEB liability for life insurance was 5.70%. The projection of cash flows used to determine the discount rate assumed that plan member contributions will be made at the current contribution rates and the employer contributions will be made at statutorily required rates. Based on those assumptions, the OPEB plan's fiduciary net position was projected to be available to make all projected future benefit payments of current plan members. Therefore, the long-term expected rate of return on OPEB plan investments was applied to all periods of projected benefit payments to determine the total OPEB liability.

9. OTHER POST-EMPLOYMENT BENEFITS - CONTINUED

The following table presents the District's proportionate share of the collective net OPEB liability of the System, calculated using the discount rate of 5.70% as well as what the District's proportionate share of the collective net OPEB liability would be if it were calculated using a discount rate that is 1-percentage-point lower (4.70 or 1-percentage-point higher 6.70% than the current rate.

	Current					
	1% decrease <u>4.70%</u>	discount rate 5.70%	1% increase 6.70%			
CERS						
District's proportionate share of net OPEB liability	\$ 3,580,084	\$ 2,678,019	\$1,932,311			

Sensitivity of the District's Proportionate Share of the Net OPEB Liability to Changes in the Healthcare Cost Trend Rates- The following presents the District's proportionate share of the net OPEB liability, as well as what the District's proportionate share of the net OPB liability would be if it were calculated using healthcare cost trend rates that are 1-percentage-point lower or 1-percentage-point higher than the current rate:

		Current	
	1% decrease	trend rate	1% increase
CERS			
District's proportionate share of net OPEB liability	\$1,991,047	\$ 2,678,019	\$3,502,941

OPEB Plan Fiduciary Net Position- Detailed information about the OPEB plan's fiduciary net position is available in the separately issued TRS financial report.

10. DEFERRED COMPENSATION

The District offers its employees participation in a deferred compensation program administered by the Kentucky Public Employees' Deferred Compensation Authority. This program offers a plan authorized by Section 457(b) of the Internal Revenue Code and a plan authorized by Section 401(k) of the Internal Revenue Code. Both plans are available to all employees and permit them to defer up to 25% of their compensation (subject to limits) until future years. The District makes no contributions to these plans.

11. OPERATING LEASES

The District leases maintenance equipment when needed and office copiers on an annual basis under operating leases. For the year ended June 30, 2023, the District had no non-cancelable leases or financing leases.

12. CONTINGENCIES

Grants - The District receives funding from Federal, State, and Local government agencies and private contributions. These funds are to be used for designated purposes only. For government agency grants, if based on the grantor's review the funds are considered not to have been used for the intended purpose, the grantor may request a refund of funds advanced, or refuse to reimburse the District for its disbursements, and the collectability of any related receivables as of June 30, 2023 may be impaired. The amount of such future refunds and unreimbursed disbursements, if any, is not expected to be significant. Continuation of the District's grant programs is predicated upon the grantors' satisfaction that the funds provided are being spent as intended and the grantors' intent to continue their programs.

13. LITIGATION

The District is subject to legal actions in various states of litigation, the outcome of which is not determinable at this time. Management of the District and its legal counsel do not anticipate that there will be any material effect on the financial statements as a result of the cases presently in progress.

14. RISK MANAGEMENT

The District is exposed to various forms of loss of assets associated with the risks of fire, personal liability, theft, vehicular accidents, errors and omissions, fiduciary responsibility, etc. Each of these risk areas is covered through the purchase of commercial insurance. Settled claims resulting from these risks have created a potential liability as discussed in the *Litigation* disclosure above.

Contributions for Workers' Compensation coverage are based on premium rates established in conjunction with the insurance carrier, subject to claims experience modifications and discounts.

15. DEFICIT FUND BALANCES

The District had no funds with a deficit balance at June 30, 2023.

16. COBRA

Under COBRA, employers are mandated to notify terminated employees of available continuing insurance coverage. Failure to comply with this requirement may put the school district at risk for a substantial loss (contingency). There were no instances of noncompliance noted.

17. TRANSFER OF FUNDS

The following transfers were made during the year:

Type	From Fund	To Fund	Purpose	Am	ount Out
Operating	General Fund	Special Revenue	Technology	\$	60,000
Operating	Special Revenue	Construction	Construction		767,886
Operating	Student Activity	Special Revenue	Student Activities		5,498
Operating	Student Activity	Student Activity	Student Activities		14,549
Operating	Capital Outlay	General Fund	Capital Funds Request		47,641
Operating	Capital Outlay	Debt Service	Debt Service		180,783
Operating	Building	General Fund	Capital Funds Request		678,100
Operating	Building	Debt Service	Debt Service	-	544,520
				\$	2,298,977

18. INTERFUND RECEIVABLES AND PAYABLES

At June 30, 2023, the general fund had a \$1,639,766 interfund receivable due from the special revenue fund and the asset and liability are recorded in the respective funds.

19. ON-BEHALF PAYMENTS

The District receives on-behalf payments for fringe benefits from the Commonwealth of Kentucky. These amounts are included in the fund financial statements.

19. ON-BEHALF PAYMENTS - CONTINUED

For the year ended June 30, 2023, total payments of \$8,190,042 were made for life insurance, health insurance, KTRS matching and administrative fees, technology and debt service by the Commonwealth of Kentucky on behalf of the District.

These payments were recognized as on-behalf payments and recorded in the appropriate revenue and expense accounts on the statement of revenues, expenses and changes in fund balances. The benefit allocation per category was as follows:

Retirement System of Kentucky	\$	4,194,312
Health Insurance		2,962,575
Other Less Federal		(341,284)
Technology		101,113
Debt Service	_	1,273,326
	\$	8,190,042

20. FUND BALANCE DESIGNATIONS

The following had non-spendable fund balances as follows:

Fund	 Amount	Purpose	
General	\$ 79,243	Prepaid	

The following funds had committed fund balances as follows:

Amount	Purpose
\$ 106,500	Sick Leave Retirement Benefit
\$ 820,000	Furture Construction
\$ 1,349,000	Miscellaneous
	\$ 106,500 \$ 820,000

The following funds had assigned fund balances as follows:

Fund	 Amount	Purpose
General	\$ 48,897	SBDM Carry Forward
General	\$ 127,763	Purchase Obligations

20. FUND BALANCE DESIGNATIONS (Continued)

The following funds had restricted fund balances as follows:

Fund	Amount	Purpose
General	\$ 72,185	Sick Leave
Special Revenue	\$ 163,308	KETS Grants
Day Care	\$ 127,430	Other Pensions
Community Education	\$ 12,105	Other Pensions
Student Activity	\$ 248,313	Student Activities
Capital Outlay	\$ 2,186	Capital Activities
Construction Fund	\$ 1,882,327	Construction
Program fund	\$ 202,144	Facilities

21, COVID-19 PANDEMIC

In March 2021, the World Health Organization declared the outbreak of a novel coronavirus (COVID-19) as a pandemic. In May 2023, the World Health Organization announced the end of the emergency phase of COVID-19. The World Health Organization continues to coordinate the global response to Covid-19. This pandemic is still ongoing as of the date of the audit report.

COVID-19 continues to spread across the globe and is impacting worldwide economic activity and financial markets. The continued spread of the disease represents a significant risk that operations could continue to be disrupted in the near future. The District currently has measures in place to move to nontraditional instruction, if needed. The extent to which COVID-19 may impact the District will depend on future developments and governmental regulations, which are highly uncertain and cannot be predicted.

22. SUBSEQUENT EVENTS

Management of the District has evaluated subsequent events through December 20, 2023, which was the date the report was available for release. No events have occurred subsequent to the date of the financial statements that would require adjustment to or disclosure in the financial statements.



STATEMENT OF REVENUES, EXPENDITURES, AND CHANGES IN FUND BALANCE - BUDGET AND ACTUAL - GENERAL FUND

Year ended June 30, 2023

	Budgeted	d Amounts		Variance with Final Budget Favorable
	Original	Final	Actual	(Unfavorable)
Revenues				
From local sources				
Taxes:				
Property	\$ 2,720,000	\$ 2,720,000	\$ 2,912,130	\$ 192,130
Motor vehicle	625,000	625,000	743,633	118,633
Utility	775,000	775,000	873,619	98,619
Other	1,000	1,000		(1,000)
Earnings on investments	150,000	150,000	479,535	329,535
Other local	5,000	5,000	44,112	39,112
Intergovernmental - State	15,054,900	15,054,900	18,038,645	2,983,745
Intergovernmental - Federal	50,000	50,000	173,798	123,798
Total revenues	19,380,900	19,380,900	23,265,472	3,884,572
Expenditures				
Current:				
Instruction	11,441,686	11,441,686	12,293,823	(852,137)
Student	1,284,781	1,284,781	1,455,776	(170,995)
Instructional support	545,738	545,738	633,369	(87,631)
District administration	746,105	746,105	617,996	128,109
School administration	1,119,538	1,119,538	1,295,055	(175,517)
Business operations	1,100,467	1,100,467	757,307	343,160
Plant operations and maintenance	3,735,105	3,735,105	3,250,217	484,888
Student transportation	2,616,199	2,616,199	2,070,856	545,343
Community service	43,500	43,500	23,694	19,806
Other	60,000	60,000		60,000
Contingency	2,858,780	2,858,780	-	2,858,780
Total expenditures	25,551,899	25,551,899	22,398,093	3,153,806
Excess (deficit) of revenues	/6 170 000°	(6.470.000)	967 270	7 000 070
over (under) expenditures	(6,170,999)	(6,170,999)	867,379	7,038,378
Other financing sources (uses)				
Gain on sale of assets			144,467	144,467
Transfers in			725,742	725,742
Transfers out	-		(60,000)	(60,000)
Total other financing sources (uses)			810,209	810,209
Net change in fund balance	(6,170,999)	(6,170,999)	1,677,588	7,848,587
Fund balance as of June 30, 2022	6,170,999	6,170,999	8,522,054	2,351,055
Fund balance as of June 30, 2023	¢	\$ -	\$ 10,199,642	\$ 10,199,642

STATEMENT OF REVENUES, EXPENDITURES, AND CHANGES IN FUND BALANCE - BUDGET AND ACTUAL - SPECIAL REVENUE FUND Year ended June 30, 2023

	Budgeted	Amounts		Variance with Final Budget Favorable
	Original	Final	Actual	(Unfavorable)
Revenues				
From local sources:				
Other local	\$ 72,083	\$ 72,083	\$ 73,301	\$ 1,218
Earrings on investments		-	6,858	6,858
Intergovernmental - State	1,080,897	1,080,897	1,177,933	97,036
Intergovernmental - Federal	13,750,937	13,750,937	7,788,728	(5,962,209)
Total revenues	14,903,917	14,903,917	9,046,820	(5,857,097)
Expenditures				
Current:				
Instruction	6,805,164	6,805,164	7,294,706	(489,542)
Student support services	84,375	84,375	90,296	(5,921)
Instructional support	400,054	400,054	389,236	10,818
Business Support Services	2,655	2,655	3,655	(1,000)
Plant operations & maintenance		-	21,618	(21,618)
Student transportation			1,300	(1,300)
Non instructional	(29,676)		179,120	(208,796)
Community service	340,379	340,379	327,635	12,744
Total expenditures	7,602,951	7,602,951	8,307,566	(704,615)
Deficit of revenues under expenditures	7,300,966	7,300,966	739,254	_(6,561,712)
Other financing sources				
Operating transfers in	55,211	55,211	65,498	10,287
Operating transfers out	(7,286,018)	(7,286,018)	(767,886)	6,518,132
Total other financing sources	(7,230,807)	(7,230,807)	(702,388)	6,528,419
Net change in fund balance	70,159	70,159	36,866	(33,293)
Fund balance as of June 30, 2022	126,442	126,442	126,442	
Fund balance as of June 30, 2023	\$ 196,601	\$ 196,601	\$ 163,308	\$ (33,293)

NOTES TO REQUIRED SUPPLEMENTARY INFORMATION BUDGET AND ACTUAL - GENERAL FUND AND SPECIAL REVENUE FUND Year ended June 30, 2023

The District's budgetary process accounts for transactions on the modified accrual basis of accounting which is consistent with accounting principles generally accepted in the United States of America. In accordance with state law, the District prepares a general school budget based upon the amount of revenue to be raised by local taxation, including the rate of levy, and from estimates of other Local, State, and Federal revenues. The budget contains estimated expenditures for current expenses, debt service, capital outlay, and other necessary expenses. The budget must be approved by the Board. The District must formally and publicly examine estimated revenues and expenses for the subsequent fiscal year by January 31 of each calendar year. Additionally, the District must submit a certified budget to the Kentucky Department of Education by March 15 of each calendar year, which includes the amount for certified and classified staff, based on the District's staffing policy, and the amount for the instructional supplies, materials, travel and equipment. Additionally, the District must adopt a tentative working budget for the subsequent fiscal year by May 30 of each calendar year. The budget must contain a 2% reserve but not greater than 10%. Finally, the District must adopt a final working budget and submit it to the Kentucky Department of Education by September 30 of each calendar year. The Board has the ability to amend the working budget.

SCHEDULE OF THE DISTRICT'S PROPORTIONATE SHARE OF THE NET PENSION LIABILITY COUNTY EMPLOYEES RETIREMENT SYSTEM

June 30, 2023

	District's proportion of net pension liability (asset)				District's	covered-employee payroll	District's proportionate share of the net pension liability (asset) as a percentage of its covered-employee payroll	Plan fiduciary net position a a percentage of the total pension liability	
2023	0.14%	\$	9,811,362	\$	4,060,411	241.63%	52.42%		
2022	0.14%	\$	8,635,581	\$	3,800,325	227.23%	57.33%		
2021	0.14%	\$	10,557,028	\$	3,513,325	300.49%	47.81%		
2020	0.14%	\$	9,791,476	\$	3,420,790	286.23%	50.45%		
2019	0.14%	\$	8,469,546	\$	3,493,709	242.42%	53.54%		
2018	0.15%	\$	8,983,129	\$	3,628,647	247.56%	53.30%		
2017	0.14%	\$	6,976,424	\$	3,153,994	221.19%	55.50%		
2016	0.13%	\$	5,641,236	\$	3,082,581	183.00%	59.97%		
2015	0.14%	\$	4,418,000	\$	3,269,012	135.15%	66.80%		

SCHEDULE OF DISTRICT CONTRIBUTIONS COUNTY EMPLOYEES RETIREMENT SYSTEM

Year ended June 30, 2023

_	Contractually required contribution				Contribution deficiency (excess)		District's covered-employee payroll		Contributions as a percentag of covered-employee payrol	
2023	\$	950,136	\$	950,136	\$	41	\$	4,060,411	23.40%	
2022	\$	804,529	\$	804,529	- \$		\$	3,800,325	21.17%	
2021	\$	670,692	\$	670,692	\$		\$	3,475,607	19.30%	
2020	\$	678,072	\$	678,072	\$		\$	3,513,325	19.30%	
2019	\$	567,991	\$	567,991	\$	4.0	\$	3,501,794	16.22%	
2018	\$	505,889	\$	505,889	\$		\$	3,493,709	14.48%	
2017	\$	506,196	\$	506,196	\$		\$	3,628,647	13.95%	
2016	\$	391,736	\$	391,736	\$	-	\$	3,153,994	12.42%	
2015	\$	393,029	\$	393,029	\$		\$	3,082,581	12.75%	

NOTES TO REQUIRED SUPPLEMENTARY INFORMATION COUNTY EMPLOYEES RETIREMENT SYSTEM - PENSION FUND Year ended June 30, 2023

Changes of Benefit Terms

None.

Changes of Assumptions

None.

SCHEDULE OF THE DISTRICT'S PROPORTIONATE SHARE OF THE NET OPEB LIABILITY - MEDICAL INSURANCE PLAN County Employees Retirement System

June 30, 2023

District's proportion of net OPEB liability (asset)				District's	covered-employee payroll	District's proportionate share of the net OPEB liability (asset) as a percentage of its covered-employee payroll	Plan fiduciary net position as a percentage of the total OPEB liability
2023	0.14%	\$	2,678,019	\$	4,060,411	65.95%	60.95%
2022	0.14%	\$	2,592,414	\$	3,800,325	68.22%	62.91%
2021	0.14%	\$	3,322,670	\$	3,475,607	95.60%	51.67%
2020	0.14%	\$	2,341,029	\$	3,420,790	68.44%	60.44%
2019	0.14%	\$	2,469,000	\$	3,501,794	70.51%	57.62%
2018	0.15%	\$	3,085,293	\$	3,628,647	85.03%	52.40%

SCHEDULE OF DISTRICT CONTRIBUTIONS - MEDICAL INSURANCE PLAN County Employees Retirement System Year Ended June 30, 2023

	Contractually required contribution Contractually required contribution Contributions in relation to contractually required contribution		ribution cy (excess)	District's	covered-employee payroll	Contributions as a percentage of covered- employee payroll
2023	\$ 137,648	\$ 137,648	\$ 4	\$	4,060,411	3.39%
2022	\$ 219,659	\$ 219,659	\$ 	\$	3,800,325	5.78%
2021	\$ 165,439	\$ 165,439	\$ -	\$	3,475,607	4.76%
2020	\$ 167,234	\$ 167,234	\$ -	\$	3,513,326	4.76%
2019	\$ 184,194	\$ 184,194	\$ -	\$	3,501,794	5.26%
2018	\$ 164,204	\$ 164,204	\$ 	\$	3,493,709	4.70%

NOTES TO REQUIRED SUPPLEMENTARY INFORMATION COUNTY EMPLOYEES RETIREMENT SYSTEM - MEDICAL INSURANCE PLAN Year ended June 30, 2023

Changes of Benefit Terms

None.

Changes of Assumptions

Single discount rates used to calculate the total OPEB liability increased from 5.20% to 5.70%.

SCHEDULE OF THE STATE'S PROPORTIONATE SHARE OF THE NET PENSION LIABILITY KENTUCKY TEACHERS' RETIREMENT SYSTEM

June 30, 2023

	State's proportion of net pension liability (asset)	State's proportionate share of the net pension liability (asset)	Plan fiduciary net position as a percentage of the total pension liability
2023	100%	\$ 44,987,163	56.41%
2022	100%	\$ 39,541,567	65.59%
2021	100%	\$ 37,478,711	58.27%
2020	100%	\$ 38,537,518	58.80%
2019	100%	\$ 39,523,507	59.30%
2018	100%	\$ 73,260,579	39.83%
2017	100%	\$ 80,288,379	35.22%
2016	100%	\$ 62,483,320	42.49%
2015	100%	\$ 62,326,179	45.59%

SCHEDULE OF STATE CONTRIBUTIONS KENTUCKY TEACHERS' RETIREMENT SYSTEM

Year ended June 30, 2023

	Statutorily required contribution	Contributions in relation to the statutorily required contribution	Contribution deficiency (excess)		
2023	\$ 4,104,675	\$ 4,104,675	\$ -		
2022	\$ 2,780,939	\$ 2,780,939	\$ -		
2021	\$ -	\$ -	\$ -		
2020	\$ -	\$ -	\$ -		
2019	\$ -	\$ -	\$ -		
2018	\$ -	\$ -	\$ -		
2017	\$ -	\$ -	\$ -		
2016	\$ -	\$ -	\$ -		
2015	\$ -	\$ -	\$ -		

NOTES TO REQUIRED SUPPLEMENTARY INFORMATION KENTUCKY TEACHERS RETIREMENT SYSTEM Year ended June 30, 2023

Changes of Benefit Terms

None.

Changes of Assumptions

Municipal Bond Index Rate changed from 2.13% to 2.19%.

SCHEDULE OF THE DISTRICT'S PROPORTIONATE SHARE OF THE NET OPEB LIABILITY - MEDICAL INSURANCE PLAN Kentucky Teachers' Retirement System June 30, 2023

	District's proportion of net OPEB liability (asset)	District's proportionate share of the net OPEB liability (asset)	State's proportionate share of the net OPEB liability (asset)	District's covered-employee payroll	District's proportionate share of the net OPEB liability (asset) as a percentage of its covered-employee payroll	Plan fiduciary net position as a percentage of the total OPEB liability
2023	0.27%	\$ 4,767,000	\$1,566,000	\$10,826,655	44.03%	47.75%
2022	0.25%	\$ 3,069,000	\$2,493,000	\$10,764,266	28.51%	51.74%
2021	0.25%	\$ 3,601,000	\$2,885,000	\$ 9,860,300	36.52%	39.05%
2020	0.27%	\$ 4,439,000	\$3,585,000	\$10,580,700	41.95%	32.60%
2019	0.29%	\$ 5,428,403	\$4,678,000	\$ 9,947,967	54.57%	32.60%
2018	0.26%	\$ 5,142,677	\$4,201,000	\$ 9,684,851	53.10%	25.50%

SCHEDULE OF DISTRICT CONTRIBUTIONS - MEDICAL INSURANCE PLAN

Kentucky Teachers' Retirement System Year Ended June 30, 2023

	Contractually required contribution	Contributions in relation to contractually required contribution	Contribution d	eficiency (excess)	District's covered-employee payroll	Contributions as a percentage of covered-employee payroll
2023	\$ 324,800	\$ 324,800	\$	2	\$ 10,826,655	3.00%
2022	\$ 321,137	\$ 321,137	\$		\$ 10,764,266	3.00%
2021	\$ 307,000	\$ 307,000	\$	-	\$ 10,247,213	3.00%
2020	\$ 295,000	\$ 295,000	\$		\$ 9,860,300	3.00%
2019	\$ 317,421	\$ 317,421	\$		\$ 10,580,700	3.00%
2018	\$ 298,439	\$ 298,439	\$		\$ 9,947,967	3.00%

NOTES TO REQUIRED SUPPLEMENTARY INFORMATION Kentucky Teachers' Retirement System - Medical Insurance Plan Year ended June 30, 2023

Changes of Benefit Terms

None.

Changes of Assumptions

Municipal Bond Index Rate changed from 2.13% to 3.37%.

SCHEDULE OF PROPORTIONATE SHARE OF THE NET OPEB LIABILITY - LIFE INSURANCE PLAN Kentucky Teachers' Retirement System June 30, 2023

	State's proportion of net OPEB liability (asset)	State's proportionate share of the net OPEB liability (asset)	Plan fiduciary net position as a percentage of the total OBEP liability		
2023	100%	\$ 78,000	73.97%		
2022	100%	\$ 124,000	89.15%		
2021	100%	\$ 87,000	71.57%		
2020	100%	\$ 83,000	73.40%		
2019	100%	\$ 80,000	75.00%		
2018	100%	\$ 56,000	79.99%		

SCHEDULE OF STATE CONTRIBUTIONS - LIFE INSURANCE PLAN Kentucky Teachers' Retirement System Year Ended June 30, 2023

	Statutorily required contribution	Contributions in relation to the statutorily required contribution	Contribution deficiency (excess)			
	- Control of the Cont	continuity required continuity	Continuous Continuons, (Concess,			
2023	\$ 5,944	\$ 5,944	\$ -			
2022	\$ 5,078	\$ 5,078	\$ -			
2021	\$ -	\$ -	\$ -			
2020	\$ -	\$ -	\$ -			
2019	\$ -	\$ -	\$ -			
2018	\$ -	\$ -	\$ -			

This schedule is presented to illustrate the requirement to show information for 10 years. More information will be added as it becomes available.

66 See notes to Required Supplementary Information.

NOTES TO REQUIRED SUPPLEMENTARY INFORMATION KENTUCKY TEACHERS' RETIREMENT SYSTEM - LIFE INSURANCE PLAN Year ended June 30, 2023

Changes of Benefit Terms

None.

Changes of Assumptions

Municipal Bond Index Rate changed from 2.13% to 3.37%.

COMBINING BALANCE SHEET - NON-MAJOR GOVERNMENTAL FUNDS June 30, 2023

		Student Activity Fund		Capital Outlay Fund		Facility Support Program SPK) Fund		Debt Service Fund		Total lon-major vernmental Funds
ASSETS										
Cash and cash equivalents Accounts receivable	\$	247,581 1,150	\$	2,186	\$	202,144	\$		\$	451,911 1,150
Total assets	\$	248,731	\$	2,186	\$	202,144	\$		\$	453,061
LIABILITIES AND FUND BALANCES										
Accounts payable	_	418	_		_		_		_	418
Fund Balances: Restricted	\$	248,313	\$	2,186	\$	202,144	\$		\$	452,643
Total liabilities and fund balances	\$	248,731	\$	2,186	\$	202,144	\$	-	\$	453,061

COMBINING STATEMENT OF REVENUES, EXPENDITURES, AND CHANGES IN FUND BALANCES - NON-MAJOR GOVERNMENTAL FUNDS Year ended June 30, 2023

		Student Activity Fund		Capital Outlay Fund		Facility Support SPK Fund	Debt Service Fund		Total on-major vernmental Funds
Revenues	6		•		6	400 467	•	•	400 407
Property taxes	\$	10,786	\$	-	\$	400,167	\$ -	\$	400,167 10,786
Earnings on investments Food service		49,635		-		-			49,635
Student activities		344,335		-					344,335
Other local				-		-			
		17,293		044.000		000 447	4 070 000		17,293
Intergovernmental - State	-		-	214,682	-	690,417	1,273,326		2,178,425
Total revenues	-	422,049	=	214,682	_	1,090,584	1,273,326	123	3,000,641
Expenditures									
Instruction		342,862					-		342,862
Instructional support		5,906		-		_			5,906
Other						_	-		4
Student transportation		3,512		-		-	-		3,512
Site improvement				-		-	-		
Non-Instruction		40,772		-		_			40,772
Debt service			_		_		1,998,629	-	1,998,629
Total expenditures		393,052	_	+	_		1,998,629		2,391,681
Other financing sources (uses)									
Transfers in		14,549					725,303		739,852
Transfers out	_	(20,047)	_	(228,424)	_	(1,222,620)		_	1,471,091)
Total other financing sources (uses)		(5,498)		(228,424)	_((1,222,620)	725,303	_	(731,239)
Net change in fund balance		23,499		(13,742)		(132,036)			(122,279)
Fund balance as of June 30, 2022		224,814	_	15,928	_	334,180		_	574,922
Fund balance as of June 30, 2023	\$	248,313	\$	2,186	\$	202,144	\$ -	\$	452,643

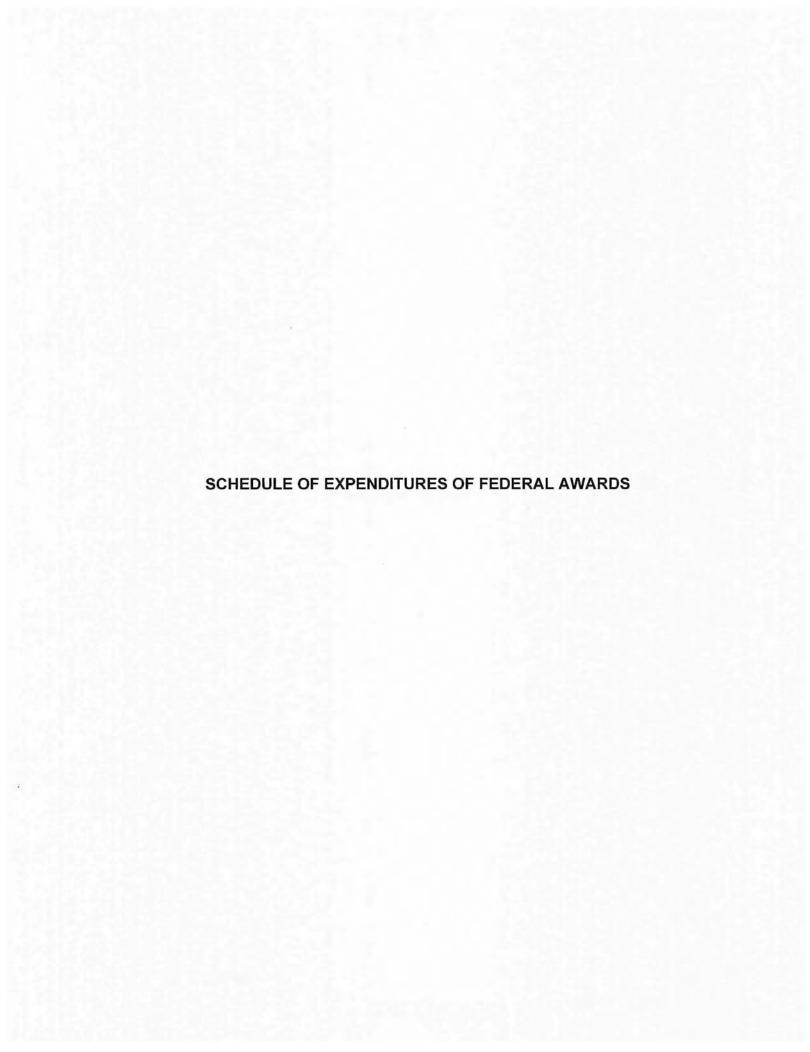
CASEY COUNTY SCHOOL DISTRICT COMBINED STATEMENT OF REVENUES, EXPENDITURES AND CHANGES IN FUND BALANCES - ELEMENTARY AND MIDDLE SCHOOL ACTIVITY FUNDS Year Ended June 30, 2023

School/ Activity Fund	Eq	ash and uivalents e 30, 2022	R	Receipts	Dis	bursements	Eq	h and Cash uivalents e 30, 2023	Re	ccounts ceivable a 30, 2023	Pa	counts yable 30, 2023		alances e 30, 2023
Jones Park Elementary	\$	18,849	\$	16,565	\$	19,059	\$	16,355	\$	1,150	\$	418	\$	17,087
Liberty Elementary		16,725		15,792		19,734		12,783		-				12,783
Walnut Hill Elementary		4,455		20,814		19,528		5,741		-		-		5,741
Casey County Middle School		42,094		184,480		164,607		61,967						61,967
Casey County Middle School Gaming	_	1,865	_		_		_	1,865	_	-	_		_	1,865
Totals	\$	83,988	\$	237,651	\$	222,928	\$	98,711	\$	1,150	\$	418	\$	99,443

CASEY COUNTY SCHOOL DISTRICT
STATEMENT OF REVENUES, EXPENDITURES, AND CHANGES IN FUND BALANCES CASEY COUNTY HIGH SCHOOL ACTIVITY FUND

Year ended June 30, 2023

	Balances	Oversion	District	Transfers	Cash and cash equivalents	Accounts Receivable	Accounts Payable	Balances June 30, 2023
	June 30, 2022	Receipts	Disbursements	in/(out)	June 30, 2023	June 30, 2023	June 30, 2023	June 30, 202
C Fund	\$ 5,697	\$ 12,501	\$ 6,707	\$ -	\$ 11,491			\$ 11,49
CA Fund (Staff)	2,819	13,524	10,428		5,915			5,91
C Fund/Donations	368			+	368		-	368
CCHS Vending	3,641	3,722	3,788		3,575			3,575
Art Donations	1,922	1,583	589		2,916			2,916
ATH/Donations	468	300		- 2	768			768
Beta Donations		2,800	1,305	90	1,585	-		1,585
FFA Donation	1,795	517		100	2,412			2,412
JR Class Donations	15			-	15			15
Girls Golf/Donations	2,507		457	1 (2)	2,050			2,050
Girls Soccer/Donations	222				222			222
Cross County Donations	792	1,550	560	12	1,782			1,782
Tennis Donations Girls	9	1,000	500		9			1,702
Track Donations	168	1,450	250	1	1,368			1,368
		1,400	175	93	58			58
Boys Golf Donations	140		1/5	93				
Boys Tennis Donations	4	-	101		4			4
Boys Soccer Donations	812	500	481	7	831	-		831
ROTC Donations	114				114			114
JAG Donations	2				2			2
Football Donations	150			-	150	-		150
Bereavement Fund Donations	131		35	- 2	96	-		96
Athletics General	27,219	18,751	21,889	2,185	26,266			26,266
Ath-Vending	1,210	1,097	1,344	7	963	11.0	-	963
Lady Rebel Basketball	642	3,934	3,060		1,516			1,516
Rebel Basketball	512	6,846	6,220	-	1,138		2	1,138
Football	8,762	16,899	15,258	(2,185)	8,218			8,218
Start-Up/Cash Advance		4,400	4,400					
Art Club	2,327	850	981	(167)	2,029			2,029
Beta Club	345	2,945	2,410	(90)				790
Cosmetology	0.10	2,010	2,110	(00)	150		1	-
FFA	4,922	34,713	35,936	(200)	3,499		_	3,499
	294	34,713	35,850	(200)	294			294
FCA		4 205	270					929
Industrial Arts		1,305	376		929			928
Home Economics			40.007		2.000			
Junior Class/Prom	7,641	12,018	10,627		9,032			9,032
Pep Club	944		156	3	791			791
Science Club	4			*	4	- 1		4
Student Leadership	390	574	505	-	459			459
Spanish Club	100		-	-	100			100
Student Council	408	1,475	1,268	-	615		-	615
Yearbook	34,849	17,860	15,863	100	36,946			36,946
Transportation Fees		1,440		(1,440)				
Library	+	67		(67)			*	
Technology	-	1,010		(1,010)			1	
JAG	272				272		4	272
Senior T Shirts	134			_	134			134
Y Club	7,063	2,973	4,215		5,821			5,821
FEA	724	2,010	4,210		724			724
Media TV	188				188			188
				2				
Rebel Printing	399	45		1050	444			444
FR-ROTC	6,838	6,852	12,401	(256)				1,033
Outdoor Club	324	1.2	144	-	324			324
Casey Co Deca	17	257	272		2			3
Boys Soccer Donations	2,602	4,093	3,647	(897)	2,151			2,15
Cross Country	1,900	6,890	7,823		967			967
Dance Boosters	134	455			589			589
Golf Boosters/Boys	93	300		(243)	150	19		150
Golf Boosters/Girls	1,177			150	1,327	4		1,327
Girls Soccer Boosters	1,539	4,534	3,274	897	3,696			3,696
Track Boosters	2,956	3,411	4,974		1,393			1,393
Girls Tennis Boosters	481	3,256			335			335
Cheer	1,640		1,637	(3)				
C-Fund DA		100		2,940				
The second second				2,5.10	/			



SCHEDULE OF EXPENDITURES OF FEDERAL AWARDS

Year ended June 30, 2023

Federal Grantor/Pass-Through <u>Grantor/Program Title</u>	Assistance Listing Number	Pass-Through Grantor's Number	Federal Expenditures
Expenditures			
U.S. Department of Education			
Passed through the Kentucky Department of Education:			
Title I Grants to Local Educational Agencies	84.010		
Fiscal Year 23		3100002-23	\$ 1,503,893
Fiscal Year 22		3100002-22	326,424 1,830,317
Migrant Education State Program	84.011		1,030,317
Fiscal Year 23		3111002-23	9,809
Fiscal Year 22		3111002-23	96,920
Special Education Cluster			106,729
Special Education Cluster Special Education Grants to States	84.027A		
Fiscal Year 23	04.021A	3810002-23	374,445
Fiscal Year 22		3810002-22	389,108
Special Education Preschool Grants	84.173A	0010002.00	000,100
Fiscal Year 23		3800002-23	39,763
Fiscal Year 22		3800002-22	26,671
Total Special Education Cluster			829,987
Career and Technical Education - Basic Grants to States			
Fiscal Year 23	84.048	3710002-23	29,004
Fiscal Year 22	84.048	3710002-22	1,641
			30,645
Rural and Low-Income School Program	84.358B		
Fiscal Year 23		3140002-23	8,592
			8,592
Gaining Early Awareness and Readiness for Undergraduate Programs	84.334A		577.544
Fiscal Year 23		3160002-23	208,300
Fiscal Year 22		3160002-22	30,145
			238,445
Supporting Effective Instruction State Grants	84.367A	od distance.	
Fiscal Year 23		3230002-23	65,717
Fiscal Year 22		3230002-22	112,674
Striving Bondary Litaracy	84.371		178,391
Striving Readers Literacy Fiscal Year 23	04.3/1	SRL-23	124,959
Fiscal Year 22		SRL-23	124,959
I ISOCI I COI LL		OINL-ZZ	124,120

SCHEDULE OF EXPENDITURES OF FEDERAL AWARDS - CONTINUED Year ended June 30, 2023

Federal Grantor/Pass-Through Grantor/Program Title	Assistance Listing Number	Pass-Through Grantor's Number	Federal Expenditures
U.S. Department of Education - Continued Passed through the Kentucky Department of Education:			
21st Century Grant	84.287		
Fiscal Year 23	37.11-21	3400002-23	101,951
			101,951
Student Support and Academic Entrictment Program	84.424		
Fiscal Year 23 Fiscal Year 22		3420002-23 3420002-22	81,041 16,093
FISCAI TEAI 22		3420002-22	97,134
Community Work Transitions Program	84.126		57,154
Fiscal Year 23		CWTP-21	51,778
		21111	51,778
Education Stabilization Fund			
COVID-19 Elementary and Secondary School Emergency Relief Fund	84.425D	0.0000000000000000000000000000000000000	
Fiscal Year 23		4200002-23	1,900,881
COVID-19 American Rescue Plan Elementary and Secondary School Emergency Relief Fund - Homeless Children and Youth	84.425W		
Fiscal Year 23	04.425	4300002-23	11,101
COVID-19 Governor's Emergency Education Relief Fund	84.425C	1212112	
Fiscal Year 23		4300000-23	46,285
COVID-19 Elementary and Secondary School Emergency Relief Fund	84,425U		
Fiscal Year 23		4300002-23	1,399,066
Total Education Stabilization Fund			3,357,333
Total U.S. Department of Education			
U.S. Department of Health and Human Services			\$ 7,080,387
Cooperative Agreements to Promote Adolescent Health through School-Based HIV/STD Prevention and School-Based Surveillance	93.984		
Fiscal Year 23	55.564	ISH-23	s 800
Fiscal Year 22		ISH-22	1,950
			2,750
Drug Abuse and Addiction Research Programs	93.279		
Fiscal Year 23		DFG-23	134,030
Fiscal Year 22		DFG-22	1,357
STOP Act Grant	93,243		135,387
Fiscal Year 23	33.243	SAG-23	49,905
Fiscal Year 22		SAG-22	9,216
			59,121
Passed Through Kentucky Cabinet for Families and Children	27 547		
COVID-19 Child Care Development Grant	93.575	1400.7.50	4.00
Fiscal Year 23		KCFC-23	511,087
			511,087
Total U.S. Department of Health and Human Services			\$ 708,345
And the state of t			

SCHEDULE OF EXPENDITURES OF FEDERAL AWARDS - CONTINUED YEAR ENDED JUNE 30, 2023

	Assistance Pass-Through				
Federal Grantor/Pass-Through	Listing	Grantors'	Federal		
Grantor/Program Title	Number	Number	Expenditures		
U.S. Department of Agriculture					
Child Nutrition Cluster-					
Passed Through State Department of Education					
National School Lunch Program	10.555	7750002-23	1,343,336		
School Breakfast Program	10.553	7760005-23	505,159		
National Lunch Program Program - Commodities	10.555	057502-023	134,338		
Total Child Nutrion Cluster			1,982,833		
Passed Through State Department of Education					
State Adminstrative Expenses for Child Nutrition	10.560				
Fiscal Year 23		7700001-23	2,038		
Pandemic EBT	10.649				
Fiscal Year 23		9990000-23	3,135		
Child and Adult Care Food Program	10.558				
Fiscal Year 23		7790021-21	38,283		
			43,456		
Total U.S. Department of Agriculture			2,026,289		
Total Expenditures of Federal Awards			\$ 9,815,021		

1. BASIS OF PRESENTATION

The accompanying Schedule of Expenditures of Federal Awards (Schedule) includes the federal grant activity of the Casey County School District and is presented on the accrual basis of accounting. The information in this schedule is presented in accordance with the requirements of Title 2 U.S. Code of Federal Regulations Part 200, Uniform Administrative Requirements, Cost Principles, and Audit Requirements for Federal Awards (Uniform Guidance). Therefore, some amounts presented in this schedule may differ from amounts presented in, or used in the preparation of, the basic financial statements. Because this Schedule presents only a selected portion of the operations of the District, it is not intended to, and does not, present the financial position, changes in net position or cash flows of the District.

2. IN-KIND COMMODITIES

Nonmonetary assistance is reported in the schedule at the fair value of the commodities disbursed. The District no longer maintains a separate commodities inventory due to changes in program regulations. Commodities are included under the Child Nutrition Cluster. The valued amount of commodities received for June 30, 2023 is \$107,481.

3. CLUSTER PROGRAMS

The following CFDA numbers are considered cluster programs:

Special Education Cluster	
Special Education Grants to States	84.027
Special Education – Preschool Grants	84.173
Child Nutrition Cluster	
National School Lunch Program	10.555
National School Breakfast Program	10.553
Special Milk Program for Children	10.556
Summer Food Services for Children	10.559

4. INDIRECT COST RATE

The District has elected not to use the 10% de minimus indirect cost rate as allowed under the Uniform Guidance.

5. SIGNIFICANT ACCOUNTING POLICIES

Expenditures reported on the schedule are reported on the accrual basis of accounting. Such expenditures are recognized following the cost principles contained in the Uniform Guidance, wherein certain types of expenditures are not allowable or are limited as to reimbursement.



INDEPENDENT AUDITOR'S REPORT ON INTERNAL CONTROL OVER FINANCIAL REPORTING AND ON COMPLIANCE AND OTHER MATTERS BASED ON AN AUDIT OF FINANCIAL STATEMENTS PERFORMED IN ACCORDANCE WITH GOVERNMENT AUDITING STANDARDS

Kentucky State Committee for School District Audits Members of the Board of Education Casey County Board of Education Liberty, Kentucky

We have audited, in accordance with the auditing standards generally accepted in the United States of America, the standards applicable to financial audits contained in *Government Auditing Standards* issued by the Comptroller General of the United States, and the audit requirements prescribed by the Kentucky State Committee for School District Audits in the *Independent Auditor's Contract*, the financial statements of the governmental activities, the business-type activities, each major fund, and the aggregate remaining fund information of Casey County Board of Education (District), as of and for the year ended June 30, 2023, and the related notes to the financial statements, which collectively comprise Casey County Board of Education's basic financial statements, and have issued our report thereon dated December 20, 2023.

Report on Internal Control over Financial Reporting

In planning and performing our audit of the financial statements, we considered Casey County Board of Education's internal control over financial reporting (internal control) as a basis for designing audit procedures that are appropriate in the circumstances for the purpose of expressing our opinions on the financial statements, but not for the purpose of expressing an opinion on the effectiveness of Casey County Board of Education's internal control. Accordingly, we do not express an opinion on the effectiveness of Casey County Board of Education's internal control.

A deficiency in internal control exists when the design or operation of a control does not allow management or employees, in the normal course of performing their assigned functions, to prevent, or detect and correct, misstatements on a timely basis. A material weakness is a deficiency, or a combination of deficiencies, in internal control, such that there is a reasonable possibility that a material misstatement of the entity's financial statements will not be prevented or detected and corrected on a timely basis. A significant deficiency is a deficiency, or a combination of deficiencies, in internal control that is less severe than a material weakness, yet important enough to merit attention by those charged with governance.

Our consideration of internal control was for the limited purpose described in the first paragraph of this section and was not designed to identify all deficiencies in internal control that might be material weaknesses or significant deficiencies. Given these limitations, during our audit we did not identify any deficiencies in internal control that we consider to be material weaknesses. However, material weaknesses or significant deficiencies may exist that were not identified.



Report on Compliance and Other Matters

As part of obtaining reasonable assurance about whether Casey County Board of Education's financial statements are free from material misstatement, we performed tests of its compliance with certain provisions of laws, regulations, contracts, and grant agreements, noncompliance with which could have a direct and material effect on the financial statements. However, providing an opinion on compliance with those provisions was not an objective of our audit, and, accordingly, we do not express such an opinion. The results of our tests disclosed no instances of noncompliance or other matters that are required to be reported under *Government Auditing Standards*. In addition, the results of our test disclosed no instances of material noncompliance with specific state statutes or regulations identified in the *Independent Auditor's Contract-State Audit Requirements*.

We noted other matters involving the internal control over financial reporting that we have reported to the management of Casey County Board of Education in a separate letter dated December 20, 2023.

Purpose of this Report

The purpose of this report is solely to describe the scope of our testing of internal control and compliance and the results of that testing, and not to provide an opinion on the effectiveness of the entity's internal control or on compliance. This report is an integral part of an audit performed in accordance with *Government Auditing Standards* in considering the entity's internal control and compliance. Accordingly, this communication is not suitable for any other purpose.

Cloyd & Associates, PSC London, Kentucky December 20, 2023



INDEPENDENT AUDITOR'S REPORT ON COMPLIANCE FOR EACH MAJOR PROGRAM AND ON INTERNAL CONTROL OVER COMPLIANCE REQUIRED BY THE UNIFORM GUIDANCE

Kentucky State Committee for School District Audits Members of the Board of Education Casey County Board of Education Liberty, Kentucky

Report on Compliance for Each Major Federal Program

Opinion on Each Major Federal Program

We have audited Casey County Board of Education's (District) compliance with the types of compliance requirements described in the U.S. Office of Management and Budget (OMB) Compliance Supplement that could have a direct and material effect on each of Casey County Board of Education's major federal programs for the year ended June 30, 2023. The Casey County Board of Education's major federal programs are identified in the summary of auditor's results section of the accompanying schedule of findings and questioned costs.

In our opinion, Casey County Board of Education complied, in all material respects, with the types of compliance requirements referred to above that could have a direct and material effect on each of its major federal programs for the year ended June 30, 2023.

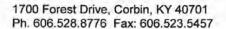
Basis for Opinion on Each Major Federal Program

We conducted our audit of compliance in accordance with auditing standards generally accepted in the United States of America; the standards applicable to financial audits contained in *Government Auditing Standards*, issued by the Comptroller General of the United States; and the audit requirements of Title 2 U.S. Code of Federal Regulations Part 200, Uniform Administrative Requirements, Cost Principles, and Audit Requirements for Federal Awards (Uniform Guidance), and the audit requirements prescribed by the Kentucky State Committee for School District Audits in the Independent Auditor's Contract-State Audit Requirements. Our responsibilities under those standards and the Uniform Guidance are further described in the Auditors Responsibilities for the Audit of Compliance section of our report.

We are required to be independent of the Casey County Board of Education, and to meet our other ethical responsibilities, in accordance with the relevant ethical requirements related to our audit. We believe that the audit evidence we have obtained is sufficient and appropriate to provide a basis for our opinion on compliance for each major federal program. Our audit does not provide a legal determination of the District's compliance with the compliance requirements referred to above.

Responsibilities of Management for Compliance

Management is responsible for compliance with the requirements referred to above and for the design, implementation, and maintenance of effective internal control over compliance with the requirements of laws, statutes, regulations, rules, and provisions of contracts or grant agreements applicable to Casey County Board of Education's federal programs.





Auditor's Responsibilities for the Audit of Compliance

Our objectives are to obtain reasonable assurance about whether material noncompliance with the compliance requirements referred to above occurred, whether due to fraud or error, and express an opinion on the District's compliance based on our audit. Reasonable assurance is a high level of assurance, but is not absolute assurance, and, therefore, is not a guarantee that an audit conducted in accordance with generally accepted auditing standards, Government Auditing Standards, and the Uniform Guidance will always detect material noncompliance when it exists. The risk of not detecting material noncompliance resulting from fraud is higher than for that resulting from error, as fraud may involve collusion, forgery, intentional omissions, misrepresentations, or the override of internal control. Noncompliance with the compliance requirements referred to above is considered material if there is a substantial likelihood that, individually or in the aggregate, it would influence the judgment made by a reasonable user of the report on compliance about the District's compliance with the requirements of each major federal program as a whole.

In performing an audit in accordance with generally accepted auditing standards, Government Auditing Standards, and the Uniform Guidance, we:

- Exercise professional judgment and maintain professional skepticism throughout the audit.
- Identify and assess the risk of material noncompliance, whether due to fraud or error, and design and
 perform audit procedures responsive to those risks. Such procedures include examining, on a test
 basis, evidence regarding the District's compliance with the compliance requirements referred to above
 and performing such other procedures as we considered necessary in the circumstances.
- Obtain an understanding of the District's internal control over compliance relevant to the audit in order
 to design audit procedures that are appropriate in the circumstances and to test and report on internal
 control over compliance in accordance with the Uniform Guidance, but not for the purpose of expressing
 an opinion on the effectiveness of the District's internal control over compliance. Accordingly, no such
 opinion is expressed.

We are required to communicate with those charged with governance regarding, among other matters, the planned scope and timing of the audit and any significant deficiencies and material weaknesses in internal control over compliance that we identified during the audit.

Report on Internal Control over Compliance


A deficiency in internal control over compliance exists when the design or operation of a control over compliance does not allow management or employees, in the normal course of performing their assigned functions, to prevent, or detect and correct, noncompliance with a type of compliance requirement of a federal program on a timely basis. A material weakness in internal control over compliance is a deficiency, or combination of deficiencies, in internal control over compliance, such that there is a reasonable possibility that material noncompliance with a type of compliance requirement of a federal program will not be prevented, or detected and corrected, on a timely basis. A significant deficiency in internal control over compliance is a deficiency, or a combination of deficiencies, in internal control over compliance with a type of compliance requirement of a federal program that is less severe than a material weakness in internal control over compliance, yet important enough to merit attention by those charged with governance.

Our consideration of internal control over compliance was for the limited purpose described in the Auditor's Responsibilities for the Audit of Compliance section above and was not designed to identify all deficiencies in internal control over compliance that might be material weaknesses or significant deficiencies in internal control over compliance. Given these limitations, during our audit we did not identify any deficiencies in internal control over compliance that we consider to be material weaknesses, as defined above. However, material weaknesses or significant deficiencies in internal control over compliance may exist that were not identified.

Our audit was not designed for the purpose of expressing an opinion on the effectiveness of internal control over compliance. Accordingly, no such opinion is expressed.

The purpose of this report on internal control over compliance is solely to describe the scope of our testing of internal control over compliance and the results of that testing based on the requirements of the Uniform Guidance. Accordingly, this report is not suitable for any other purpose.

Cloyd & Associates, PSC London, Kentucky December 20, 2023



CASEY COUNTY SCHOOL DISTRICT
SCHEDULE OF FINDINGS AND QUESTIONED COSTS

Year Ended June 30, 2023

Section I – Summary of Auditor's Results				
Financial Statements				
Type of auditors' report issued		Unmo	dified	
Internal control over financial reporting:				
Material weakness identified		Yes		No
Significant deficiencies identified that are not				
considered to be material weaknesses		Yes		None reported
Noncompliance material to financial		V		Nie
statement noted.		Yes		No
Federal Awards				
Internal control over major programs:				
Material weaknesses identified		Yes		No
Significant deficiencies identified that are not				
considered to be material weaknesses		Yes		None reported
Type of auditors' report issued on compliance for			in i	
major programs		Unm	odified	
Any audit findings disclosed that are required to be reported in accordance with 2 CFR				
200.516(a)?		Yes	,	No
200.310(a):		103	-	110
Identification of major programs: Name of Federal Program or Cluster				
CFDA Number				
Special Education Cluster				
84.027	Special Education Grants t	o States		
84.173	Special Education - Preschool Grants			
84.010	Title I – Grants to Local Educational Agencies			
84.425D	COVID-19 Elementary and Emergency Relief Fund			
Dollar threshold used to distinguish				
between Type A and Type B program	\$750,00	00		
Auditee qualified as low risk		Yes		No

(Continued)

CASEY COUNTY SCHOOL DISTRICT SCHEDULE OF FINDINGS AND QUESTIONED COSTS-CONTINUED Year Ended June 30, 2023

Section II - Financial Statement Findings

None


Section III - Federal Award Findings

None

CASEY COUNTY SCHOOL DISTRICT SCHEDULE OF PRIOR YEAR AUDIT FINDINGS Year Ended June 30, 2023

Status of Prior Year Findings

There were no prior year audit findings.





Cloyd & Associates, PSC

Certified Public Accountants and

> Business Advisors Members of the Board of Education Casey County School District Liberty, Kentucky

In planning and performing our audit of the basic financial statements of Casey County School District for the year ended June 30, 2023, we considered the District's internal control structure to determine our auditing procedures for the purpose of expressing an opinion on the basic financial statements and not to provide assurance on the internal control structure.

During our audit, if we noted any matters we feel need reporting that are opportunities for strengthening internal controls and operating efficiency, they will be included on the following pages. This letter does not affect our report thereon dated December 20, 2023, on the basic financial statements of Casey County School District.

Respectfully,

Cloyd & Associates, PSC London, Kentucky December 20, 2023



2410 Greatstone Point, Lexington, KY 40504

Ph. 859.223.3318 Fax: 859.223.5875

Prior Year Comments - School Activity Funds

None

Current Year Comments

Liberty Elementary School

 Several instances of invoices not being properly cancelled, or signed, by the proper employee after payment of those invoices. Invoices that are paid need to have proper cancellation and signatures on the actual invoice to ensure that invoices are not paid twice and to allow others to be certain an item was paid.

Management Response: Bookkeeper will make sure that the invoice is signed by the person receiving the goods or services. Every invoice will be signed, stamped, and dated.

Walnut Hill Elementary School

- Several instances of deposit slips not being signed by proper staff members. All deposit slips need to be reviewed and signed to ensure all deposit information is consistent to the amount deposited.
 - Management Response: After each deposit, the bookkeeper will review the deposit slip that is returned once a deposit is made to ensure that the amount deposited matches up and sign each slip verifying numbers are all correct.
- Several instances of invoices not being properly cancelled or signed by the proper employee after payment of those invoices. Invoices that are paid need to have proper cancellation and signatures signature on the actual invoice to ensure that invoices are not paid twice and to allow others to be certain an item was paid.
 - Management Response: Bookkeeper will make sure that the invoice is signed by the person receiving the goods or services. Every invoice will be signed, stamped, and dated.

APPENDIX C

Casey County School District Finance Corporation School Building Revenue Bonds, Series of 2024

Continuing Disclosure Agreement

CONTINUING DISCLOSURE UNDERTAKING AGREEMENT

This Continuing Disclosure Undertaking Agreement ("Agreement") made and entered into as of May 2, 2024 by and between the Board of Education of Casey County, Kentucky ("Board"); the Casey County School District Finance Corporation, an agency and instrumentality of the Board ("Corporation") and the Registered and Beneficial Owners of the Bonds hereinafter identified as third-party beneficiaries to this Agreement. For the purposes of this Agreement "Beneficial Owner" means the person or entity treated as the owner of the Bonds for federal income tax purposes and "Registered Owner" means the person or entity named on the registration books of the bond registrar.

WITNESSETH:

WHEREAS, the Corporation has acted as issuing agency for the Board pursuant to the provisions of Section 162.385 of the Kentucky Revised Statutes ("KRS") and the Corporation's Bond Resolution in connection with the authorization, sale and delivery of \$2,720,000 of the Corporation's School Building Revenue Bonds, Series of 2024, dated May 2, 2024 ("Bonds"), which Bonds were offered for sale under the terms and conditions of a Final Official Statement ("FOS") prepared by RSA Advisors, LLC, Lexington, Kentucky ("Municipal Advisor") and approved by the authorized representatives of the Board and the Corporation, and

WHEREAS, the Securities and Exchange Commission ("SEC"), pursuant to the Securities and Exchange Act of 1934, has amended the provisions of SEC Rule 15c2-12 relating to financial disclosures by the issuers of municipal securities under certain circumstances ("Rule"), and

WHEREAS, it is intended by the parties to this Agreement that all terms utilized herein shall have the same meanings as defined by the Rule, and

WHEREAS, the Board is an "obligated person" as defined by the Rule and subject to the provisions of said Rule, and

WHEREAS, failure by the Board and the Corporation to observe the requirements of the Rule will inhibit the subsequent negotiation, transfer and exchange of the Bonds with a resulting diminution in the market value thereof to the detriment of the Registered and Beneficial Owners of said Bonds and the Board;

NOW, THEREFORE, in order to comply with the provisions of the Rule and in consideration of the purchase of the Bonds by the Registered and Beneficial Owners, the parties hereto agree as follows:

1. ANNUAL FINANCIAL INFORMATION

The Board agrees to provide the annual financial information contemplated by Rule 15c2-12(b)(5)(i) relating to the Board for its fiscal years ending June 30 of each year, commencing with the fiscal year ending June 30, 2024, to (a) the Municipal Securities Rulemaking Board ("MSRB"), or any successor thereto for purposes of its Rule, through the continuing disclosure service portal provided by the MSRB's Electronic Municipal Market Access ("EMMA") system as described in 1934 Act Release No. 59062, or any similar system that is acceptable to the Securities and Exchange Commission and (b) the State Information Depository ("SID"), if any (the Commonwealth of Kentucky has not established a SID as of the date of this Agreement) within nine (9) months of the close of each fiscal year.

For the purposes of the Rule "annual financial information" means financial information and operating data provided annually, of the type included in the FOS with respect to the Board in accordance with guidelines established by the National Federation of Municipal Analysts, and shall include annual audited financial statements for the Board in order that the recipients will be provided with ongoing information regarding revenues and operating expenses of the Board and the information provided in the FOS under the headings "OUTSTANDING BONDS", "BOND DEBT SERVICE", "DISTRICT STUDENT POPULATION", "LOCAL

SUPPORT - Local Tax Rates, Property Assessment and Revenue Collections and SEEK Allotment". If audited financial statements are not available when the annual financial information is filed, unaudited financial statements shall be included, to be followed by audited financial statements when available.

The audited financial statements shall be prepared in accordance with Generally Accepted Accounting Principles, Generally Accepted Auditing Standards or in accordance with the appropriate sections of KRS or Kentucky Administrative Regulations.

The parties hereto agree that this Agreement is entered into among them for the benefit of those who become Registered and Beneficial Owners of the Bonds as third party beneficiaries to said Agreement.

2. MATERIAL EVENTS NOTICES

Under the Rule, Section 15c2-12(b)(5)(i)(C), the following sixteen (16) events must be disclosed within ten (10) business days following the occurrence of said event to MSRB via EMMA and the SID, if any:

- 1. Principal/interest payment delinquency;
- 2. Nonpayment related default, if material;
- 3. Unscheduled draw on debt service reserve reflecting financial difficulties;
- 4. Unscheduled draw on credit enhancement reflecting financial difficulties;
- 5. Substitution of credit or liquidity provider, or its failure to perform;
- 6. Adverse tax opinions, the issuance by the IRS of proposed or final determinations of taxability, Notices of Proposed Issue (IRS Form 5701-TEB) or other material notices or determinations with respect to the tax status of the securities, or other material events affecting the tax status of the security;
- 7. Modifications to rights of security holders, if material;
- 8. Bond call, if material and tender offers;
- 9. Defeasance;
- 10. Release, substitution or sale of property securing the repayment of the security, if material;
- 11. Rating change;
- 12. Merger, consolidation, acquisition or sale of all or substantially all assets of an obligated person, other than in the ordinary course of business, and the entry into a definitive agreement to undertake such action or the termination of a definitive agreement relating to such action, other than pursuant to its terms, if material;
- 13. Bankruptcy, insolvency, receivership or similar event of the obligated person;
- 14. Successor, additional or change in trustee, if material;
- 15. Incurrence of a financial obligation of the obligated person, if material, or agreement to covenants, events of default, remedies, priority rights, or other similar terms of a financial obligation of the obligated person, any of which affect security holders, if material, and;

16. Default, event of acceleration, termination event, modification of terms, or other similar events under the terms of a financial obligation of the obligated person, any of which reflect financial difficulties.

For purposes of this Agreement the term "financial obligation" means:

- (A) Debt obligation;
- (B) Derivative instrument entered into in connection with, or pledged as security or a source of payment for, an existing or planned debt obligation; or
- (C) Guarantee of paragraph (A) or (B) above.

Notice of said material events shall be given to the entities identified in this Section by the Board on a timely basis (within ten (10) business days of the occurrence). Notwithstanding the foregoing, the provisions of the documents under which the Bonds are authorized and issued do not provide for a debt service reserve, credit enhancements or credit or liquidity providers.

In accordance with Rule Section 15c2-12(b)(5)(i)(D), the Board agrees that in the event of a failure to provide the Annual Financial Information required under Section 1 of this Agreement, it will notify MSRB via EMMA of such failure in a timely manner.

The Finance Officer of the Board shall be the responsible person for filing the annual financial information and/or notices of the events set forth above within the time prescribed in this Agreement. The Board shall cause the Finance Officer to institute an internal tickler system as a reminder of the obligations set forth herein. By December 1 of each fiscal year and each 30 days thereafter the Finance Officer will contact the auditor for the Board to determine when the audited financial statements will be finalized. The Finance Officer will impress upon the auditor the necessity of having such audited financial report on or before September 15. Within 5 days of receipt of such audited financial report the finance officer will cause the annual financial information to be filed as required by this Agreement.

3. SPECIAL REQUESTS FOR INFORMATION

Upon the request of any Registered or Beneficial Owner of the Bonds or the original purchaser of the Bonds or any subsequent broker-dealer buying or selling said Bonds on the secondary market ("Underwriters"), the Board shall cause financial information or operating data regarding the conduct of the affairs of the Board to be made available on a timely basis following such request.

4. DISCLAIMER OF LIABILITY

The Board and the Corporation hereby disclaim any liability for monetary damages for any breach of the commitments set forth in this Agreement and remedies for any breach of the Board's continuing disclosure undertaking shall be limited to an action for specific performance or mandamus in a court of competent jurisdiction in Kentucky following notice and an opportunity to cure such a breach.

5. FINAL OFFICIAL STATEMENT

That the Final Official Statement prepared by the Municipal Advisor and approved by the authorized representatives of the Board and the Corporation is hereby incorporated in this Agreement as fully as if copied herein and the "annual financial information" required under Section 1 hereof shall in summary form update the specific information set forth in said FOS.

6. DURATION OF THE AGREEMENT

This Agreement shall be in effect so long as any of the Bonds remain outstanding and unpaid; provided, however, that the right is reserved in the Board to delegate its responsibilities under the Agreement to a competent agent or trustee, or to adjust the format of the presentation of annual financial information so long as the intent and purpose of the Rule to present adequate and accurate financial information regarding the Board is served.

7. AMENDMENT; WAIVER

Notwithstanding any other provision of this Agreement, the Board may amend this Agreement, and any provision of this Agreement may be waived, provided that the following conditions are satisfied:

- (a) If the amendment or waiver relates to the provisions of Section 1, it may only be made in connection with a change in circumstances that arises from a change in legal requirements, change in law, or change in the identity, nature or status of an obligated person with respect to the Bonds, or the type of business conducted;
- (b) The undertaking, as amended or taking into account such waiver, would, in the opinion of nationally recognized bond counsel, have complied with the requirements of the Rule at the time of the original issuance of the Bonds, after taking into account any amendments or interpretations of the Rule, as well as any change in circumstances; and
- (c) The amendment or waiver either (i) is approved by the holders of the Bonds in the same manner as provided in the Bond Resolution for amendments to the Bond Resolution with the consent of holders, or (ii) does not, in the opinion of nationally recognized bond counsel, materially impair the interests of the Registered Owners or Beneficial Owners of the Bonds.

In the event of any amendment or waiver of a provision of this Agreement, the Board shall describe such amendment or waiver in the next Annual Report, and shall include, as applicable, a narrative explanation of the reason for the amendment or waiver and its impact on the type (or in the case of a change of accounting principles, on the presentation) of financial information or operating data being presented by the Board. In addition, if the amendment relates to the accounting principles to be followed in preparing financial statements, (i) notice of such change shall be given in the same manner as for a material event under Section 15c2-12(b)(5)(i)(C) of the Rule, and (ii) the Annual Report for the year in which the change is made should present a comparison (in narrative form and also, if feasible, in quantitative form) between the financial statements as prepared on the basis of the new accounting principles and those prepared on the basis of the former accounting principles.

8. DEFAULT

In the event of a failure of the Board to comply with any provision of this Agreement, the Corporation may and, at the request of any Underwriter or any Registered Owner or Beneficial Owner of Bonds, shall take such actions as may be necessary and appropriate, including seeking mandamus or specific performance by court order, to cause the Board to comply with its obligations under this Agreement. A default under this Agreement shall not be deemed an event of default under the Bond Resolution, and the sole remedy under this Agreement in the event of any failure of the Board to comply with this Agreement shall be an action to compel performance.

In witness whereof the parties hereto have executed this Agreement as of the date first above written.

	BOARD OF EDUCATION OF CASEY COUNTY, KENTUCKY		
	Chairperson		
Attest:			
Secretary			
	CASEY COUNTY SCHOOL DISTRICT FINANCE CORPORATION		
Attest:			
	President		
Secretary			

APPENDIX D

Casey County School District Finance Corporation School Building Revenue Bonds, Series of 2024

Official Terms and Conditions of Bond Sale

OFFICIAL TERMS AND CONDITIONS OF BOND SALE

\$2,720,000*

Casey County School District Finance Corporation School Building Revenue Bonds, Series of 2024 Dated May 2, 2024

SALE: April 11, 2024 AT 11:00 A.M., E.D.S.T.

As published on PARITY®, a nationally recognized electronic bidding system, the Casey County School District Finance Corporation ("Corporation") will until April 11, 2024, at the hour of 11:00 A.M., E.D.S.T., in the office of the Executive Director of the Kentucky School Facilities Construction Commission, 700 Louisville Rd, Carriage House, Frankfort, KY 40601, receive competitive bids for the revenue bonds herein described. To be considered, bids must be submitted on an Official Bid Form and must be delivered to the Corporation at the address indicated on the date of sale no later than the hour indicated. Bids may be submitted manually or by facsimile or electronically via PARITY. Bids will be considered by the Corporation and may be accepted without further action by the Corporation's Board of Directors.

Subject to a Permitted Adjustment* increasing or decreasing the issue by up to \$270,000.

CASEY COUNTY SCHOOL DISTRICT FINANCE CORPORATION

The Corporation has been formed in accordance with the provisions of Sections 162.120 through 162.300 and Section 162.385 of the Kentucky Revised Statutes ("KRS"), and KRS Chapter 273 and KRS 58.180, as a non profit, non stock corporation for the purpose of financing necessary school building facilities for and on behalf of the Board of Education of Casey County, Kentucky (the "Board"). Under the provisions of existing Kentucky law, the Corporation is permitted to act as an agency and instrumentality of the Board for financing purposes and the legality of the financing plan to be implemented by the Bonds herein referred to has been upheld by the Kentucky Court of Appeals (Supreme Court) in the case of White v. City of Middlesboro, Ky. 414 S.W.2d 569.

STATUTORY AUTHORITY, PURPOSE OF ISSUE AND SECURITY

These Bonds are authorized pursuant to KRS 162.120 through 162.300, 162.385, and KRS 58.180 and are issued in accordance with a Resolution of the Corporation's Board of Directors. Said Bonds are revenue bonds and constitute a limited indebtedness of the Corporation payable from rental revenues derived by the Corporation from the Board under the Lease identified below. Said Bonds are being issued to finance Casey County High School athletic improvements (the "Project") and are secured by a statutory mortgage lien upon and a pledge of the revenues from the rental of the school building Project property to the Board under the Lease on a year to year basis; the first rental period ending June 30, 2024.

Should the Board default in its obligations under the Lease or fail to renew the Lease, the Registered Owners of Bonds have the right to have a receiver appointed to administer the school building Project but foreclosure and sale are not available as remedies.

The rental of the school building Project property from the Corporation to the Board is to be effected under a certain Lease Agreement by and between the Corporation and the Board (the "Lease"), whereunder the school building Project property is leased to the Board for the initial period ending June 30, 2024, with an option in the Board to renew the Lease each year at rentals sufficient to provide for the principal and interest requirements on the Bonds as they become due, plus the costs of insurance, maintenance, depreciation, and bond issuance and administration expenses; the Board being legally obligated only for the initial rental period and for one year at a time thereafter each time the Lease is renewed.

Under the terms of the Lease, and any renewal thereof, the Board has agreed so long as the Bonds remain outstanding, and in conformance with the intent and purpose of KRS 160.160(5), in the event of a failure by the Board to pay the rentals due under the Lease, and unless sufficient funds have been transmitted to the Paying Agent, or will be so transmitted, for paying said rentals when due, the Board has granted under the terms of the Lease to the Corporation the right to notify and request the Kentucky Department of Education to withhold from the Board a sufficient portion of any undisbursed funds then held, set aside, or allocated to the Board and to request said Department or Commissioner of Education to transfer the required amount thereof to the Paying Agent for the payment of such rentals.

ADDITIONAL PARITY BONDS

The Corporation has reserved the right and privilege of issuing additional bonds from time to time payable from the income and revenues of said lands and school building Project property and secured by a statutory mortgage lien and pledge of revenues, but only if and to the extent the issuance of such additional parity bonds are in accordance with the plans and specifications which have been approved by the Board, Commissioner of Education, and filed in the office of the Secretary of the Corporation and a Lease shall be entered into whereunder the annual rental payments during the life of such additional bonds shall be increased by the amount of the annual principal and interest requirements of such additional bonds.

BOND MATURITIES, PRIOR REDEMPTION PROVISIONS AND PAYING AGENT

All such Bonds shall be in denominations in multiples of \$5,000 within the same maturity, bear interest from May 2, 2024, payable on November 1, 2024, and semi annually thereafter and shall mature as to principal on May 1 in each of the years as follows:

<u>Year</u>	Amount*	<u>Year</u>	Amount*
2025	\$ 90,000	2035	\$115,000
2026	90,000	2036	115,000
2027	90,000	2037	115,000
2028	95,000	2038	130,000
2029	95,000	2039	140,000
2030	95,000	2040	145,000
2031	115,000	2041	200,000
2032	115,000	2042	210,000
2033	115,000	2043	215,000
2034	115,000	2044	320,000

*Subject to a Permitted Adjustment of the amount of Bonds awarded of up to \$270,000 which may be applied in any or all maturities.

The Bonds maturing on or after May 1, 2033 are subject to redemption at the option of the Corporation prior to their stated maturity on any date falling on or after May 1, 2032, in any order of maturities (less than all of a single maturity to be selected by lot), in whole or in part, upon notice of such prior redemption being given by the Paying Agent in accordance with DTC requirements not less than thirty (30) days prior to the date of redemption, upon terms of the face amount, plus accrued interest, but without redemption premium.

Notwithstanding the foregoing, the Corporation reserves the right, upon thirty (30) days notice, to call the Bonds in whole or in part on any date at par for redemption upon the total destruction by fire, lightning, windstorm or other hazard of any building constituting the Project and apply casualty insurance proceeds to such purpose.

The Bonds are to be issued in fully registered form (both principal and interest). U.S. Bank Trust Company, National Association, Louisville, Kentucky, has been designated as the Bond Registrar and Paying Agent, shall remit interest on each semiannual due date to Cede & Co. Principal and interest will be payable through the Book-Entry-Only-System administered by The Depository Trust Company: Please see

"BOOK-ENTRY-ONLY-SYSTEM" below. Interest on the Bonds will be paid at rates to be established upon the basis of competitive bidding as hereinafter set forth, such interest to be payable on November 1 and May 1 of each year, beginning November 1, 2024 (Record Date is the 15th day of month preceding interest due date).

BIDDING CONDITIONS AND RESTRICTIONS

- (A) Bids must be made on Official Bid Form, contained in Information for Bidders available from the undersigned or RSA Advisors, LLC, Lexington, Kentucky, by visiting www.rsamuni.com submitted manually, by facsimile or electronically via PARITY®.
- (B) Electronic bids for the Bonds must be submitted through PARITY® and no other provider of electronic bidding services will be accepted. Subscription to the PARITY® Competitive Bidding System is required in order to submit an electronic bid. The Corporation will neither confirm any subscription nor be responsible for the failure of any prospective bidders to subscribe. For the purposes of the bidding process, the time as maintained by PARITY® shall constitute the official time with respect to all bids whether in electronic or written form. To the extent any instructions or directions set forth in PARITY® conflict with the terms of the Official Terms and Conditions of Bond Sale, this Official Terms and Conditions of Sale of Bonds shall prevail. Electronic bids made through the facilities of PARITY® shall be deemed an offer to purchase in response to the Notice of Bond Sale and shall be binding upon the bidders as if made by signed, sealed written bids delivered to the Corporation. The Corporation shall not be responsible for any malfunction or mistake made by or as a result of the use of the electronic bidding facilities provided and maintained by PARITY®. The use of PARITY® facilities are at the sole risk of the prospective bidders. For further information regarding PARITY®, potential bidders may contact PARITY®, telephone (212) 404-8102. Notwithstanding the foregoing, non-electronic bids may be submitted via facsimile or by hand delivery utilizing the Official Bid Form.
- (C) The minimum bid shall be not less than \$2,665,600 (98% of par) plus accrued interest. Interest rates shall be in multiples of 1/8 or 1/20 of 1% or both. Only one interest rate shall be permitted per Bond, and all Bonds of the same maturity shall bear the same rate. Interest rates must be on an ascending scale, in that the interest rate stipulated in any year may not be less than that stipulated for any preceding maturity. There is no limit on the number of different interest rates.
- (D) The maximum permissible net interest cost for the Bonds shall not exceed "The Bond Buyer's" Index of 20 Municipal Bonds as established on the Thursday immediately preceding the sale of said Bonds plus 1.50%.
- (E) The determination of the best purchase bid for said Bonds shall be made on the basis of all bids submitted for exactly \$2,720,000 principal amount of Bonds offered for sale under the terms and conditions herein specified, but the Corporation may adjust the principal amount of Bonds upward or downward by \$270,000 (the "Permitted Adjustment") which may be awarded to such best bidder may be a minimum of \$2,450,000 or a maximum of \$2,990,000. In the event of such Permitted Adjustment, no rebidding or recalculation of a submitted bid will be required or permitted and the Underwriter's Discount on the Bonds as submitted by the successful bidder shall be held constant. The Underwriter's Discount shall be defined as the difference between the purchase price of the Bonds submitted by the bidder and the price at which the Bonds will be issued to the public, calculated from information provided by the bidder, divided by the par amount of the Bonds bid. The price of which such adjusted principal amount of Bonds will be sold will be the same price per \$5,000 of Bonds as the price per \$5,000 for the \$2,720,000 of Bonds bid.
- (F) If three (3) or more bids for the Bonds are received as a result of this competitive sale, the successful purchaser will be required to certify on or before the issue date the reasonably expected initial offering price to the public for each Maturity of the Bonds which prices are the prices for each Maturity of the Bonds used by the successful purchaser in formulating its bid to purchase the Bonds.

If less than three (3) bids for the Bonds are received as a result of this competitive sale, the successful purchaser, by submitting a bid pursuant to a published Notice of Sale, has agreed in writing that they will certify on or before the issue date (and provide reasonable supporting documentation for such Certification, such as a

copy of the Pricing wire or equivalent communication) for each Maturity of the Bonds (i) the first price at which at least 10% of each Maturity of the Bonds was sold to the Public, or (ii) that they will neither offer nor sell any of the Bonds of each Maturity to any person at a price that is higher than the Initial Offering Price for such maturity during the Holding Period for such Maturity.

Bids will not be subject to cancellation or withdrawal by the bidder in the event that three bids are not received and the Issuer determines to apply the hold-the-offering-price rule.

For purposes of the above the following terms are defined as follows:

- (a) *Holding Period* means, with respect to a Maturity, the period starting on the Sale Date and ending on the earlier of (i) the close of the fifth business day after the Sale Date, or (ii) the date on which the successful purchaser has sold at least 10% of such Maturity to the Public at prices that are no higher than the Initial Offering Price for such Maturity.
- (b) *Maturity* means Bonds with the same credit and payment terms. Bonds with different maturity dates, or Bonds with the same maturity date but different stated interest rates, are treated as separate maturities.
- (c) *Public* means any person (including an individual, trust, estate, partnership, association, company, or corporation) other than an Underwriter or a related party to an Underwriter. The term "related party" for purposes of this certificate generally means any two or more persons who have greater than 50% common ownership, directly or indirectly.
- (d) *Sale Date* means the first day on which there is a binding contract in writing for the sale of a Maturity of the Bonds. The Sale Date of the Bonds is April 11, 2024.
- (e) *Underwriter* means (i) any person that agrees pursuant to a written contract with the Issuer (or with the lead underwriter to form an underwriting syndicate) to participate in the initial sale of the Bonds to the Public, and (ii) any person that agrees pursuant to a written contract directly or indirectly with a person described in clause (i) of this paragraph to participate in the initial sale of the Bonds to the Public (including a member of a selling group or a party to a retail distribution agreement participating in the initial sale of the Bonds to the Public).
- (G) The successful bidder may elect to notify the Municipal Advisor within twenty-four (24) hours of the award of the Bonds that certain serial maturities as awarded may be combined with immediately succeeding serial maturities as one or more Term Bonds; provided, however, (a) bids must be submitted to permit only a single interest rate for each term bond specified, and (b) Term Bonds will be subject to mandatory redemption by lot on May 1 in accordance with the maturity schedule setting the actual size of the issue.
- (H) CUSIP identification numbers will be printed on the Bonds at the expense of the Corporation. The purchaser shall pay the CUSIP Service Bureau Charge. Improper imprintation or the failure to imprint CUSIP numbers shall not constitute cause for a failure or refusal by the purchaser to accept delivery of and pay for said Bonds in accordance with the terms of any accepted proposal for the purchase of said Bonds.
- (I) The Corporation will provide to the successful purchaser a Final Official Statement in accordance with SEC Rule 15c2-12. A Final Official Statement will be provided in Electronic Form to the successful bidder, in sufficient time to meet the delivery requirements of the successful bidder under SEC and Municipal Securities Rulemaking Board Delivery Requirements. The successful bidder will be required to pay for the printing of Final Official Statements.
- (J) Bids need not be accompanied by a certified or bank cashier's good faith check, BUT the successful bidder will be required to wire transfer an amount equal to 2% of the amount of the principal amount of Bonds awarded to the order of the Corporation by the close of business on the day following the award. Said good faith amount which will be forfeited as liquidated damages in the event of a failure of the successful bidder to take delivery of

such Bonds when ready. The good faith amount (without interest) will be applied to the purchase price upon delivery of the Bonds. The successful bidder shall not be required to take up and pay for said Bonds unless delivery is made within 45 days from the date the bid is accepted.

- (K) Delivery will be made utilizing the DTC Book-Entry-Only-System.
- (L) The Corporation reserves the right to reject any and all bids or to waive any informality in any bid. The Bonds are offered for sale subject to the principal and interest not being subject to Federal or Kentucky income taxation or Kentucky ad valorem taxation on the date of their delivery to the successful bidder, in accordance with the Final Approving Legal Opinion of Steptoe & Johnson PLLC, Bond Counsel, Louisville, Kentucky, which Opinion will be qualified in accordance with the section hereof on TAX EXEMPTION.
- (M) The Corporation and the Board agree to cooperate with the successful bidder in the event said purchaser desires to purchase municipal bond insurance regarding the Bonds; provided, however, that any and all expenses incurred in obtaining said insurance shall be solely the obligation of the successful bidder should the successful bidder so elect to purchase such insurance.

STATE SUPPORT OF EDUCATION

The 1990 Regular Session of the General Assembly of the Commonwealth enacted a comprehensive legislative package known as the Kentucky Education Reform Act ("KERA") designed to comply with the mandate of the Kentucky Supreme Court that the General Assembly provide for as efficient and equitable system of schools throughout the State.

KERA became fully effective on July 13, 1990. Elementary and Secondary Education in the Commonwealth is supervised by the Commissioner of Education as the Chief Executive Officer of the State Department of Education ("DOE"), an appointee of the reconstituted State Board for Elementary and Secondary Education (the "State Board"). Some salient features of KERA are as follows:

KRS 157.330 establishes the fund to Support Education Excellence in Kentucky ("SEEK") funded from biennial appropriations from the General Assembly for distribution to school districts. The base funding guaranteed to each school district by SEEK for operating and capital expenditures is determined in each fiscal year by dividing the total annual SEEK appropriation by the state-wide total of pupils in average daily attendance ("ADA") in the preceding fiscal year; the ADA for each district is subject to adjustment to reflect the number of at risk students (approved for free lunch programs under state and federal guidelines), number and types of exceptional children, and transportation costs.

KRS 157.420 establishes a formula which results in the allocation of funds for capital expenditures in school districts at \$100 per ADA pupil which is included in the SEEK allotment (\$4,000) for the current biennium which is required to be segregated into a Capital Outlay Allotment Fund which may be used only for (1) direct payment of construction costs; (2) debt service on voted and funding bonds; (3) lease rental payments in support of bond issues; (4) reduction of deficits resulting from over expenditures for emergency capital construction; and (5) a reserve for each of the categories enumerated in 1 through 4 above.

KRS 160.470(12)(a) requires that effective for fiscal years beginning July 1, 1990 each school district shall levy a minimum equivalent tax rate of \$.30 for general school purposes. The equivalent tax rate is defined as the rate which results when the income collected during the prior year from all taxes levied by the district (including utilities gross receipts license and special voted) for school purposes is divided by the total assessed value of property, plus the assessment for motor vehicles certified by the Revenue Cabinet of the Commonwealth. Any school district board of education which fails to comply with the minimum equivalent tax rate levy shall be subject to removal from office.

KRS 160.470(12)(2) provides that for fiscal years beginning July 1, 1990 each school district may levy an equivalent tax rate which will produce up to 15% of those revenues guaranteed by the SEEK program. Any increase beyond the 4% annual limitation imposed by KRS 132.017 is not subject to the recall provisions of that Section. Revenue generated by the 15% levy is to be equalized at 150% of the state-wide average per pupil equalized assessment.

KRS 157.440(2) permits school districts to levy up to 30% of the revenue guaranteed by the SEEK program, plus the revenue produced by the 15% levy, but said additional tax will not be equalized with state funds and will be subject to recall by a simple majority of those voting on the question.

KRS 157.620(1) also provides that in order to be eligible for participation from the Kentucky School Facilities Construction Commission for debt service on bond issues the district must levy a tax which will produce revenues equivalent to \$.05 per \$100 of the total assessed value of all property in the district (including tangible and intangible property and motor vehicles) in addition to the minimum \$.30 levy required by KRS 160.470(12). A district having a special voted tax which is equal to or higher than the required \$.05 tax, must commit and segregate for capital purposes at least an amount equal to the required \$.05 tax. Those districts which levy the additional \$.05 tax are also eligible for participation in the Kentucky Facilities Support ("KFS") program for which funds are appropriated separately from SEEK funds and are distributed to districts in accordance with a formula taking into account outstanding debt and funds available for payment from both local and state sources under KRS 157.440(1)(b).

KRS 160.460 provides that as of July 1, 1994 all real property located in the Commonwealth subject to local taxation shall be assessed at \$57,158 to be applied to fair cash value.

BIENNIAL BUDGET FOR PERIOD ENDING JUNE 30, 2024

The Kentucky General Assembly is required by the Kentucky Constitution to adopt measures providing for the state's revenues and appropriations for each fiscal year. The Governor is required by law to submit a biennial State Budget (the "State Budget") to the General Assembly during the legislative session held in each even numbered year. State Budgets have generally been adopted by the General Assembly during those legislative sessions, which end in mid-April, to be effective upon the Governor's signature for appropriations commencing for a two-year period beginning the following July 1.

In the absence of a legislatively enacted budget, the Supreme Court has ruled the Governor has no authority to spend money from the state treasury except where there is a statutory, constitutional or federal mandate and the Commonwealth may be prevented from expending funds for certain state governmental functions, including the ability to pay principal of, premium, if any, and interest, when due, on obligations that are subject to appropriation.

The General Assembly adopted a budget for the biennial period ending June 30, 2024 which was approved and signed by the Governor. Such budget became effective beginning July 1, 2022. The Office of the State Budget Director makes available on its website monthly updates to the General Fund receipts and other Funds of the commonwealth. When published, the updates can be found at www.osbd.ky.gov.

POTENTIAL LEGISLATION

No assurance can be given that any future legislation, including amendments to the Code, if enacted into law, or changes in interpretation of the Code, will not cause interest on the Bonds to be subject, directly or indirectly, to federal income taxation, or otherwise prevent owners of the Bonds from realizing the full current benefit of the tax exemption of such interest. In addition, current and future legislative proposals, if enacted into law, may cause interest on state or local government bonds (whether issued before, on the date of, or after enactment of such legislation) to be subject, directly or indirectly, to federal income taxation by, for example, changing the current exclusion or deduction rules to limit the amount of interest on such bonds that may currently be treated as tax exempt by certain individuals. For example, on August 16, 2022, President Biden signed the Inflation Reduction Act of 2022 (the "Inflation Reduction Act"). The Inflation Reduction Act imposes a minimum tax of 15 percent

of the adjusted financial statement income of certain corporations whose income exceeds stated thresholds for tax years beginning after December 31, 2022. Under the Inflation Reduction Act, interest on debt obligations otherwise exempt from federal income tax would be included in the calculation of adjusted financial statement income for corporations subject to the minimum tax. Prospective purchasers of the Bonds should consult their own tax advisers regarding any pending or proposed federal tax legislation.

Further, no assurance can be given that the introduction or enactment of any such future legislation, or any action of the IRS, including but not limited to regulation, ruling, or selection of the Bonds for audit examination, or the course or result of any IRS examination of the Bonds or obligations which present similar tax issues, will not affect the market price for the Bonds.

CONTINUING DISCLOSURE

As a result of the Board and issuing agencies acting on behalf of the Board offering for public sale municipal securities in excess of \$1,000,000, the Corporation and the Board will enter into a written agreement for the benefit of all parties who may become Registered or Beneficial Owners of the Bonds whereunder said Corporation and Board will agree to comply with the provisions of the Municipal Securities Disclosure Rules set forth in Securities and Exchange Commission Rule 15c2-12 (the "Rule") by filing annual financial statements and material events notices with the Electronic Municipal Market Access ("EMMA") System maintained by the Municipal Securities Rule Making Board.

Financial information regarding the Board may be obtained from Superintendent, Casey County Board of Education, 1922 N. U.S. 127, Liberty, Kentucky 42539 (606.787.6941).

TAX EXEMPTION; BANK QUALIFIED

Bond Counsel advises as follows with respect to the Bonds:

- (A) The Bonds and the interest thereon are exempt from income and ad valorem taxation by the Commonwealth of Kentucky and all of its political subdivisions.
- (B) The interest income from the Bonds is excludable from the gross income of the recipient thereof for Federal income tax purposes under existing law and interest on the Bonds will not be a specific item of tax preference for purposes of computing the Federal alternative minimum tax, however, with respect to certain corporations, interest on the Bonds is taken into account in determining the annual adjusted financial statement income for the purpose of computing the alternative minimum tax imposed on corporations for tax years beginning after December 31, 2022.
- (C) As a result of certifications by the Board and the Corporation, indicating the issuance of less than \$10,000,000 of tax-exempt obligations during the calendar year ending December 31, 2024, the Bonds may be treated by financial institutions as "qualified tax-exempt obligations" under Section 265(b)(3) of the Code.

BOOK-ENTRY-ONLY-SYSTEM

The Bonds shall utilize the Book-Entry-Only-System administered by The Depository Trust Company ("DTC").

DTC will act as securities depository for the Bonds. The Bonds initially will be issued as fully-registered securities registered in the name of Cede & Co. (DTC's partnership nominee). One fully-registered Bond Certificate will be issued, in the aggregate principal amount of the Bonds, and will be deposited with DTC.

DTC is a limited-purpose trust company organized under the New York Banking Law, a "banking organization" within the meaning of the New York Banking Law, a member of the Federal Reserve System, a "clearing corporation" within the meaning of the New York Uniform Commercial Code, and a "clearing agency"

registered pursuant to the provisions of Section 17A of the Securities Exchange Act of 1934. DTC holds securities that its participants ("Participants") deposit with DTC. DTC also facilitates the settlement among Participants of securities transactions, such as transfers and pledges, in deposited securities through electronic computerized book-entry changes in Participants' accounts, thereby eliminating the need for physical movement of securities certificates. "Direct Participants" include securities brokers and dealers, banks, trust companies, clearing corporations, and certain other organizations. DTC is owned by a number of its Direct Participants and by the New York Stock Exchange, Inc., the American Stock Exchange, Inc., and the National Association of Securities Dealers, Inc. Access to the DTC system is also available to others such as securities brokers and dealers, banks, and trust companies that clear through or maintain a custodial relationship with a Direct Participant, either directly or indirectly ("Indirect Participants"). The Rules applicable to DTC and its participants are on file with the Securities and Exchange Commission.

Purchases of Bonds under the DTC system must be made by or through Direct Participants, which will receive a credit for the Bonds on DTC's records. The ownership interest of each actual purchaser of each Bond ("Beneficial Owner") is in turn to be recorded on the Direct and Indirect Participant's records. Beneficial Owners will not receive written confirmation from DTC of their purchase, but Beneficial Owners are expected to receive written confirmations providing details of the transaction, as well as periodic statements of their holdings, from the Direct or Indirect Participant through which the beneficial Owner entered into the transaction. Transfers of ownership interests in the Bonds ("Beneficial Ownership Interest") are to be accomplished by entries made on the books of Participants acting on behalf of Beneficial Owners. Beneficial Owners will not receive certificates representing their Beneficial Ownership interests in Bonds, except in the event that use of the book-entry system for the Securities is discontinued. Transfers of ownership interest in the Securities are to be accomplished by entries made on the books of Participants acting on behalf of Beneficial Owners. Beneficial Owners will not receive certificates representing their ownership interests in Securities, except in the event that use of the book-entry system for the Securities is discontinued.

To facilitate subsequent transfers, all Bonds deposited by Participants with DTC are registered in the name of DTC's partnership nominee, Cede & Co. The deposit of Bonds with DTC and their registration in the name of Cede & Co., effect no change in beneficial ownership. DTC has no knowledge of the actual Beneficial Owners of the Bonds; DTC's records reflect only the identity of the Direct Participants to whose accounts such Bonds are credited, which may or may not be the Beneficial Owners. The Participants will remain responsible for keeping account of their holdings on behalf of their customers.

Conveyance of notices and other communications by DTC to Direct Participants, by Direct Participants to Indirect Participants, and by Direct Participants and Indirect Participants to Beneficial Owners, will be governed by arrangements among them, subject to any statutory or regulatory requirements as may be in effect from time to time.

Redemption notices shall be sent to Cede & Co. If less than all of the Bonds are being redeemed, DTC's practice is to determine by lot the amount of the interest of each Direct Participant in the Bonds to be redeemed.

Neither DTC nor Cede & Co. will consent or vote with respect to Bonds. Under its usual procedures, DTC mails an Omnibus Proxy to the Issuer as soon as possible after the record date. The Omnibus Proxy assigns Cede & Co.'s consenting or voting rights to those Direct Participants to whose accounts the Bonds are credited on the record date (identified in a listing attached to the Omnibus Proxy).

Principal and interest payments of the Bonds will be made to DTC. DTC's practice is to credit Direct Participants' account on payable date in accordance with their respective holdings shown on DTC's records unless DTC has reason to believe that it will not receive payment on payable date. Payments by Participants to Beneficial Owners will be governed by standing instructions and customary practices, as is the case with securities held for the accounts of customers in bearer form or registered in "street name", and will be the responsibility of such

Participant and not of DTC, the Issuer, or the Trustee, subject to any statutory or regulatory requirements as may be in effect from time to time. Payment of principal and interest to DTC is the responsibility of the Issuer or the Trustee, disbursements of such payments to Direct Participants shall be the responsibility of DTC, and disbursements of such payment to the Beneficial Owners shall be the responsibility of Direct and Indirect Participants.

A Beneficial Owner shall give notice to elect to have its Beneficial Ownership Interests purchased or tendered, through its Participant, to the Trustee, and shall effect delivery of such Beneficial Ownership Interests by causing the Direct Participant to transfer the Participant's interest in the Beneficial Ownership Interests, on DTC's records, to the purchaser or the Trustee, as appropriate. The requirements for physical delivery of Bonds in connection with a demand for purchase or a mandatory purchase will be deemed satisfied when the ownership rights in the Bonds are transferred by Direct Participants on DTC's records.

DTC may discontinue providing its services as securities depository with respect to the Bonds at any time by giving reasonable notice to the Issuer or the Bond Registrar. Under such circumstances, in the event that a successor securities depository is not obtained, Bond certificates are required to be printed and delivered by the Bond Registrar.

NEITHER THE ISSUER, THE BOARD NOR THE BOND REGISTRAR/PAYING AGENT WILL HAVE ANY RESPONSIBILITY OR OBLIGATION TO ANY DIRECT PARTICIPANT, INDIRECT PARTICIPANT OR ANY BENEFICIAL OWNER OR ANY OTHER PERSON NOT SHOWN ON THE REGISTRATION BOOKS OF THE BOND REGISTRAR/PAYING AGENT AS BEING AN OWNER WITH RESPECT TO: (1) THE BONDS; (2) THE ACCURACY OF ANY RECORDS MAINTAINED BY DTC OR ANY DIRECT PARTICIPANT OR INDIRECT PARTICIPANT; (3) THE PAYMENT BY DTC OR ANY DIRECT PARTICIPANT OR INDIRECT PARTICIPANT OF ANY AMOUNT DUE TO ANY BENEFICIAL OWNER IN RESPECT OF THE PURCHASE PRICE OF TENDERED BONDS OR THE PRINCIPAL OR REDEMPTION PRICE OF OR INTEREST ON THE BONDS; (4) THE DELIVERY BY ANY DIRECT PARTICIPANT OR INDIRECT PARTICIPANT OF ANY NOTICE TO ANY BENEFICIAL OWNER WHICH IS REQUIRED OR PERMITTED UNDER THE TERMS OF THE BOND RESOLUTION TO BE GIVEN TO HOLDERS; (5) THE SELECTION OF THE BENEFICIAL OWNERS TO RECEIVE PAYMENT IN THE EVENT OF ANY PARTIAL REDEMPTION OF THE BONDS; OR (6) ANY CONSENT GIVEN OR OTHER ACTION TAKEN BY DTC AS HOLDER.

CASEY COUNTY SCHOOL DISTRICT FINANCE CORPORATION

by /s/Barry Lee Secretary

APPENDIX E

Casey County School District Finance Corporation School Building Revenue Bonds, Series of 2024

Official Bid Form

OFFICIAL BID FORM (Bond Purchase Agreement)

The Casey County School District Finance Corporation ("Corporation" or "Issuer"), will until 11:00 A.M., E.D.S.T., on April 11, 2024, receive in the office of the Executive Director of the Kentucky School Facilities Construction Commission, 700 Louisville Rd, Carriage House, Frankfort, KY 40601, (telephone 502-564-5582; fax 888-979-6152) competitive bids for its \$2,720,000 School Building Revenue Bonds, Series of 2024, dated May 2, 2024; maturing May 1, 2025 through 2044 ("Bonds").

We hereby bid for said \$2,720,000* principal amount of Bonds, the total sum of \$ (not less than \$2,665,600) plus accrued interest from May 2, 2024 payable November 1, 2024 and semiannually thereafter at the following annual rates, (rates on ascending scale in multiples of 1/8 or 1/20 of 1%; number of interest rates unlimited) and maturing as to principal on May 1 in the years as follows:

Year	Amount*	Rate	Year	Amount*	<u>Rate</u>
2025	\$ 90,000 90,000		2035 2036	\$115,000 115,000	
2027	90,000		2036 2037 2038	115,000	
2025 2026 2027 2028 2029 2030 2031 2032	95,000 95,000		2038 2039 2040	130,000 140,000	
2030 2031	95,000 115,000		2041	145,000 200,000	
2032 2033	115,000 115,000		2042 2043	210,000 215,000	
2034	115,000		2044	320,000	

^{*} Subject to Permitted Adjustment

We understand this bid may be accepted for as much as \$2,450,000 of Bonds or as little as \$2,990,000 of Bonds, at the same price per \$5,000 Bond, with the variation in such amount occurring in any maturity or all maturities, which will be determined at the time of acceptance of the best bid.

We further understand that by submitting a bid we agree as follows:

If three (3) or more bids for the Bonds are received as a result of this competitive sale, the successful purchaser will be required to certify on or before the issue date the reasonably expected initial offering price to the public for each Maturity of the Bonds which prices are the prices for each Maturity of the Bonds used by the successful purchaser in formulating its bid to purchase the Bonds.

If less than three (3) bids for the Bonds are received as a result of this competitive sale, the successful purchaser, by submitting a bid pursuant to a published Notice of Sale, has agreed in writing that they will certify on or before the issue date (and provide reasonable supporting documentation for such Certification, such as a copy of the Pricing wire or equivalent communication) for each Maturity of the Bonds (i) the first price at which at least 10% of each Maturity of the Bonds was sold to the Public, or (ii) that they will neither offer nor sell any of the Bonds of each Maturity to any person at a price that is higher than the Initial Offering Price for such maturity during the Holding Period for such Maturity.

Bids will not be subject to cancellation or withdrawal by the bidder in the event that three bids are not received and the Issuer determines to apply the hold-the-offering-price rule.

For purposes of the above the following terms are defined as follows:

- (a) Holding Period means, with respect to a Maturity, the period starting on the Sale Date and ending on the earlier of (i) the close of the fifth business day after the Sale Date, or (ii) the date on which the successful purchaser has sold at least 10% of such Maturity to the Public at prices that are no higher than the Initial Offering Price for such Maturity.
- (b) *Maturity* means Bonds with the same credit and payment terms. Bonds with different maturity dates, or Bonds with the same maturity date but different stated interest rates, are treated as separate maturities.
- (c) *Public* means any person (including an individual, trust, estate, partnership, association, company, or corporation) other than an Underwriter or a related party to an Underwriter. The term "related party" for purposes of this certificate generally means any two or more persons who have greater than 50% common ownership, directly or indirectly.
- (d) Sale Date means the first day on which there is a binding contract in writing for the sale of a Maturity of the Bonds. The Sale Date of the Bonds is April 11, 2024.
- (e) *Underwriter* means (i) any person that agrees pursuant to a written contract with the Issuer (or with the lead underwriter to form an underwriting syndicate) to participate in the initial sale of the Bonds to the Public, and (ii) any person that agrees pursuant to a written contract directly or indirectly with a person described in clause (i) of this paragraph to participate in the initial sale of the Bonds to the Public (including a member of a selling group or a party to a retail distribution agreement participating in the initial sale of the Bonds to the Public).

Electronic bids for the Bonds must be submitted through PARITY® and no other provider of electronic bidding services will be accepted. Subscription to the PARITY® Competitive Bidding System is required in order to submit an electronic bid. The Corporation will neither confirm any subscription nor be responsible for the failure of any prospective bidders to subscribe. For the purposes of the bidding process, the time as maintained by PARITY® shall constitute the official time with respect to all bids whether in electronic or written form. To the extent any instructions or directions set forth in PARITY® conflict with the terms of the Official Terms and Conditions of Sale of Bonds, this Official Terms and Conditions of Sale of Bonds shall prevail. Electronic bids made through the facilities of PARITY® shall be deemed an offer to purchase in response to the Notice of Bond Sale and shall be binding upon the bidders as if made by signed, sealed written bids delivered to the Corporation. The Corporation shall not be responsible for any malfunction or mistake made by or as a result of the use of the electronic bidding facilities provided and maintained by

PARITY®. The use of PARITY® facilities are at the sole risk of the prospective bidders. For further information regarding PARITY®, potential bidders may contact PARITY®, telephone (212) 404-8102. Notwithstanding the foregoing, non-electronic bids may be submitted via facsimile or by hand delivery utilizing the Official Bid Form.

The successful bidder may elect to notify the Municipal Advisor within twenty-four (24) hours of the award of the Bonds that certain serial maturities as awarded may be combined with immediately succeeding serial maturities as one or more Term Bonds; provided, however, (a) bids must be submitted to permit only a single interest rate for each Term Bond specified, and (b) Term Bonds will be subject to mandatory redemption on May 1 in accordance with the maturity schedule setting the actual size of the issue.

The DTC Book-Entry-Only-System will be utilized on delivery of this issue.

It is understood that the Corporation will furnish the final approving Legal Opinion of Steptoe & Johnson PLLC Bond Counsel, Louisville, Kentucky.

No certified or bank cashier's check will be required to accompany a bid, but the successful bidder shall be required to wire transfer an amount equal to 2% of the principal amount of Bonds awarded by the close of business on the date following the award. Said good faith amount will be applied (without interest) to the purchase price on delivery. Wire transfer procedures should be arranged through U.S. Bank Trust Company, National Association, Louisville, Kentucky, Attn: Mr. Charles Lush, Trust Officer (502.797.6421).

Bids must be submitted only on this form and must be fully executed.

If we are the successful bidder, we agree to accept and make payment for the Bonds in Federal Funds on or about May 2, 2024 and upon acceptance by the Issuer's Municipal Advisor this Official Bid Form shall become the Bond Purchase Agreement.

Purchase Agreemen	ու.					
			Respectfully	submitted,		
			I	Bidder		
			ByAuth	orized Officer		
				Address		
Total interest c	ost from May 2, 2	024 to final mat	urity	\$_		_
Plus discount of	or less any premiur	n		\$_		_
Net interest cos	st (Total interest co	ost plus discount	t)	\$		
Average intere	st rate or cost	•				%
is not a part of this	Bid.			rate or cost is subment for the Casey Co		•
Year	<u>Amount</u>	Rate	<u>Year</u>	<u>Amount</u>	Rate	
2025 2026 2027 2028 2029 2030 2031 2032 2033 2034	,000 ,000 ,000 ,000 ,000 ,000 ,000 ,00		2035 2036 2037 2038 2039 2040 2041 2042 2043 2044	,000 ,000 ,000 ,000 	9/0 9/0 9/0 9/0 9/0 9/0 9/0 9/0 9/0 9/0	
Dated: April 11, 20	24					
			RSA Advisor As Agent for School Distri	rs, LLC, the Casey County ct Finance Corpora	tion	